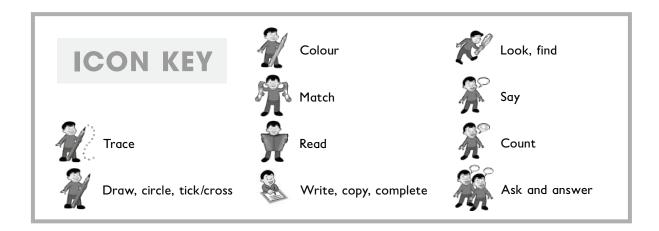


Garnet



English for Libya Primary 2 Activity Book
State of Libya
Ministry of Education
Curricula and Educational Research Centre

Published by

Garnet Publishing Ltd. 8 Southern Court, South Street, Reading RG1 4QS, UK

First edition, copyright © 2019 Garnet Publishing Ltd.

The right of the authors to be identified as authors of this work has been asserted by them in accordance with the Copyright, Designs and Patents Act 1988.

All rights reserved. No part of this publication may be reproduced, stored in a retrieval system, or transmitted in any form or by any means, electronic, mechanical, photocopying, recording, or otherwise, without the prior written permission of the C.E.R.C (Libya). Any person who does any unauthorized act in relation to this publication may be liable to criminal prosecution and civil claims for damages.

إشراف: لجنة من مركز المناهج التعليميّة والبحوث التربويّة

CONTENTS

Unit 1 The Alphabet	. 4
Unit 2 About Me	12
Unit 3 Healthy Food	22
Unit 4 My Home	30
Unit 5 My Clothes	40
Unit 6 Family Trees	48
Unit 7 Hobbies And Talents	56
Unit 8 Feelings	66
Picture/Word Cards	75

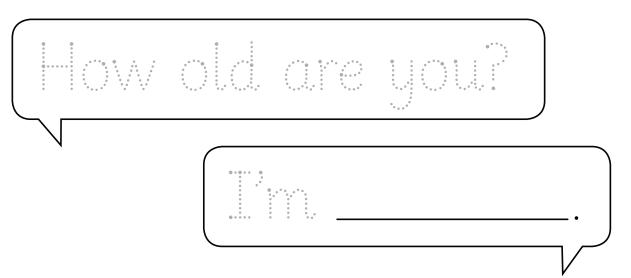
The Alphabet

Lesson 1



Trace and complete.









Colour.

orange and yellow pink and blue



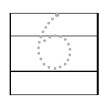





Count and trace.















Trace.




Bb Cc Dd Ee Ff Gg Hh Ii Jj Kk LI Mm Nn Oo Pp Qq Rr Ss Tt Uu V_{V} Ww Xx Уу $\mathsf{Z}\mathsf{z}$












Trace.





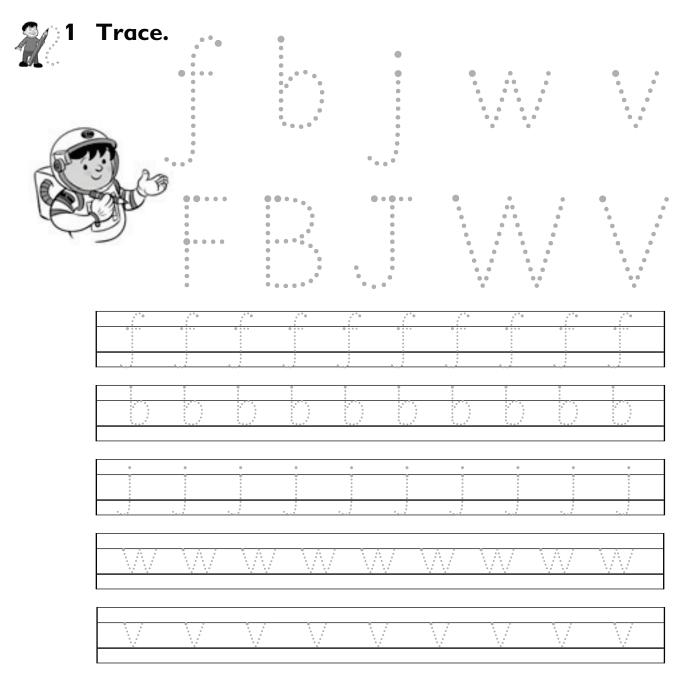









Aa













Bb Cc Dd Ee Ff Gg Hh Ii Jj Kk Mm Nn Oo Pp Qq Rr Ss Tt Uu Vv

Xx

Уу

Zz



Trace.





 , , , , , , , , , , , , , , , , , , ,	X	· · · · · · · · · · · · · · · · · · ·		, , ,	, , ,		X
		***************************************	**************************************	0 0 0 0 0 0 0 0 0 0 0 0 0 0 0 0 0 0 0	**************************************	**************************************	
 *****	*****	*****	*****				



Find these words.






















Zz

Unit 2

About Me

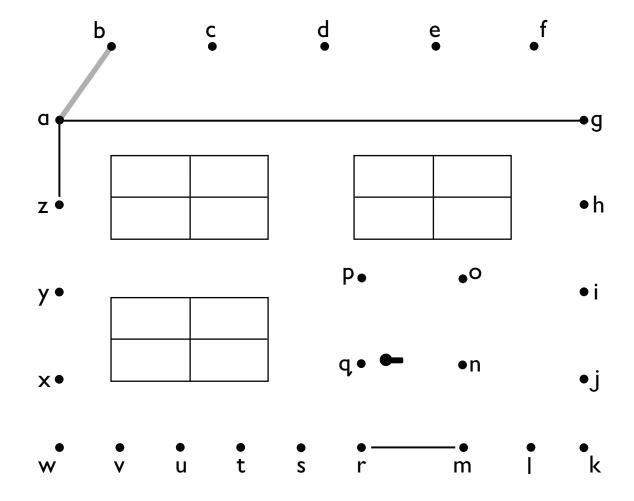
Lesson 1

Trace.





2 Draw.



Trace and copy.





		•			:	


,	•	0








4 Count.









Aa Bb

Cc Dd

Ee Ff

Gg

Hh Ii Ti

Jj Kk Ll

Mm

Nn Oo

> Pp Qq

Rr Ss

Tt Uu

Vv Ww

Xx

у_у Zz

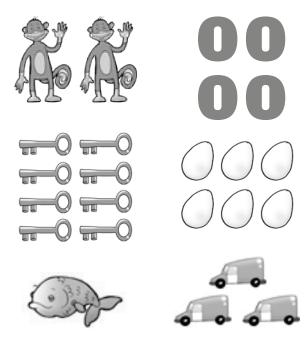
Unit 2 About Me

Lesson 2



Count and circle.






keys	6	8	10
eggs	4	6	7
monkeys	2	4	6
vans	1	3	5
fish	1	2	3
zeros	1	3	4



2 Trace and match.





Bb

Cc

Dd

Ee

Ff

Gg

Hh

Ii

Jj

Kk

LI

Mm

Nn

Oo

Pp

Qq

Rr

Ss

Tt

Uu

Vv

Ww



Read and circle.



|--|

ball bin

bus



elephant

egg

ear

3



fish

four

flower



ice-cream

ink

insect

5



monkey

mouth

moon

6



sister

son

six



under

umbrella

up



you

yellow

Xx Уу

Zz

15



Read and circle.







hand cat

head





mouth eyes

egg

3



net

nose



lemon

moon

legs



hands

hair

legs



ears

elbow

Bb

Cc

Dd

Ee

Ff

Gg

Hh

Ii

Jj

Kk

LI

Mm

Nn

Oo

Pp

Qq

Rr

Ss

Tt


Uu

٧v

Ww



Match.



stand up
sit down
hands up
hands down
turn around





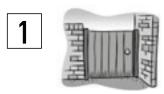


Clap your hands. Stamp your feet.



Match and write.





gate

2



_ose

3



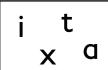
_ion



4



_axi





2 Count and write.



7			
е	j	r	W

Bb

Cc

Dd

Ee

Ff

Gg

Hh

Ii

Ji

Kk

LI

Mm

Nn

Oo

Pp

Qq

Rr

Ss

Tt

Uu

Vv

Ww

Xx



Say and circle.







d





t



S

Z

X



Count and write.































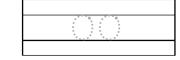


Уу Zz



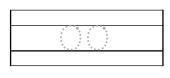
Trace, match and write.

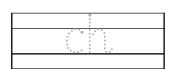


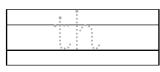




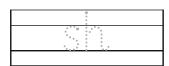












3 ree



__eese





b___k



___еер



m___r

Bb

Cc

Dd

Ee

Ff

Gg

Hh

Ii

Jj

Kk

LI

Mm

Nn

Oo

Pp

Qq

Rr

Ss

Tt

Uu

۷v

Ww

Xx

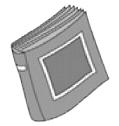
Уу

Zz



I Look and circle.





bag book



glue goat



pencils pens



cheese chair



rocket ruler



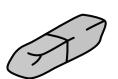
bird bag



pencils pens



dog desk



rabbit rubber



bin book



cat clock



board bus



pencil case pizza

Unit 3


Healthy Food


Lesson 1



Match the words.









bananas watermelon

grapes strawberries

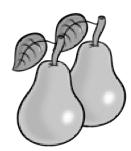
apples pears

mangoes dates





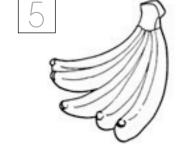


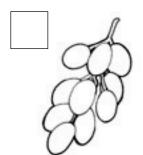


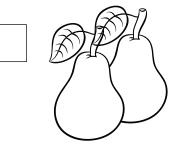


Colour, count and write the numbers.




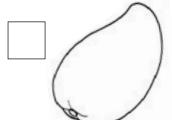














Bb

Cc

Dd

Ee

Ff

Gg

Hh

Ii

Jj

Kk

LI

Mm

Nn

Oo

Pp

Qq

Rr

Ss

Tt

Uu

Vv

Ww


Xx

Уу



1 Tick (\checkmark) and say.







2 Write and copy.

bananas grapes



I like b_n_n_s.

Ι



I don't like gr_p_s.

 I_{-}

Zz 23



Write the letters.



p⊥zza

2



b_rger

3



_ake

4



5



wat_r mang_

6



p_ar



2 Write the word.

1 I <u>like</u> burgers.

2 He _____ sandwiches.

3 She _____ juice.

4 We _____ milkshakes.

5 Dad _____ water.

6 Mum ____ cake.

like

likes

Bb

Cc

Dd

Ee

Ff

Gg

Hh

Ii

Ji

Kk

LI

Mm

Nn

Oo

Pp

Qq

Rr

Ss

Tt

Uu

Vv

Ww

Xx

Уу

Zz



Write and say.



an

an orange

watermelon

___ apple

pear

ice-cream

banana

__ mango

ant

strawberry

lemon



Answer.

What is it?



It's



Look, read and circle.







bread (burger) sandwich



2



milk juice water

3



dates grapes strawberries

4



apple banana mango

25


Unit 3 Healthy Food

Lesson 5




Find these words.

e e p i z z a l
p b w a t e r x
j r b u r g e r
a j m i l k p j
e u d r r p q k
s a n d w i c h





2 Ask and answer.



Bb

Cc

Dd

Ee

Ff

Gg

Hh

Ii

Jj

Kk

LI

Mm

Nn

Oo

Pp

Qq

Rr

Ss

Tt

Uu

Vv

Ww

Xx

Уу



Match and write. What do Muna and Al-Hadi want?



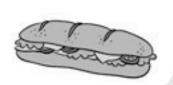
 \langle I'm hungry.



I'm thirsty.













2 Complete.

juice Thank you you please



I'm thirsty.




Do you want some <u>| | U | C | </u>



Yes, _____



Here _____ are.




27

Unit 3 Healthy Food

Lesson 7



Trace.



S.

2 Copy and complete.

or $f_{\underline{\underline{\hspace{0.05cm}}}} k$ ie $t_{\underline{\hspace{0.05cm}}}$ ri__ se





Look and write.










apple

chicken

bread



banana






fs



ces



orange



s e k



e្យg

Aa Bb Cc Dd Ee Ff Gg Hh Ii Jj Kk LI Mm Nn Oo Pp Qq Rr Ss Tt Uu ٧v Ww XxУу

Zz

My Home

Lesson 1

Read and find. Tick (\checkmark) or cross (X).





desk 🗸	hat X	rocket	ball	girl
chair	orange	books	ruler	



2 Look at the picture. Tick (\checkmark) or cross (X).



There is a desk in the room.

There is a ball on the desk.

There is a cat under the bed.


There is a kite under the desk.



1 Read and write.



in on under





2 Complete the sentences.

- 1 The rabbit is _____ the hat.
- The rabbit is _____ the hat.
- The rabbit is _____ the hat.

Aa Bb Cc Dd Ee Ff Gg Hh Ii Jj Kk LI Mm Nn Oo Pp Qq Rr Ss Tt Uu Vv Ww Xx Уу Zz



1 Complete the sentences.



sitting room bedroom bathroom kitchen

- Mum is in the _____.
- Dad is in the _____.
- Al-Hadi is in the _____.
- The cat is in the _____.



2 Complete the words.

Is dad in the b_throom? Yes, he is.


Is mum in the d_n_ng room? Yes, she is.

Is Kareem in the b_droom? No, he isn't.

Is Muna in the k_tch_n? No, she isn't.




3 Match.



Zz



I Complete.



The lamp is ____ the table.

Al-Hadi is _____ the bathroom.

The chair is _____ the table.

The table is _____ the bed and the wardrobe.



2 Find these words.






bed

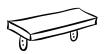


door





wardrobe



shelf



window



Look, read and write.





in on under between next to


- 1 The kite is _____ the bin.
- 2 The ball is _____ the bed.
- 3 The car is _____ the books and the lamp.
- 4 The cat is _____ the chair.
- 5 The books are _____ the car.

Aa Bb Cc Dd Ee Ff Gg Hh Ii Jj Kk LI Mm Nn Oo Pp Qq Rr Ss Tt Uu Vv Ww Xx Уу

Zz



2 Look and write 'Yes' or 'No'.



- 1 The bag is under the table. _____
- 2 The ruler is in the bag. _____
- 3 The yo-yo is on the table.
- 4 The flower is between the yo-yo and the watch.

Bb

Cc

Dd

Ee

Ff

Gg

Hh

Ii

Jj

Kk

LI

Mm

Nn

Oo

Pp

Qq

Rr

Ss

Tt

Uu

Vv

Ww

Xx

Уу

Zz



Look, read and tick (\checkmark) the things you can see.





T					
	can	see			
	Cull	366	•	•	•

a house 🗸 2 girls 🗌 a dog	
---------------------------	--

a cat a door	2 cars
--------------	--------

4 birds	6 goats	3 windows	
_			

a van a man	a rabbit
-------------	----------



2 Complete the words with a, e, i, o, or u.

pnk	rd	ble
ornge	yellw	



Read, draw and colour.





This is my house.

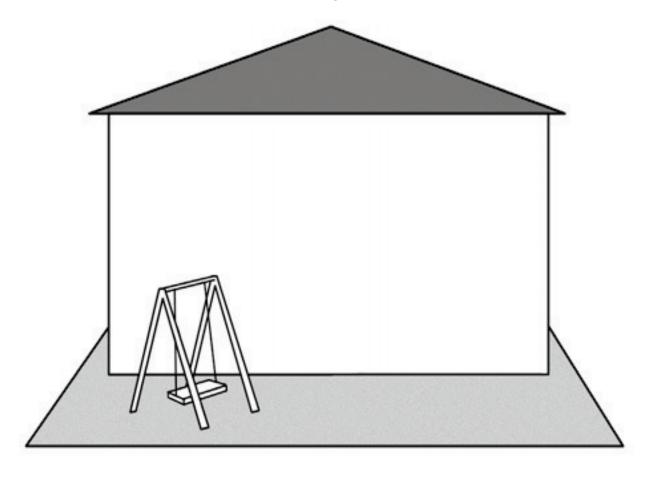
The door is blue.

My house has 4 windows.

The wall is pink.

I have 6 flowers in my garden.

I have a swing.

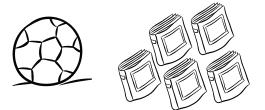




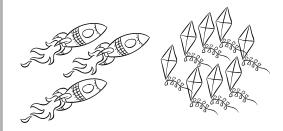
Look and draw.




Al-Hadi













2 Right (\checkmark) or wrong (X)?



I have 1 football.

I have 5 rockets.

I have 7 books.

I have 8 kites.



Aa Bb Cc

Dd Cc

Ee Ff Gg

Hh Ii Jj Kk

LI Mm

Nn Oo

Pp Qq

> Rr Ss

Tt Uu

٧v

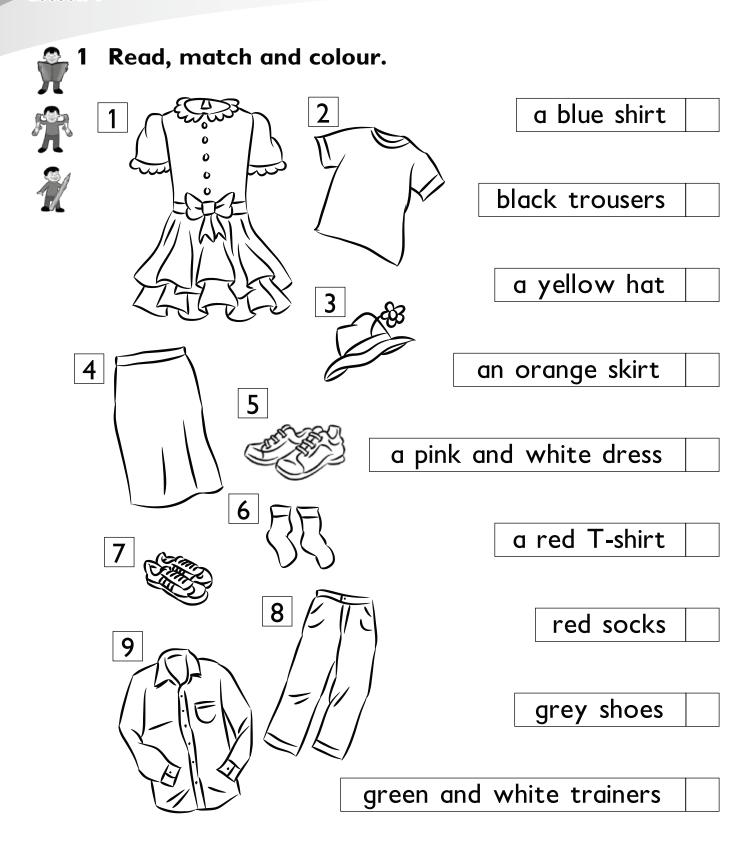
Ww

Xx

yy Zz

My Clothes

Lesson 1





1 Read and match.



T-shirt socks dress skirt tro	users shirt
-------------------------------	-------------



2 Read and tick (\checkmark) or cross (X).

AI-Hadi	is wearing a shirt.	V
Muna is	wearing a skirt.	
Kareem	is wearing a hat.	



3 Draw and write.

What are you wearing?


and _			

I'm wearing



1 Read and tick (\checkmark) .







2 Read and write.



-big small long short



The ball is big.



The trainers are _____.



Adam is _____



_____. The dress is _____.

Bb



Complete.

1 His trousers are short

2 His hat is

3 His T-shirt is

4 His shoes are





2 Count and write.



There are 12 books.



There are ____ socks.



There are ____ hats.

Уу

Zz



I Read and match.



It is big.	It is small.
/ It has 4 legs.	It has long ears.
It is short.	1 2
It has two feet.	to the man
	3



2 Read, draw and colour.





Bb

Cc

Dd

Ee

Ff

Gg

Hh

Ii

Jj

Kk

LI

Mm

Nn

Oo

Pp

Qq

Rr

Ss

Tt

Uu

Vv

Ww

Xx

Уу

Zz



1 Look at the pictures. Tick (\checkmark) or cross (X).



1



2



3



4



Muna has a flower.



2 Adam has a watch.



3 Kareem has a ball.

4 Al-Hadi has a cat.

1		
ı		
ı		
1		



2 Match the letters. Colour.



Ι









g



В





Н



D







F



G

 $\left(\mathsf{i}\right)$

J



L


C

I



Complete.











- 1 A spider has 8 legs.
- 2 An ant has ___ legs.
- 3 A horse has ___ legs.
- 4 A bird has ___ legs.
- **5** A fish has ___ legs.



2 Read, draw and colour.



Hello Nadia

I have a new watch. It's red and blue.

Al-Hadi has a new ball. It's big and orange.

Muna



Muna's watch	Al-Hadi's ball	

Bb

Cc

Dd

Ee

Ff

Gg

Hh

Ii

Jj

Kk

LI

Mm

Nn

Oo

Pp

Qq

Rr

Ss

Tt

Uu

 V_{V}

Ww

Xx

Уу

Zz



1 Read.



My name is Kareem.

I am 6.

I have 1 sister.

Her name is Muna.

She is 7.

I have 1 brother.

His name is Al-Hadi.







2 Write about you.

Mu name is
Lam
Lhave

Unit 6

Family Trees

Lesson 1

Ŷ

Read and write the numbers.



He is my grandpa. | 5 | He is my dad.

	She	e is my mum. She is m	ny grandma.
	She	e is my sister. He is m	ry uncle.
2		ok and tick (\checkmark) or cross (x).	
	1	I can see 3 flowers.	
	2	I can see a banana.	
	3	I can see some balloons.	
	4	I can see a door.	
	5	I can see 3 girls.	



Read and match.



He has black hair.



b

- He is tall.
- She is small.





He is old. 4











Count and write.




Zz



Read and tick (\checkmark) .







2 Circle the odd one out.















2



P



В

5









3



Q





6











1 Write the numbers.

Saturday

Tuesday

Friday

Monday

Sunday

1

Thursday

E.

2 Write the numbers.

Wednesday

1 _ 3 4 _ _ 7 _ _ 10

| 13 __ | 15 __ | 18 | 9 __



3 Count and write.



$$9 + 9 = 8$$

Xx

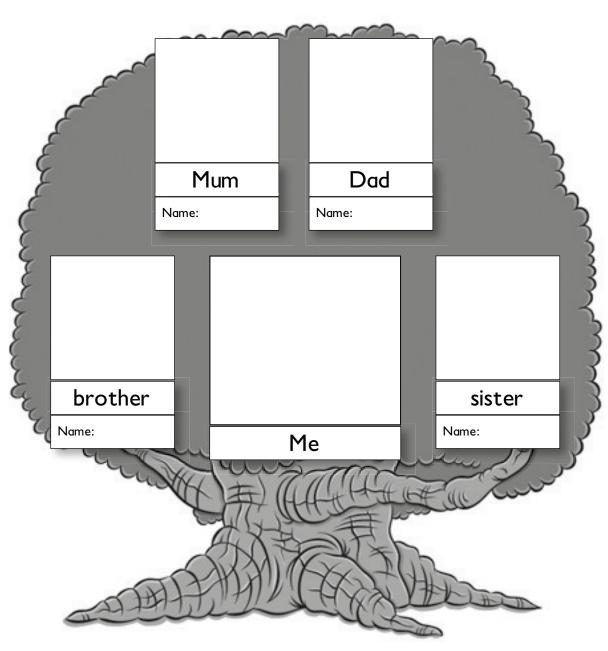
Уу

Zz



1 Draw and write.







2 Read and write.

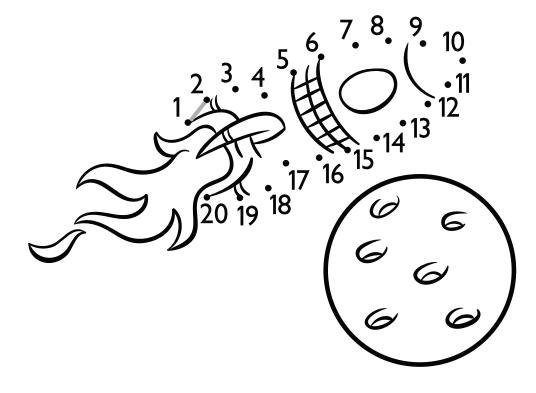


Hello. I'm _____. This is my family tree.



What is it? Draw and colour.







2 Write the letters and words.

1 brother

sister

 d_d

3 brown

bl_c_

wh_t_

2 short

___|

l__n_

4 next to

i___

__nd__r

Dd

Ee Ff

Gg

Hh Ii Jj

Kk LI

Mm

Nn Oo

> Pp Qq

Rr Ss

Tt Uu

٧v

Ww

Xx

у_у Zz




1 Look and write.



My party







2 Say and write.



1	2	3		6	8	

2	2	4			14	18	
		1 1	 	1. –	 1 ' ' 1	 -	

3	12				8		6		4		2	
---	----	--	--	--	---	--	---	--	---	--	---	--

4	20			17				13			
---	----	--	--	----	--	--	--	----	--	--	--

Aa

Bb

Cc

Dd

Ee

Ff

Gg

Hh

Ti

Ji

Kk

LI

Mm

Nn

Oo

Pp

Qq

Rr

Ss

Tt

Uu

Vv

Ww

Xx

Уу

Zz



Match.

We go-

We

We have

We visit


family. to the park.

a picnic.

clean the house.

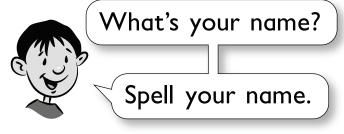


2 Now choose and draw.





3 What's your name?



Remember your name starts with a capital letter.

My name is



55

Unit 7

Hobbies And Talents

Lesson 1





2 Ask and answer. Then tick (\checkmark) or cross (X).



	swim	ride a bike	run fast	play football	read English
You					
Friend 1					
Friend 2					
Friend 3					

_
@
232
325Pa.
1,000

|--|

1	I can	
	T Call	

2 My friend ______.

3

Zz


Unit 7 Hobbies And Talents

Lesson 2



Read and tick (\checkmark) .







2 Complete the words with <u>a</u> or <u>u</u>.

j_mp dr_w d_nce pl_y r_n



Read and tick (\checkmark).





Can it climb? Yes

No 🗸



Cc Dd

Aa

Bb

Ee

Gg

Hh Ti

Ji Kk

Oo

Ss

Uu

Ww

Уу



Can it jump?

Yes

No

Ff



Can it run?

Can it fly?

Yes

Yes

No

No

LI

Mm

Nn

Pp

Qq

Rr

Tt

Vv

Xx

Zz

Circle the correct word.



- play / ride my bike.
- cook / draw in the kitchen.
- do / sleep in my bedroom.
- watch / do TV in the sitting room.

Unit 7 Hobbies And Talents

Lesson 4



Read and write K for Kareem or M for Muna.



She is Kareem's sister.

He is Al-Hadi's brother.

She is 7. ___

He is small.

She has brown hair.

He can jump.





2 Write the names correctly.

1	aumn	<u>Muna</u>	

2 eem<u>k</u>ar _____

3 dmaa _____

4 di<u>h</u>a _____

5 da<u>n</u>ai _____



Now write your name!

Bb

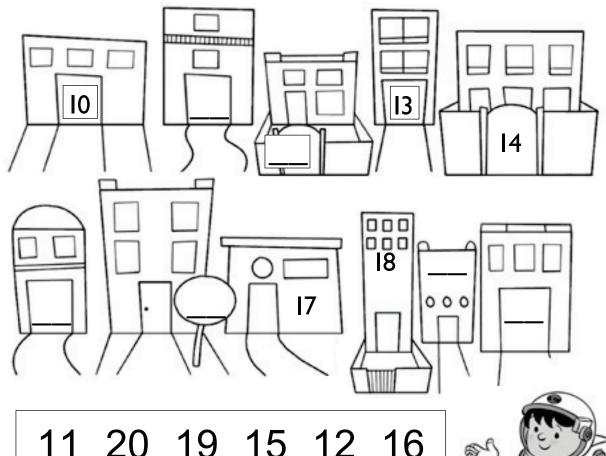
Cc

Dd

Ee



Write the numbers.



15 12 16 19





Ask and answer.



What's 10+2?





Read and tick (\checkmark) .





She has short hair. She has long hair.

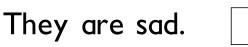




He is tall. He is old.



They are happy.





He is old.

He	is	small.	



How do you feel? Draw a face.



happy



sad

1 doing homework



2 singing



playing football



4 riding a bike





Draw your afternoon.

1	

Bb Cc Dd Ee Ff Gg Hh Ιi Jj Kk LI Mm Nn Oo Pp Qq Rr Ss Tt Uu ٧v Ww Xx Уу Zz



Read.

run fast

play basketball

draw

swim



2 Complete.

1 Adam can _____



2 Sally can't _____.



3 Kareem _____



4





3 Read and say.



 $I \ \text{can} \ \dots$

I can't ...

Aa

Bb

Cc

Dd

Ee

Ff

Gg

Hh

Ii

Jj

Kk

LI

Mm

Nn

Oo

Pp

Qq

Rr

Ss

Tt

Uu



Trace, then write the small letters.



Circle the odd one out.



J

J

J

۷v Ww

3

P

b

b

b

Xx Уу

Zz

Unit 8


Feelings


Lesson 1



Read and play.

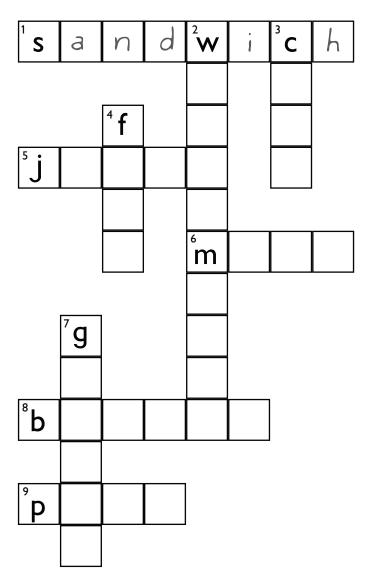








Do the puzzle.



juice
banana
sandwich
watermelon
milk
cake
fish
grapes
pear

Across:

- 1 I like cheese and tomato in my \dots
- 5 I like orange ...
- 6 It's white. We drink it.
- 8 It's long and yellow.
- 9 It's a fruit. It is yellow and green.

Down:


- 2 It's big, green and red.
- 3 There are 8 candles on my birthday ...
- 4 It can swim. I like to eat it.
- 7 They are small and green or red.

Aa Bb Cc Dd Ee Ff Gg Hh Ii Jj Kk LI Mm Nn Oo Pp Qq Rr Ss Tt Uu ۷v Ww Xx Уу Zz



Read and circle.







2 How do you feel? Draw and write.



Aa

Bb

Cc

Dd

Ee

Ff

Gg

Hh

Ii

Jj

Kk

LI

Mm

Nn

Oo

Pp

Qq

Rr

Ss

Tt

Uu

Vv

Ww

Xx

Уу

Zz



Read, find and say. Trace and write.











I can't find my football.



2



I can't find my keys.



heu're on the table.

3



I can't find my bag.



4



I can't find my shoes.







I can't find my pencil.





Match and colour.



big wheel

helter-skelter



swing

slide

roundabout


seesaw



Read and draw.



- 1 The shoes are under the table.
- 2 The ruler is in the bag.
- The book is on the shelf.
- The kite is between the bag and the table.
- The bin is next to the chair.



Aa Bb Cc Dd Ee Ff Gg Hh Ii Jj Kk LI Mm Nn Oo Pp Qq Rr Ss Tt Uu Vv Ww Xx Уу


Zz

Lesson 7



Write the words.

a dress a T-shirt trousers a hat shoes





2 Read and colour.



Muna is wearing a green hat. She's wearing a blue dress. Al-Hadi is wearing a yellow T-shirt and red trousers. They are wearing black shoes.

Aa

Bb

Cc

Dd

Ee

Ff

Gg

Hh

Ii

Jj

Kk

LI

Mm

Nn

Oo

Pp

Qq

Rr

Ss

Tt

Uu

٧v

Ww

Xx

Уу



I It's the end! How do you feel?









fine [



sad 🗌



2 Write an email to Adam.

Hello Adam,
My name is
I am
I like
I don't like
I like to
Goodbye!









Goodbye! Well done!



73

Picture/Word Cards



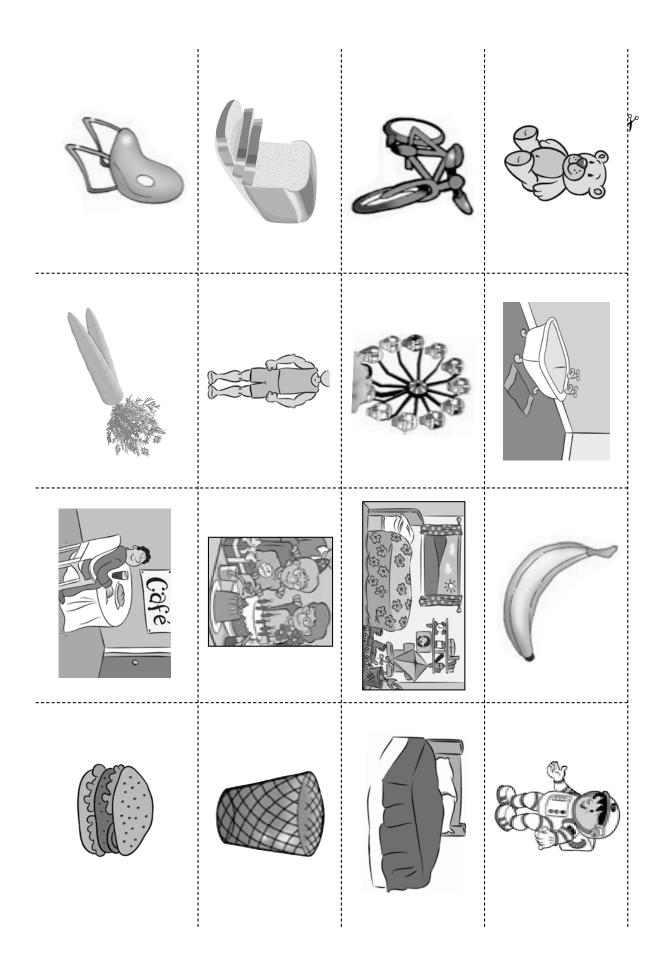


□	9	7
4	^	7
\sim	©	~
~	\	2
ot	•	


fifteen	ten	five
fourteen	nine	four
thirteen	eight	three
twelve	seven	two
eleven	×.	one

twenty	9
nineteen	
eighteen	
seventeen	
sixteen	


bear	bike	bread	chair
bathroom	big wheel	ybod	carrot
banana	bedroom	birthday	café
astronaut	peq	bin	burger




dolphin	eye	garden	head
dining room	edr	fun park	hat
dates	drum	fruit	hand
cucumber	dress	foot	grapes




	<u>leg</u>	mat	mouse	party
	laptop	market	monkey	park
	lamp	mango	milkshake	nose
S	kitchen	lunchbox	milk	mouth



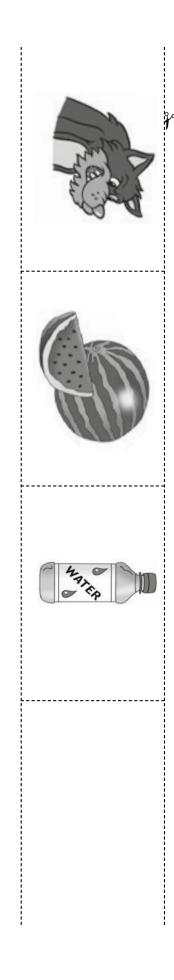
,			
pear	picnic	pizza	rabbit
rice	rocket	roundabout	sandwich
school	Seesdw	shelf	shirt
shoes	shopping	sitting room	skates



spider	tea	trousers	watch
socks	swing	tree	wardrobe
slide	strawberry	trainers	>
skirt	steak	toys	T-shirt



	wolf	
	watermelon	
	water	
4		



English for Libya Primary 2 has been specially developed for pupils in Primary Grade 2.

Components of *English for Libya* Primary 2

- Pupil's Book
- Activity Book
- Teacher's Book
- Audio
- Teacher Resources

The Pupil's Book presents new language and provides opportunities to practise English using a variety of reading and listening materials, including conversations, rhymes, stories and songs. It also contains a Picture dictionary of key vocabulary for each unit and word cards that pupils can cut out and use at home.

The Activity Book contains stimulating activities to consolidate learning and to practise reading and writing. Progressive handwriting exercises are designed to give pupils confidence and to prepare them for the beginning of independent writing.

The Teacher's Book contains an introduction with practical advice and procedures for using the course effectively. The underlying methodology is explained, and the teaching techniques used in the course are highlighted. Step-by-step procedures for individual lessons provide a solid framework for lesson preparation. Appendices at the end of the book provide essential reference for the teacher.

The Audio contains recordings of all the conversations, rhymes, stories and songs.

Teacher Resources accompanying the course comprise posters, picture cards and word cards. These can be used by the teacher to provide a more personalized set of materials for stimulating classroom interaction.

لمصادر تعليميَّة إضافيَّة يرجى زيارة الموقع For more resources, visit: www.englishforlibya.com

«عزيزي التلميذ محافظتك على الكتاب المدرسي قيمة حضارية»

