


State of Libya Ministry of Education Curricula and Educational Research Centre


21st CENTURY

Primary 3 Activity Book

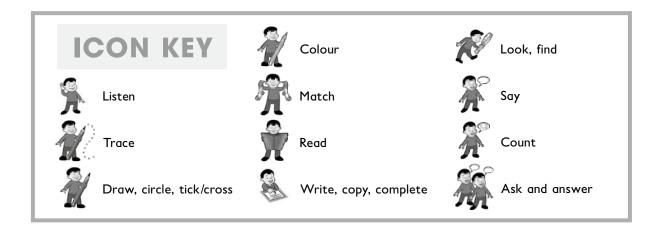


2020-2019 مغوظة لـ مركز المناهج التعليمية والبحوث التربوية ليبيا









English for Libya Primary 3 Activity Book
State of Libya
Ministry of Education
Curricula and Educational Research Centre

Published by

Garnet Publishing Ltd. 8 Southern Court, South Street, Reading RG1 4QS, UK

First edition, copyright © 2019 Garnet Publishing Ltd.

The right of the authors to be identified as authors of this work has been asserted by them in accordance with the Copyright, Designs and Patents Act 1988.

All rights reserved. No part of this publication may be reproduced, stored in a retrieval system, or transmitted in any form or by any means, electronic, mechanical, photocopying, recording, or otherwise, without the prior written permission of the C.E.R.C (Libya). Any person who does any unauthorized act in relation to this publication may be liable to criminal prosecution and civil claims for damages.

إشراف: لجنة من مركز المناهج التعليميّة والبحوث التربويّة

CONTENTS

Unit 1 At School	4
Unit 2 At the Park	8
Unit 3 At Home 5	2
Unit 4 Revision 6	8
Unit 5 Healthy Habits	2
Unit 6 Around Town 8	8
Unit 7 At the Shop	4
Unit 8 Revision	0
Spelling Tests	4
Picture/Word Cards	5
Game Circles	1

Unit 1

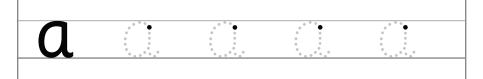
At School


Lesson 1



l Write.







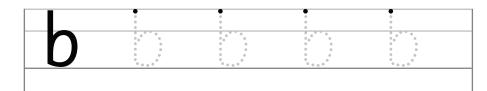
	•		
	•	0	
	•	•	

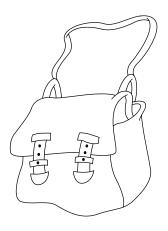
П	
-	
ŀ	
-	
-	
-	
ŀ	
-	
-	



2 Write.





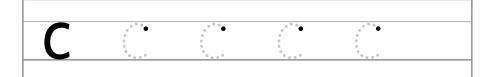



ı	•	
ı	•	•
ı		•
ı	•	•
I	0	0
I	• • • •	• • • •



3 Write.





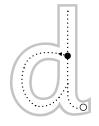


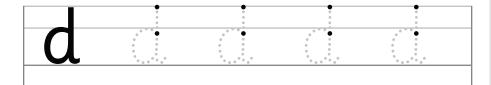


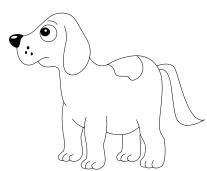


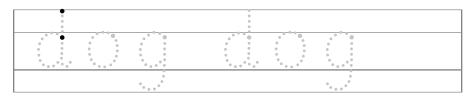


4 Write.











Aa Bb Cc Dd Ee Ff Gg Hh Ιi Jj Kk LI Mm Nn Oo Pp Qq Rr Ss Tt Uu V_{V} Ww XxУу



5 Look and circle.





















Sallu

Omor










Salli

Omar









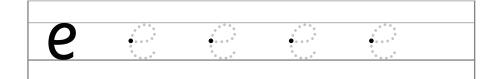
Sally

Amar

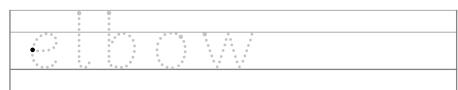


1 Write.





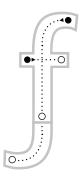


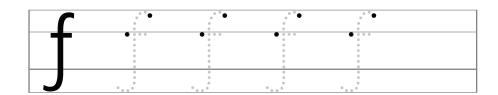







2 Write.





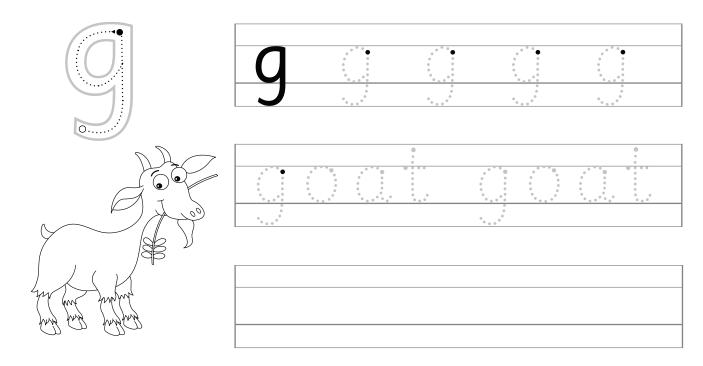




Bb Cc Dd Ee Ff Gg Hh Ιi Jj Kk LI Mm Nn Oo Pp Qq Rr Ss Tt Uu Vv Ww XxУу Zz




3 Write.



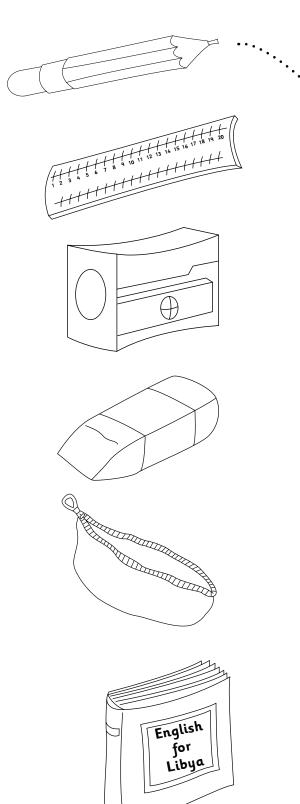


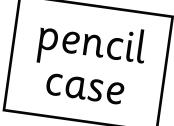
4 Write.





5 Match.







ruler

pencil sharpener

book

rubber


Aa Bb Cc Dd Ee Ff Gg Hh Ii Jj Kk LI Mm Nn Oo Pp Qq Rr Ss Tt Uu Vv Ww

Xx

Уу




1 Look and find.






2 Spell and write.



Bb Cc Dd Ee Ff Gg Hh Ιi Jj Kk LI Mm Nn Oo Pp Qq Rr Ss Tt Uu ٧v Ww Xx Уу



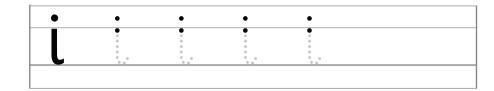
3 Spell and write.





1 Write.










B

2 Write.







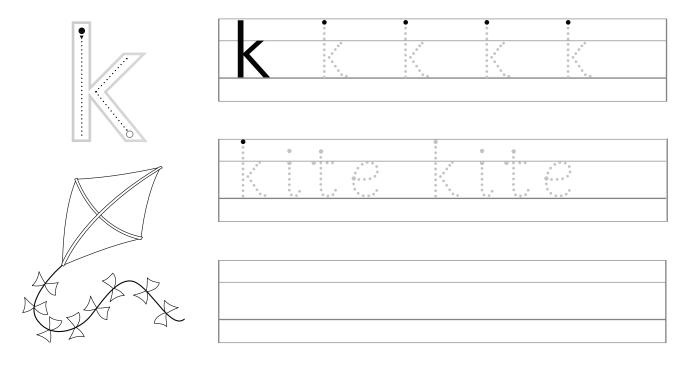




Bb Cc Dd Ee Ff Gg Hh Ιi Jj Kk LI Mm Nn Oo Pp Qq Rr Ss Tt Uu ٧v Ww XxУу Zz

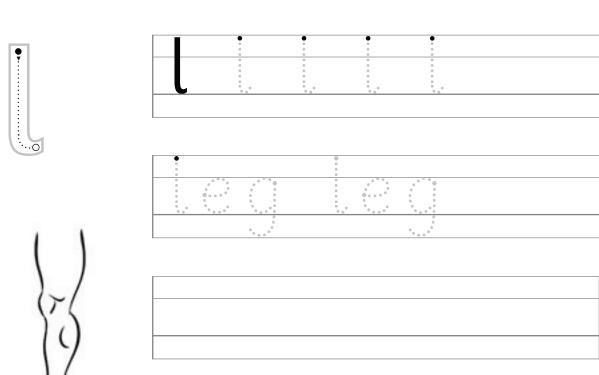


3 Write.



S.

4 Write.

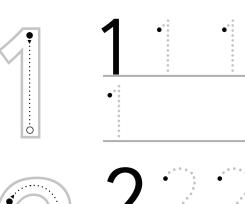





Write.



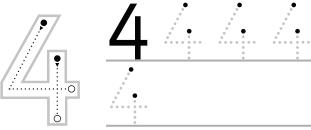
Count and write.









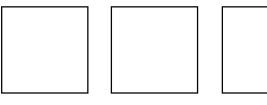


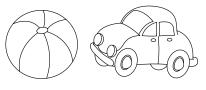













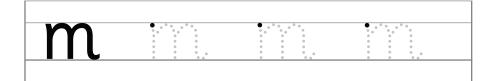






l Write.





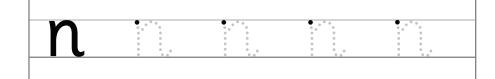


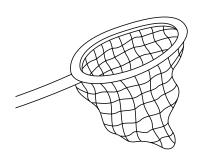




2 Write.







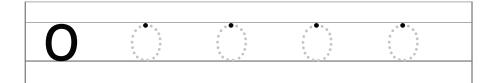
			•			•		
1								
		••••			••••	0		
	• • • • • • • • • • • • • • • • • • • •	• •		•	 	• • •		
								П

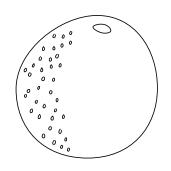
Aa



3 Write.





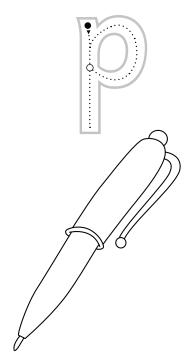


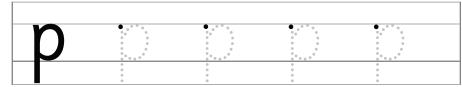




S

4 Write.









Bb Cc Dd Ee Ff Gg Hh Ιi Jj Kk LI Mm Nn Oo Pp Qq Rr Ss Tt Uu ٧v Ww XxУу



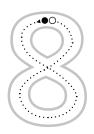
5 Write.






6






8







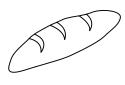

















Draw.












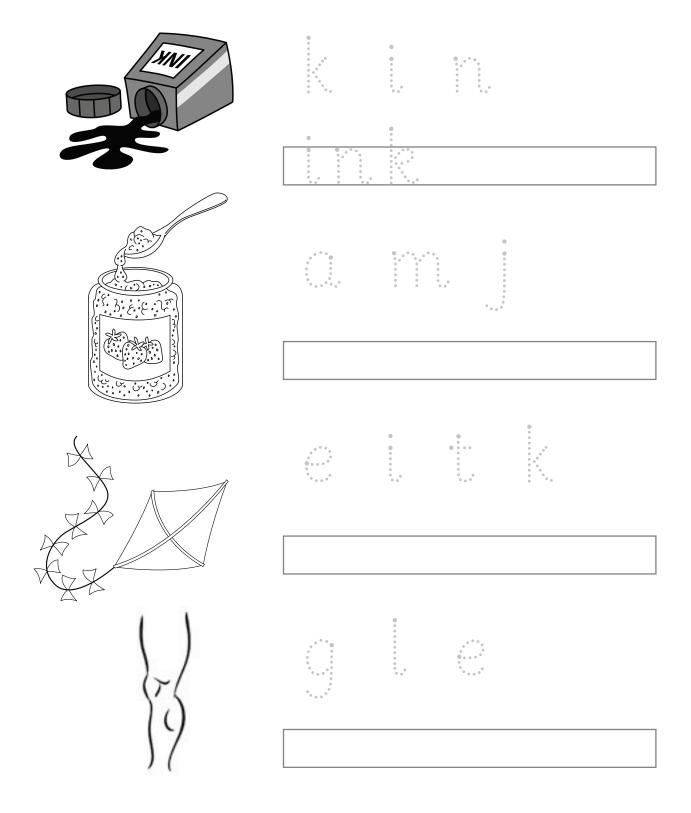




Aa Bb Cc Dd Ee Ff Gg Hh Ii Jj Kk LI Mm Nn Oo Pp Qq Rr Ss Tt Uu V_{V} Ww Xx Уу




2 Spell and write.





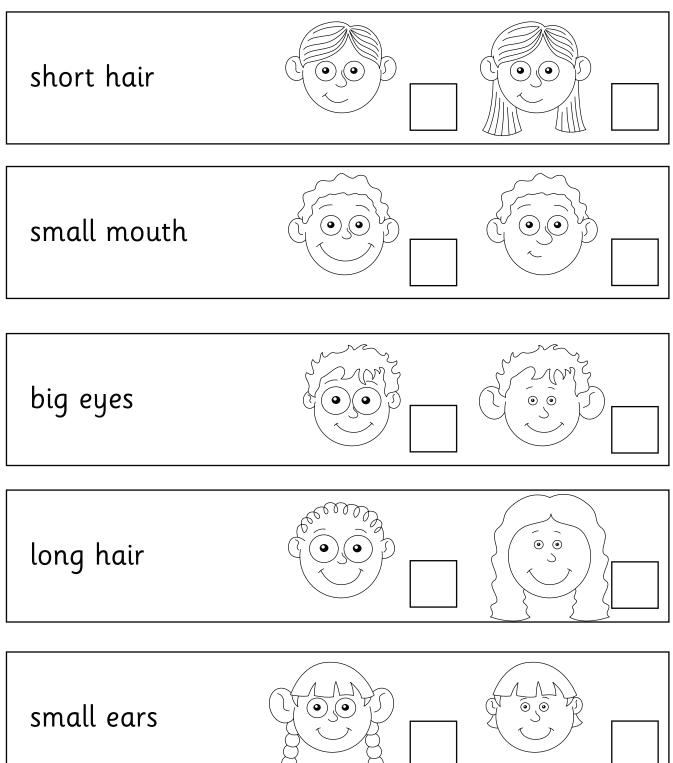
3 Spell and write.



Bb Cc Dd Ee Ff Gg Hh Ii Jj Kk LI Mm Nn Oo Pp Qq Rr Ss Tt Uu Vv Ww Xx Уу Zz



\mathfrak{L} 4 Read and tick (\checkmark).





1 Write.

acaca _____

ijjijj

deede

gadga

fttft

hklhk

Bb Cc Dd Ee Ff Gg Hh Ti Ji Kk \Box Mm Nn Oo Pp Qq Rr Ss Tt Uи Vv Ww

Aa


Xx

Уу

2 Play.



- 2 eye
- 3 nose
- 4 ear
- 5 mouth
- 6 miss a turn





2 Look, say, cover, write, check.

	Read	Write I	Write 2	Write 3
	is			
i ,	have has			
Un	has			
	what			

Bb

Cc

Dd

Ee

Ff

Gg

B

I Write the letter.

abcefhmn



__ye



__rayon



rm



ook



ead



oot



ose



arker



2 Write the word.

my pencil on

- I It's a yellow
- 2 Here's picture.
- 3 My picture is _____ the wall.

Hh Ti Ji Kk LI Mm Nn Oo Pp Qq Rr Ss Tt Uu Vv Ww Xx Уу




What's wrong?





3 Look, (\checkmark) or (X). Listen and check.































Aa Bb Cc Dd Ee Ff Gg Hh Ii Jj Kk LI Mm Nn Oo Pp Qq Rr Ss Tt Uu V_{V} Ww Xx Уу Zz

Unit 2

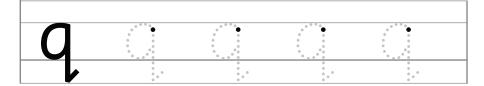
At the Park


Lesson 1



1 Write.





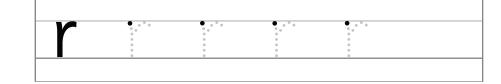






2 Write.





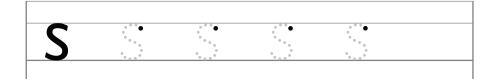



_	•	•	
	• • • •		



3 Write.

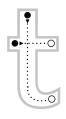


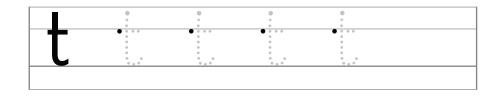















• • • •					
		0			
0 0	 4		0		
0.0	 *	7000			

Aa Bb Cc Dd Ee Ff Gg Hh Ii Jj Kk LI Mm Nn Oo Pp Qq Rr Ss Tt Uu ٧v Ww XxУу Zz

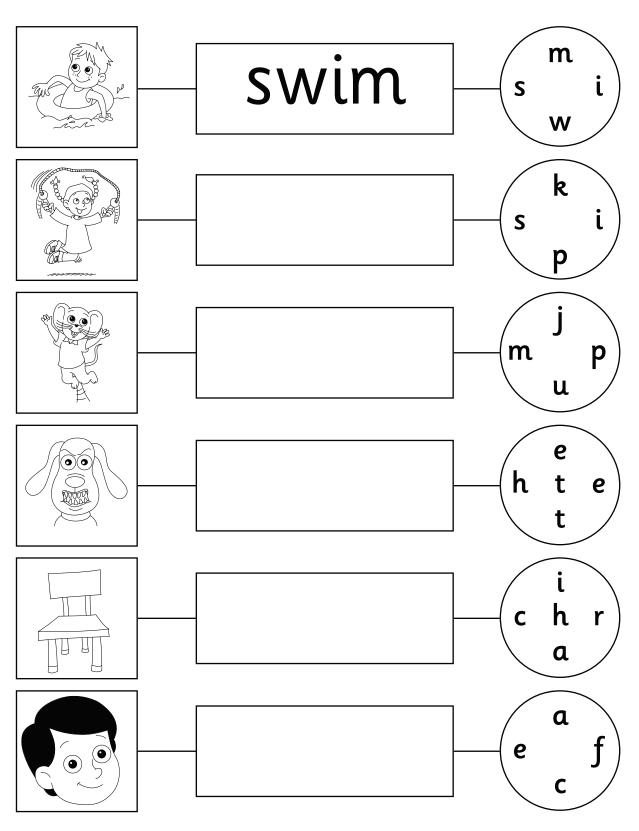


5 Write the numbers.





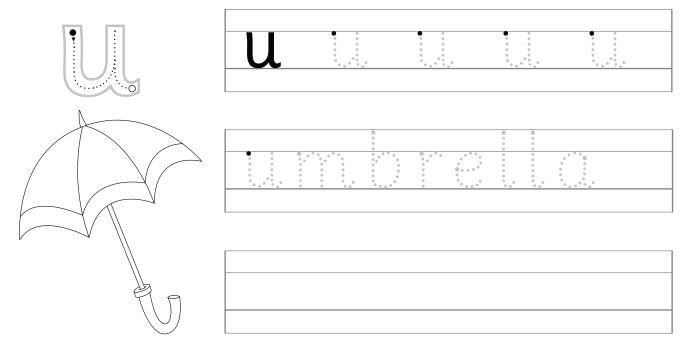
1 Write the words.



Aa Bb Cc Dd Ee Ff Gg Hh Ιi Jj Kk LI Mm Nn Oo Pp Qq Rr Ss Tt Uu ۷v Ww Xx Уу

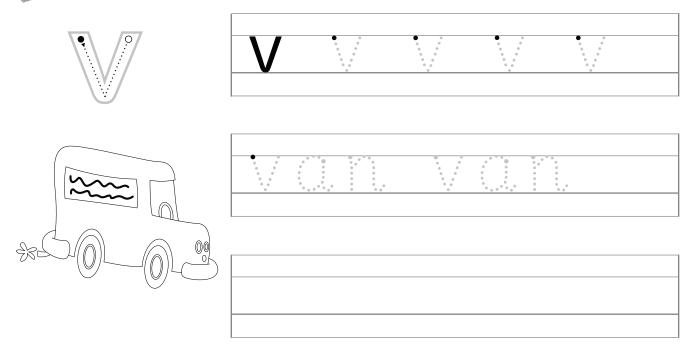


2 Write.



8

3 Write.



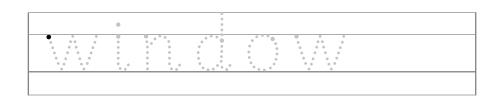


4 Write.





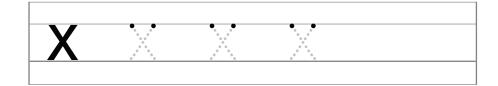




3

5 Write.







			• • • • •
	••		



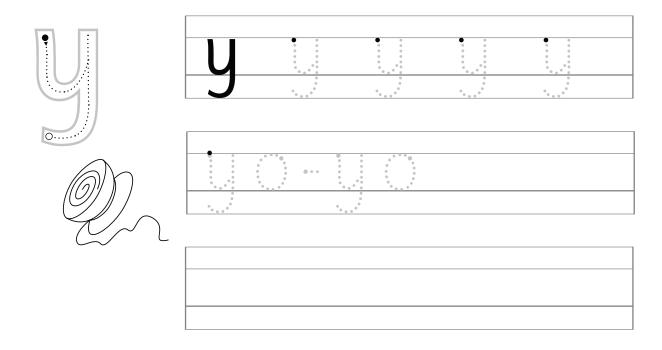
Bb Cc Dd Ee Ff Gg Hh Ii Jj Kk LI Mm Nn Oo Pp Qq Rr Ss Tt Uu Vv Ww

Xx

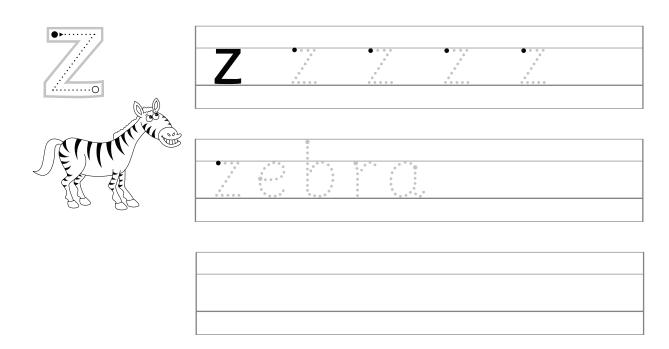
Уу



6 Write.



🧸 7 Write.





1 Spell and write.




Bb Cc Dd Ee Ff Gg Hh Ii Jj Kk LI Mm Nn Oo Pp Qq Rr Ss Tt Uu Vv Ww Xx Уу



2 Spell and write.

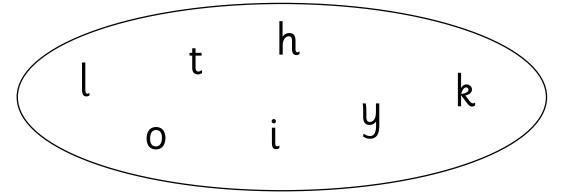


3 Spell and write.





4 Complete the colour words. Use the letters in the box.



1 p	n k
-----	-----

Aa Bb Cc Dd Ee Ff Gg Hh Ιi Jj Kk LI Mm Nn Oo Pp Qq Rr Ss Tt Uu Xx Уу Zz



2 Find the odd one out.

u

Bb Cc Dd Ee Ff Gg Hh Ii Jj Kk LI Mm Nn Oo Pp Qq Rr Ss Tt Uu V_{V} Ww Xx Уу



3 Write the letter.



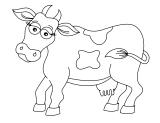
m use

a i o




he

n h m



CO

wvy



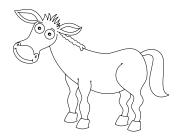
f__og

ilr



___ee

d b g



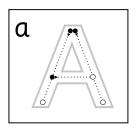
donke

yju

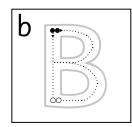
Aa



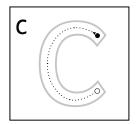
1 Write.



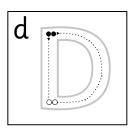




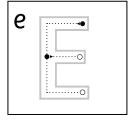




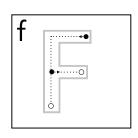















Bb Cc Dd Ee Ff Gg Hh Ιi Jj Kk LI Mm Nn Oo Pp Qq Rr Ss Tt Uu V_{V} Ww Xx Уу




2 Write the sentences with spaces.




Itisasnake.






Itisbigandbrown.



Itissmallandgreen.



Itissmallanditcanfly.



3 Match.

















- · milk
- dates
- corn
- soup
- cake
- carrots
- · bread
- fish

Aa Bb Cc Dd Ee Ff Gg Hh Ii Jj Kk LI Mm Nn Oo Pp Qq Rr Ss Tt Uu Vv

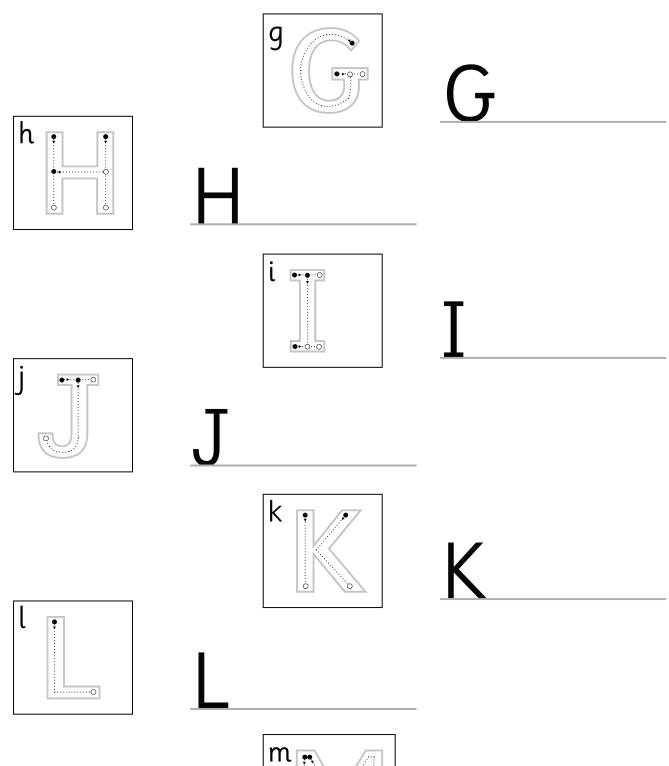
Ww

Xx

Уу

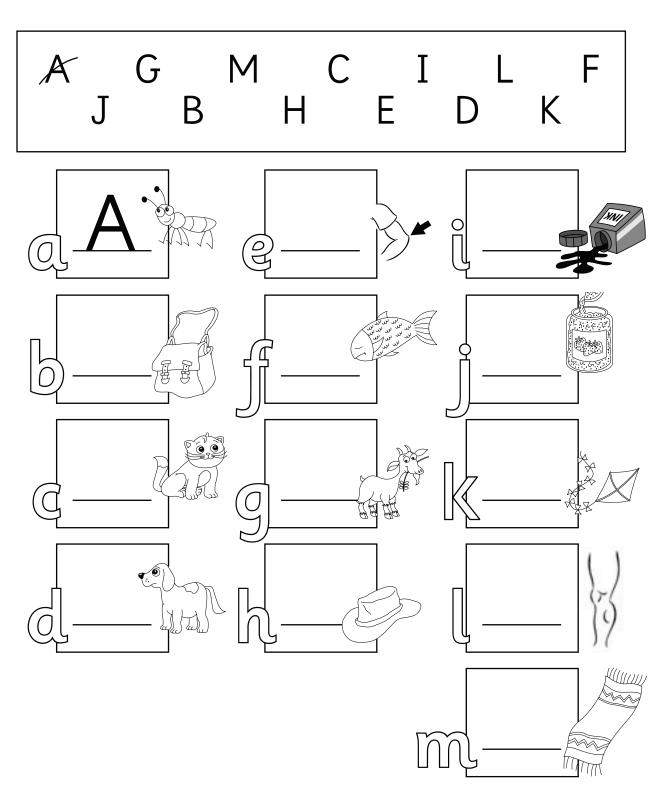


Write.





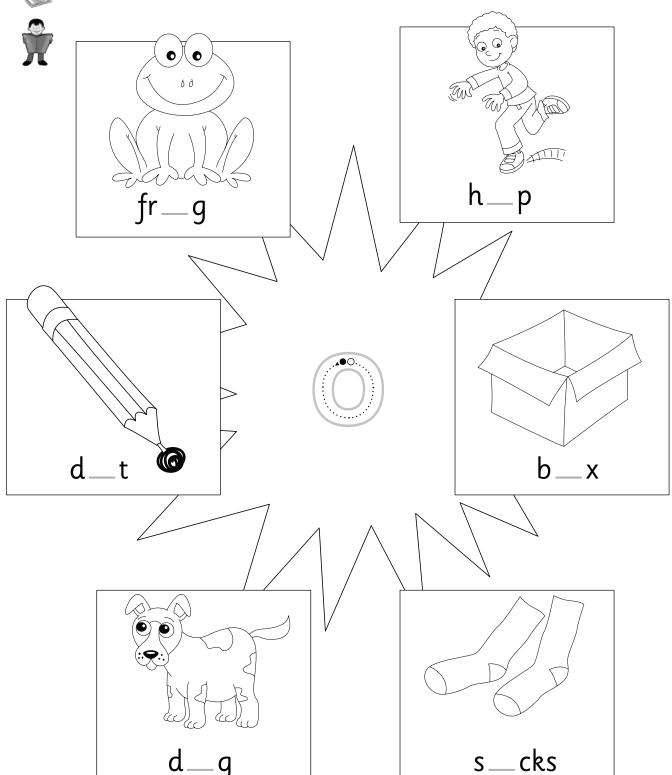
2 Write the capital letters.



Aa Bb Cc Dd Ee Ff Gg Hh Ii Jj Kk LI Mm Nn Oo Pp Qq Rr Ss Tt Uu V_{V} Ww Xx Уу Zz



3 Write and read.



4 Choose the correct word.



skirt / shirt



shoes / trainers



cap / dress



skirt / shoes



scarf / shoes



trousers / trainers



dress / shoes



shoes / scarf



pegs / shirts

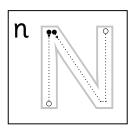
Ww

Xx

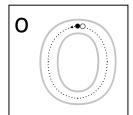
Уу

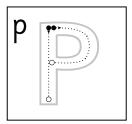


1 Write.

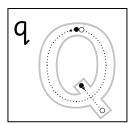


N

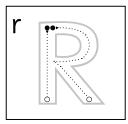




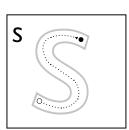
P



Q



R



S

Bb

Cc



2 Write sentences.






A hen can _____.



A donkey _____.



Α .





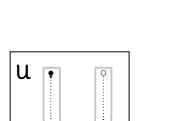
3 Look, say, cover, write, check.

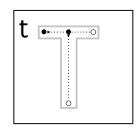


Read Write I Write 2 Write 3
he
she
the
does

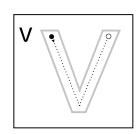


1 Write.






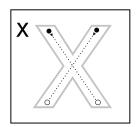




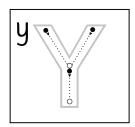




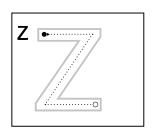












Z

Bb

Cc

Dd

Ee

Ff

Gg

Hh

Ii

Ji

Kk

LI

Mm

Nn

Oo

Pp

Qq

Rr

Ss

Tt

Uu

Vv

Ww



2 Write sentences.

swim.

can

can't

They

blike

don't 🖯

5chicken.


We

like

Xx Уу



Ask and write.



How many brothers have you got?

name	brothers	sisters

-	37
1	1
J	l

2 Read and match.





two

2 three

3 five

4

one

4

5


four

5

S.

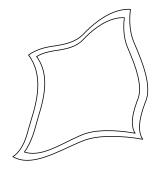
4 Read and match.



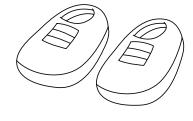




Complete the words.





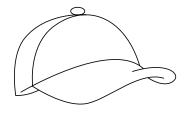


s c ___ f

trous ___ s

__ o e s







s ___ r t

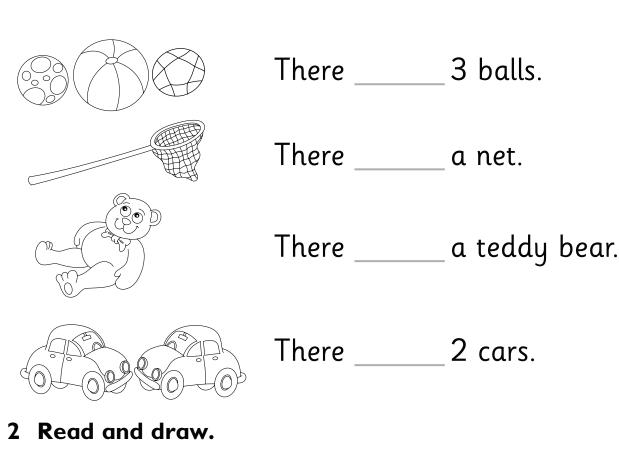
C ____

s h i ___ __

Aa Bb Cc Dd Ee Ff Gg Hh Ii Jj Kk LI Mm Nn Oo Pp Qq Rr Ss Tt Uu V_{V} Ww Xx Уу

2	
9-9	١.
23	۵

1 Write are or is.







There is a lamp.

There	are	5	books.
TITCIC	arc		DOOKS.

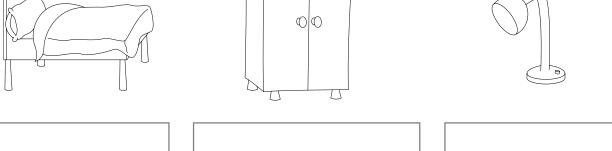
There is a pillow.





3 Write the words.

lamp bed shelf wardrobe

table floor computer desk chair

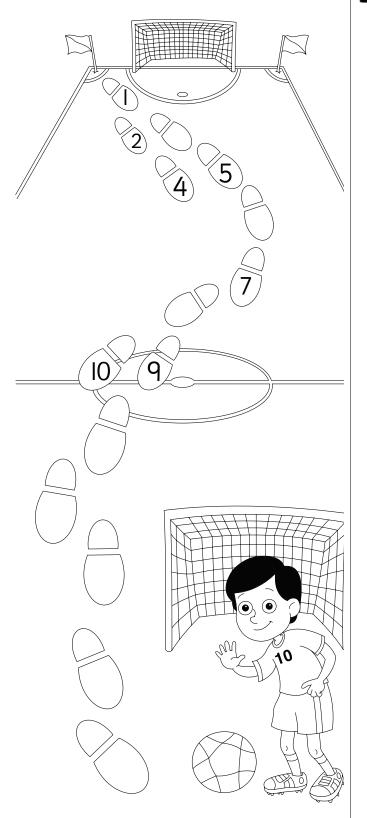







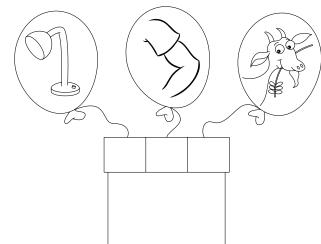



1 Write the numbers.



2 Write and draw the word.







Bb

Cc

Dd

Ee

Ff

Gg

Hh

Ii

Jj

Kk

LI

Mm

Nn

Oo

Pp

Qq

Rr

Ss

Tt

Uu


Vv

Ww

Xx



3 Read, match and write.





4 Read and match.



Write.



_	
/	•
^	nıne
()	$\Gamma \Gamma $
\mathbf{O}	1 (() ()

1

eight

2

8

seven

3

9

ten

4


10

six

5



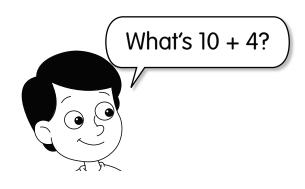
Colour the numbers 1–15.






2 Ask and answer.

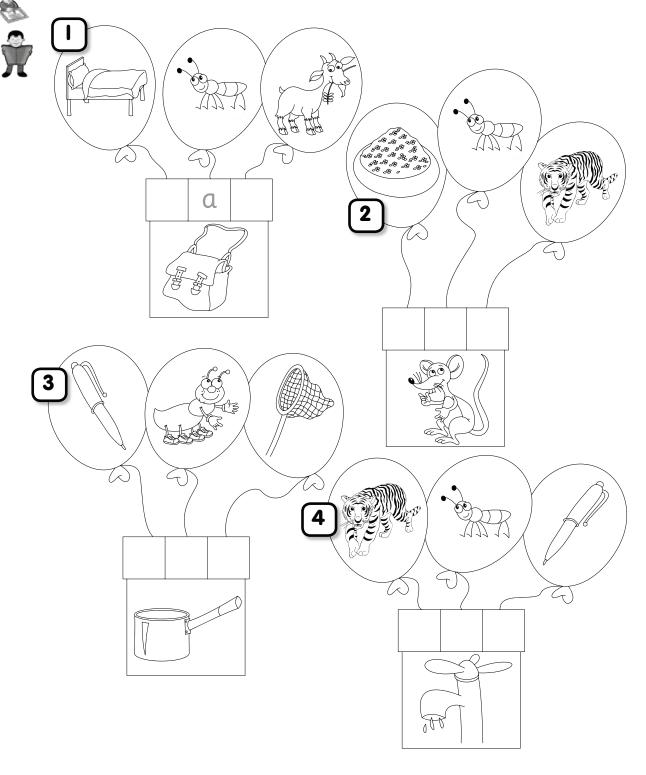






3 Now you try.

4 Write the letters and read the words.





Aa Bb Cc Dd Ee Ff Gg Hh Ιi Jj Kk LI Mm Nn Oo Pp Qq Rr Ss Tt Uu ٧v Ww Xx Уу Zz




Read and write.


Reem's Morning














Bb

Cc

Dd

Ee

Ff

Gg

Hh

Ii

Jj

Kk

LI

Mm

Nn

Oo

Pp

Qq

Rr

Ss

Tt

Uu

Vv

Ww


Xx

Уу

Zz



2 Listen and read.





3 Write about yourself.



I brush my teeth _____



I wash my face ______.



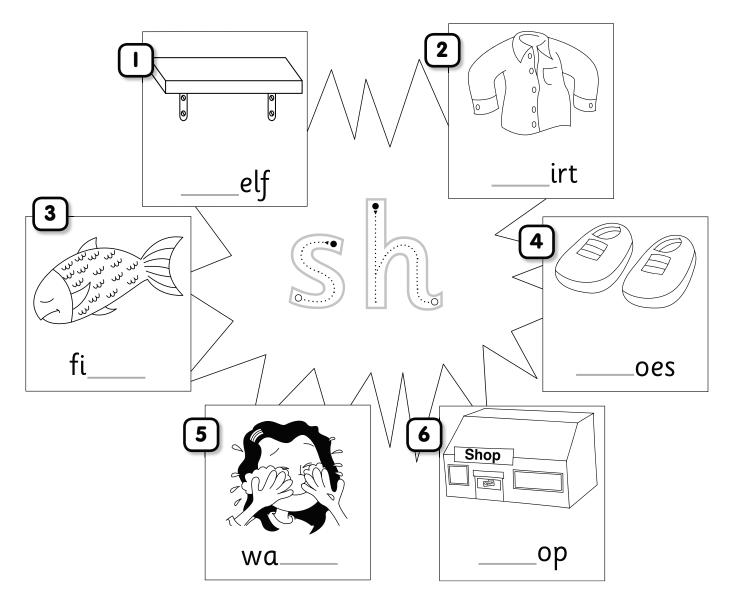
I play with my friends ______



I go to sleep ______.



1 Write the words.





2 Read the words.

get dressed

wake up

go to school

watch TV

eat breakfast

go to sleep

play with friends



3 Write and say when.



in the morning	in the afternoon	at night
wake up	- ag con record	
1		

Bb Cc Dd Ee Ff Gg Hh Ii Jj Kk LI Mm Nn Oo Pp Qq Rr Ss Tt Uu Vv Ww Xx Уу

Unit 3 At Home

Lesson 7



Read and draw the times.



I wake up at 8 o'clock.





I go to school at 2 o'clock.



I watch TV at 7 o'clock.



I go to bed at 9 o'clock.



2 Write the sentences with spaces.



Iwakeupat6o'clock.



Igotoschoolat8o'clock.



IwatchTVat5o'clock.



3 Look, say, cover, write, check.

	Read	Write I	Write 2	Write 3
<u> </u>	you			
)	they			
5	can			
	can't			

Aa Bb Cc Dd Ee Ff Gg Hh Ii Jj Kk LI Mm Nn Oo Pp Qq Rr Ss Tt Uu

Vv

Ww

Xx


Уу





1 Read and match.














Is it on the table?	No, it isn't.	
Is it in the wardrobe?	Is it under the bed?	
Yes, it is!	Is it under the mat?	

Aa Bb Cc Dd Ee Ff Gg Hh Ii Jj Kk LI Mm Nn Oo Pp Qq Rr Ss Tt Uu V_{V} Ww Xx Уу















2 Listen and check.






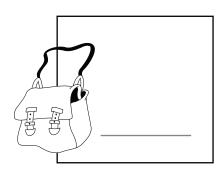
Revision


Lesson 1

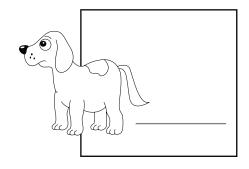


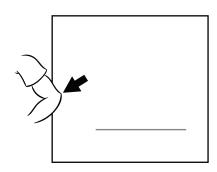
1 Write the letters.

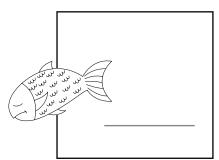





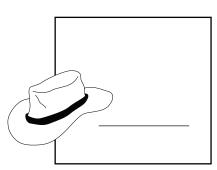





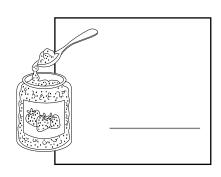


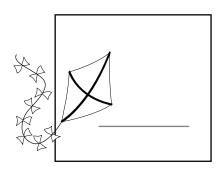


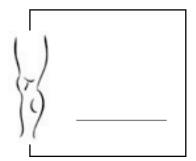











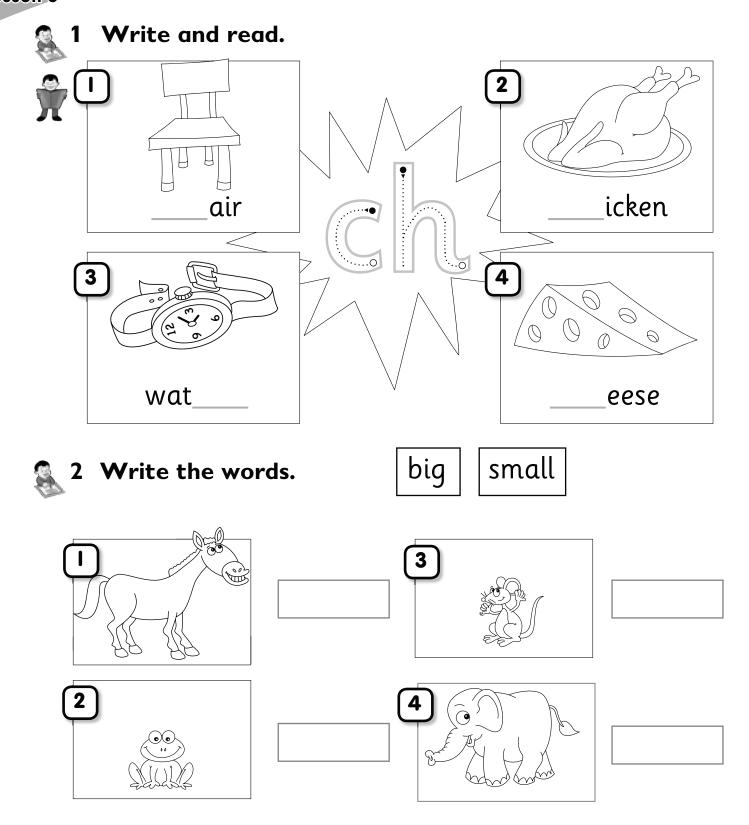


E.

1 Write the letters.



Aa Bb Cc Dd Ee Ff Gg Hh Ιi Jj Kk LI Mm Nn Oo Pp Qq Rr Ss Tt Uu ٧v Ww Xx Уу



Aa

Bb

Cc

Dd

Ee

Ff

Gg

Hh

Ti

Ji

Kk

П

Mm

Nn

Oo

Pp

Qq

Rr

Ss

Tt

Uu

Vv

Ww

Xx

Уу

Zz



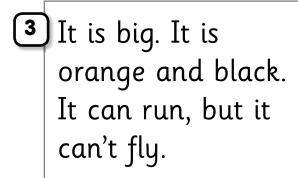
1 Listen, match and colour.




It is small. It is black and yellow. It can fly.




It is big and brown. It can run, but it can't climb.
It eats meat.



4 It is small and green. It can jump, but it can't fly.





Unit 5


Healthy Habits

Lesson 1



I Write the words.

healthy





2 Ask and answer.

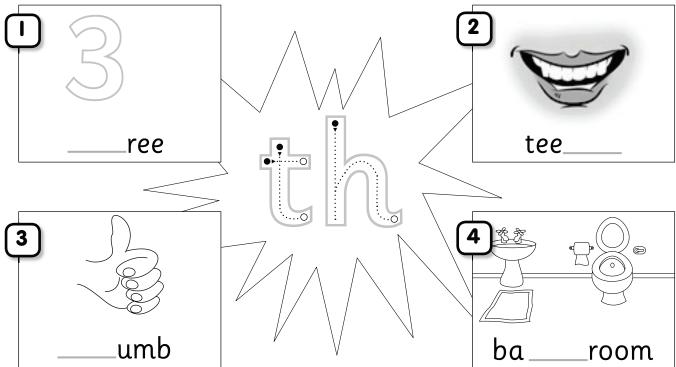


Do you ...?

	name	name
wash		
exercise		
eat healthy food		
brush your teeth		




3 Write and read.



Å

4 Read, match and say.



brush

eat healthy food

wash

exercise

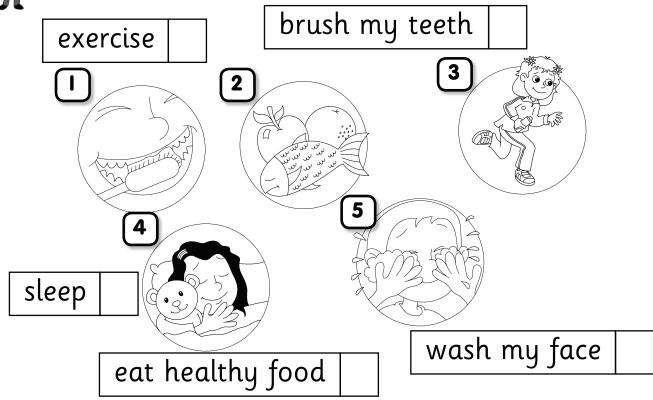
Aa Bb Cc Dd Ee Ff Gg Hh Ιi Jj Kk LI Mm Nn Oo Pp Qq Rr Ss Tt Uu ٧v Ww Xx Уу

Zz



Read and match.







2 Find and write the sh words.



W	S	l	0	a
a	S	е	t	f
S	h	0	е	i
h	i	b	k	S
b	r	u	S	h
S	t	r	е	b



wash	

|--|

T

3 Read and match. Listen and check.





Bb Cc Dd Ee Ff Gg Hh Ii Jj Kk LI Mm Nn Oo Pp Qq Rr Ss Tt Uu ۷v Ww Xx Уу Zz




Write the words.
















Ask and answer.



Do you have any ...?









3 Write ✓ or X. Write the correct word.

slepe	_X	sleep
drink		
exercise		
shoes		
mornin		
sistr		
lihgts		
brother		
dres		

4 Write the words.

eat draw play watch	1
---------------------	----------

I _____ TV. I ____ lunch.

I _____ pictures.

Bb Cc Dd Ee Ff Gg Hh Ii Jj Kk LI Mm Nn Oo Pp Qq Rr Ss Tt Uu Vv Ww XxУу Zz



Read, match and write.



1 English



2 science

















2 Write your timetable.



	Sunday	Monday	Tuesday	Wednesday	Thursday
Lesson 1					
Lesson 2					



Ask and say.

Do you like ...?

Yes, I do. No, I don't.

What's your favourité lesson?



It's science.






4 Read, trace and write.









IC






















IC



|0





Aa Bb

Cc

Dd

Ee Ff

Gg

Hh Ii

Jj Kk

LI Mm

Nn

Oo Pp

Qq Rr

Ss

Tt Uu

٧v

Ww

Xx

yy Zz

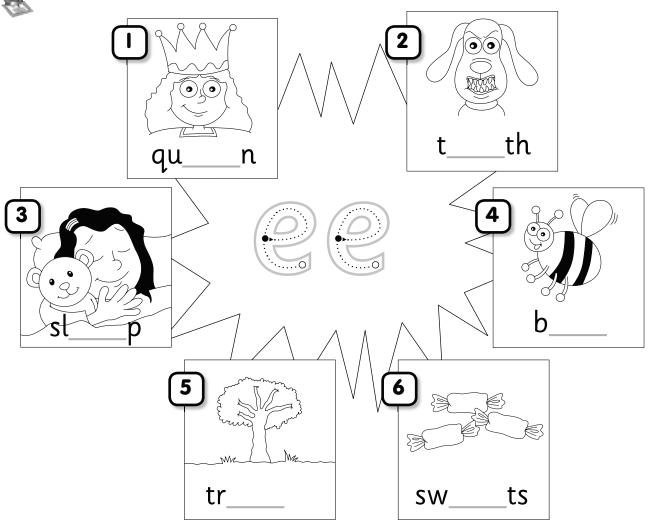


Write the numbers on the doors.



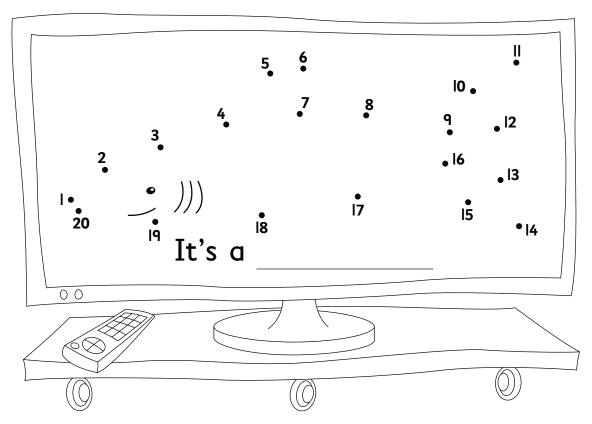


2 Write.





Join the dots from 1–20. What is it?





Match and write.



1 science

a) <u>ng_sh</u>

2 maths

b) <u>s_i_c</u>

3 art

c) <u>at</u> s

4 RE

d) <u>E</u>

5 music

e) <u>A__bi_</u>

6 English

f) <u>mu__c</u>

7 PE


g) R_

8 Arabic

h) __<u>t</u>



1 Read and write.



kitchen	living room	bathroom

B

2 Write the missing words.

$\Theta \ominus \Theta$	
Social Annu	th Address
Scho Pare	То:
≡▼	Subject: My lessons
Dear	
l like r	my school. My favourite lesson is
	I don't like
What	s's your lesson?

Bb

Dd

Ee

Ff

Gg

Hh

Ii

Jj

Kk

LI

Mm

Nn

Oo

Pp

Qq

Rr

Ss

Tt

Uu

Vv

Ww

Xx

Уу

Zz



Read and write \checkmark or X.



My timetable

	Sunday	Monday	Tuesday	Wednesday	Thursday
Lesson 1	Arabic	English	maths	Arabic	science
Lesson 2	PE	RE	English	art	Arabic

1	On Sunday I have English in Lesson 1.	
2	On Monday I have RE and English.	
3	Lesson 2 on Wednesday is my favourite.	
	It's science.	
4	I have Arabic and science on Thursday.	
4	Listen, read and write.	
F	What's your favourite lesson?	
	My favourite lesson is	.•
	How many maths lessons do you have?	
	I have maths lessons.	

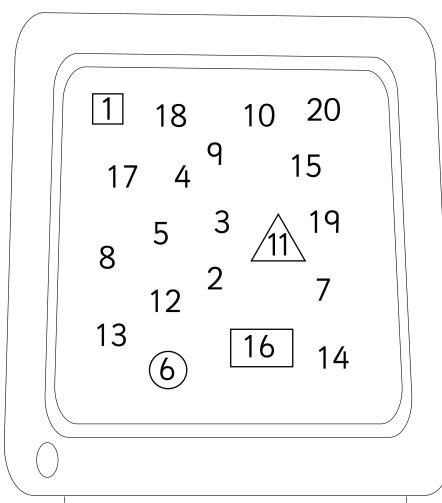
How many English lessons do you have?

I have ____ English lessons.



Look and draw the shape.







2 Read and write. What is it?





1 It's a circle. It's hot.

2 It has 6 squares. It's cold.

3 It has 16 triangles. It's a toy.

4 It's a rectangle. You watch it.





	§S
J	P

1 Listen, say and match.

62

M · · uesday

S_____

S

__onday

 M_{---}

Th

___unday

|_____

W

riday

 W_{----}

F

aturday

Th____

S

ursday

F____

Τ

ednesday

S_____



2 Look, say, cover, write, check.

232
437
-

nit 5

	Read	Write 1	Write 2	Write 3
	do			
ດ =	don't			
5	your			
	how			




3 Look at the story about Roland.



How many?

	hops	jumps	bends	twists	skips
Saturday					
Sunday					
Monday					
Tuesday					
Wednesday					



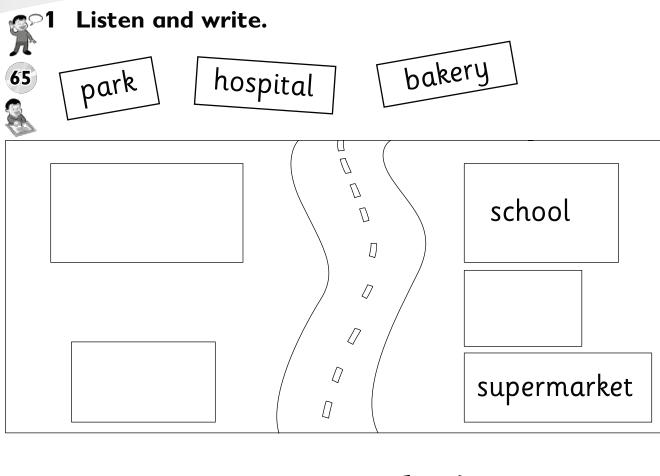
How	many	hops	can	you	do?	

How many jumps can you do? _____

Zz

Around Town

Lesson 1










- The school is _____ the park.
- **2** The hospital is _____
- 3 The bakery _____

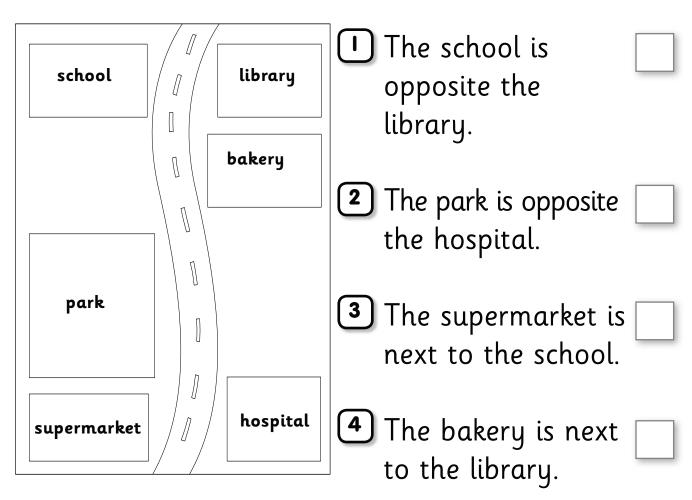
Aa



Bb Cc Dd Ee Ff Gg Hh Ii Jj Kk LI Mm Nn Oo Pp Qq Rr Ss Tt Uu Vv Ww Xx Уу Zz



Tick (✓) the true sentences.






2 Write the words correctly.

wednesday engLish

School pe MonDay



B Listen, point and say.




Bb Cc Dd Ee Ff Gg Hh Ii Jj Kk LI Mm Nn Oo Pp Qq Rr Ss Tt Uu Vv Ww Xx Уу Zz



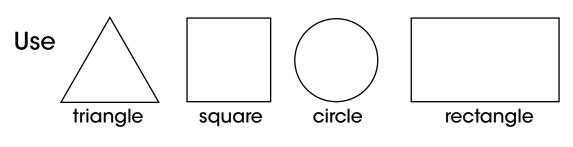
1 Say and draw.








2 Make your own shapes puzzle.





2

3

Bb

Cc

Dd

Ee

Ff

Gg

Hh

Ii

Jj

Kk

LI

Mm

Nn

Oo

Pp

Qq

Rr

Ss

Tt

Uu

Vv

Ww

Xx

Уу

Zz



3 Ask, answer and tick (\checkmark) .



How do you go to school?



Ь	Name	by car	by bus	by bike	on foot



4 Write.



5 Write the answer.





















1 Read the words, choose and write.



This is a ______.

car

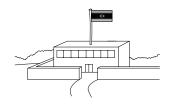
cat



This is _____

train

truck



This _____

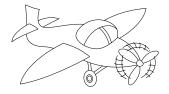
supermarket

school




house

mouse



plane

park

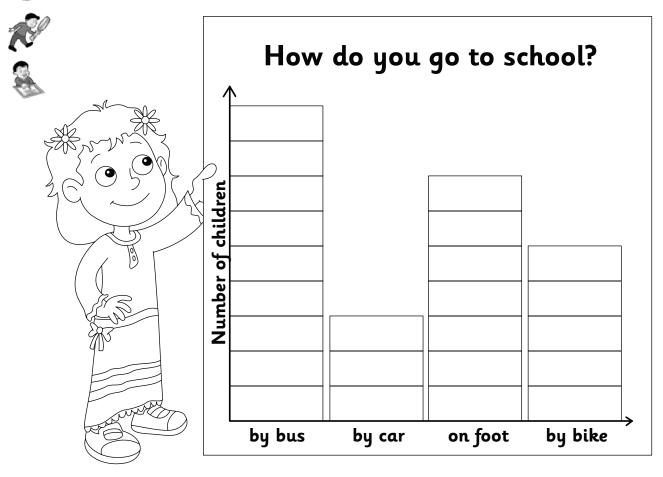


triangle

circle



2 Look and write.



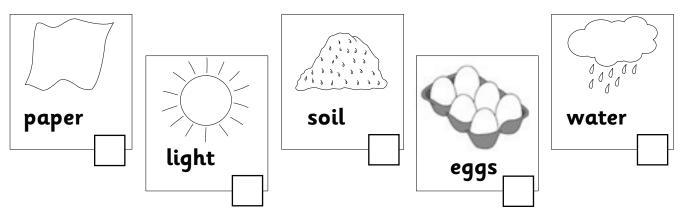
- 🕕 5 children go to school by _____.
- 2 _____ children ____ by bus.
- 3 3 _____ school _____.
- **4** _____ foot.
- **5** I go _______.

Aa Bb Cc Dd Ee Ff Gg Hh Ti Jj Kk LI Mm Nn Oo Pp Qq Rr Ss Tt Uи Vv Ww Xx Уу Zz



Tick (). What does a plant need to grow?







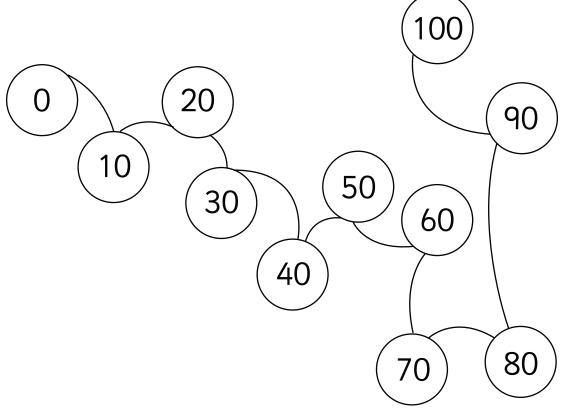
2 Look and find the words.

water plant light flower leaf seed soil

V	Ь	į	l	Z	S	е	е	d
W	a	t	e	r	S	f	t	Х
d	f	m	a	р	l	a	n	t
b	<u>ح</u>	X	f	u	d	h	J	р
k		S	X	Z	n	X	m	k
f	J	0	V	e	r	>	f	q
j	k	i	y	l	d	q	W	V
m	u	l	С	l	i	9	h	t



Listen, point and say.





4 Write and say your numbers.



61	22	73
84	59	36
qq	77	45

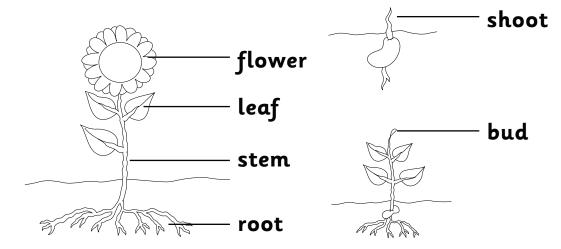
	D
	D

39	56	100
44	72	23
68	97	85

Zz




1 Read.





2 Draw and label your own plant.





3 Write about your plant.

My	plant	has			

Bb

Cc

Dd

Ee

Ff

Gg

Hh

Ii

Jj

Kk

LI

Mm

Nn

Oo

Pp

Qq

Rr

Ss

Tt

Uu

Vv

Ww

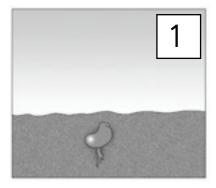
Xx


Уу




4 Look and put in order.




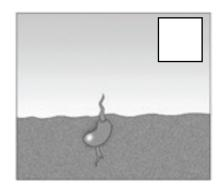







First







Л	

Read and write numbers 1 to 6.

First

|--|

Then

Finally

After that

Next

Then



Listen and check.

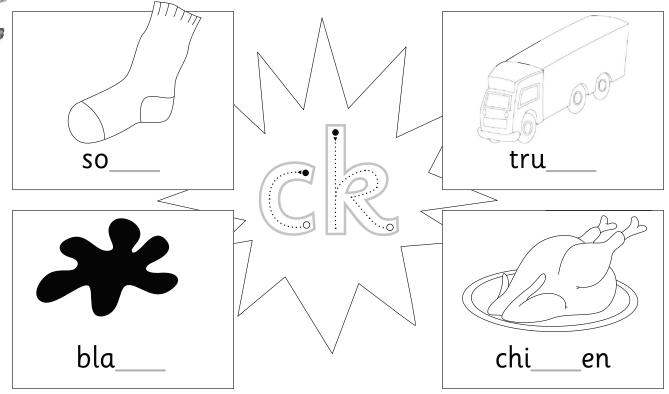


99



1 Write and read.







2 Read and write the missing words.



Next After that Finally Then First Then

In the morning

	I wake up	. I get dressed	
	I eat my breakfast	I go	
to school. I	come home at 2 o'cloc	ck and eat my	
lunch.	I watch TV	I go	
to bed at 9	o'clock.		

Bb

Cc

Dd

Ee

Ff

Gg


Hh

Ii

Say the words. Circle the sounds.




pl fl bl



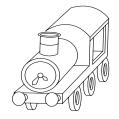
fr cr pr



sp sl st



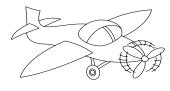
cl fl pl



br tr fr



sk st sp



sl pl cl



cl sl pl



sp sc sn



4 Look, say, cover, write, check.

Read	Write 1	Write 2	Write 3
by			
then			
next			
who			
	by then next	by then next	by then next

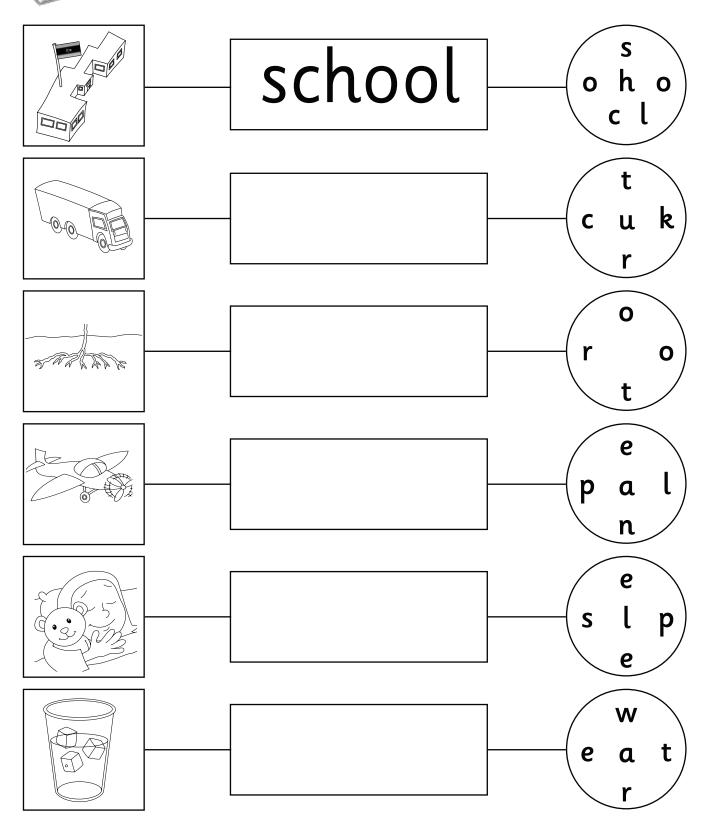
Jj K LI M N O PP QR R Ss Tt U V V X X

Уу

Zz

E.

1 Write the words.



Bb

Cc

Dd

Ee

Ff

Gg

Hh

Ii

Jj

Kk

LI

Mm

Nn

Oo

Pp

Qq

Rr

Ss

Tt

Uu

Vv

Ww

Xx

Уу

Zz



Write the sentences.

maths.

like

needs

It

light

to

grow.

to

on foot. school

don't

history.

like

Unit 7

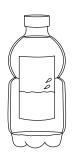
At the Shop

Lesson 1

Read and match.





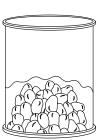


a bottle of--

apples

water



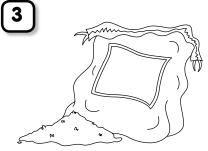


a tin of

eggs

beans



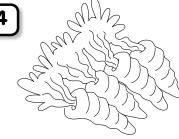


a bag of

rice

water






a bunch of

chicken

carrots



a box of

eggs

milk

Bb

Cc

Dd

Ee

Ff

Gg

Hh

Ii

Jj

Kk

LI

Mm

Nn

Oo

Pp

Qq

Rr

Ss

Tt

Uu

Vv

Ww

Xx

Уу

Zz





1 Write your song. What food do you want?



carrots	
beans	
apples	
eggs	
tomatoes	


My food is

2 Now write your song.

______, please, _______, please, Can I have some ______, please?

Yes, I do have lots of ______.


How many do you want? ______.




Now, sing your song.



3 Write a or b. What did you buy?



- I bought a football and a ruler.
- I bought a hat and a ruler.
- I bought a cake and a book.
- I bought a can of beans and some carrots.





- I bought some eggs and a bottle of water.
- I bought a bag of rice and a bag of peas.
- I bought some apples and a toy bus.
- **b** (I bought a toy bus and a new hat.



Aa Bb Cc Dd Ee Ff Gg Hh Ti Jj Kk LI Mm Nn Oo Pp Qq Rr Ss Tt Uu Vv Ww Xx Уу

Zz

Л

1 Read and draw.

3
411
4/1

Omar has a quiet pet. His pet is orange. It lives in water.

Draw Omar's pet and give it a name.

Reem plays with her pet after school. It is white and it has long ears.

Draw Reem's pet and give it a name.

Mandy's pet is green and red. Mandy talks to her pet in English. Her pet can talk too.

Draw Mandy's pet and give it a name.

Lesson 3




2 Write sentences.

carrots

eggs



I bought some _____





3 Write sh or th.

84

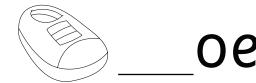




ree



umb



Aa Bb Cc

Dd

Ee Ff

Gg Hh

Ii Jj Kk

LI Mm

Nn Oo

Pp

Qq Rr

Ss Tt

Uu Vv


VV Ww

Xx

у_у Zz Lesson 4

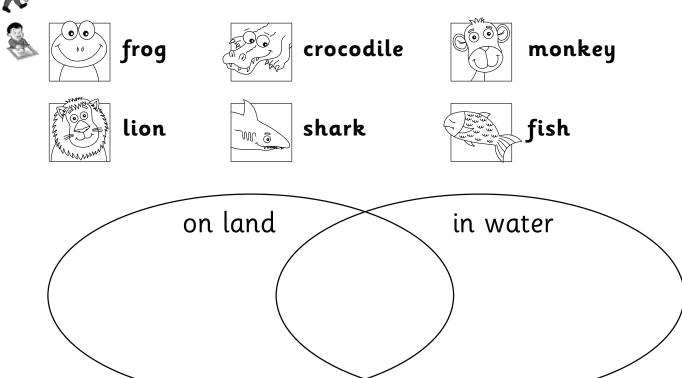


1 Label the parrot.






2 Look and write. Where does it live?





Write your animal rhyme.

Use these words.



- monkey rabbit fish cat
- funny soft small big happy
- tail beak wing nose
- red green black white orange pink

My	goes
Like this and that.	
It's very	
And laughs like that.	
J	
It has a	
But it has no toes!	
It's	and
And I love it so!	

Zz

Lesson 5




Listen and write.

89

fly fruit in water

		What does it eat?	Where does it live?	What can it do?
	monkey		on land	climb
2	shark	fish		swim
3	parrot	fruit	on land	
4)			





Aa

Bb

Cc

Dd

Ee

Ff

Gg

Hh

Ii

Jj

Kk

LI

Mm

Nn

Oo

Pp

Qq

Rr

Ss

Tt

Uu

۷v

Ww

Xx

Уу

Zz



3 Read and write the animal.



It is grey. It has big teeth and eats meat. It lives in water and it can't walk. 2


It is brown and it has a long tail. It eats fruit and it can run and climb trees.


3


It is white, red, blue and green. It eats fruit. It lives on land and it can fly.


4


It is big and grey. It eats leaves and it can walk and swim.




















Read and match. Write the numbers.

















- 1. I'm watching TV.
- 2. I'm singing my favourite song.
- 3. I'm drawing a picture. 6. I'm washing my face.
- 4. I'm reading a book.
- 5. I'm brushing my teeth.

Aa

Bb

Cc

Dd

Ee

Ff

Gg

Hh

Ii

Jj

Kk

LI

Mm

Nn

Oo

Pp

Qq

Rr

Ss

Tt

Uu

۷v

Ww

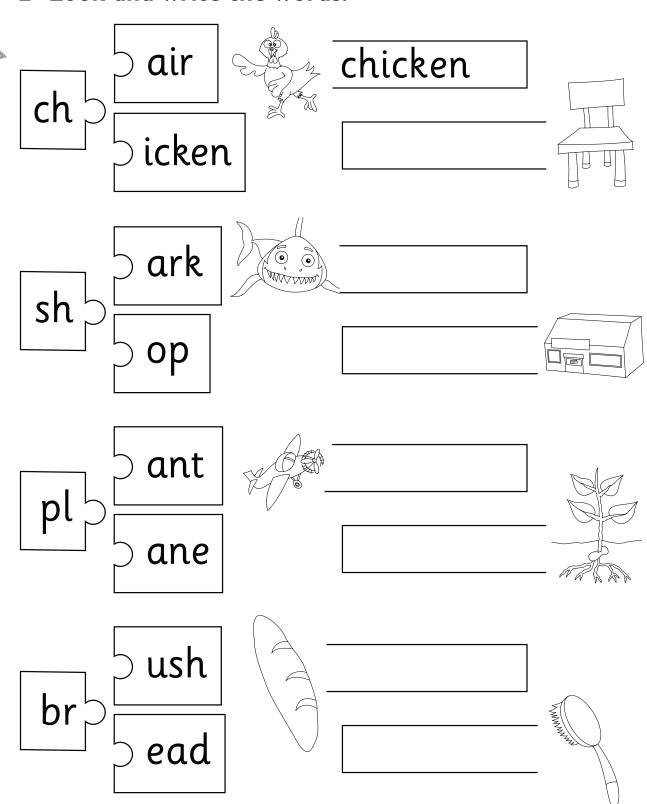
Xx

Уу

Zz



2 Look and write the words.






Write these words.



r___ __ __



S____ ___



S___ __ __





2 Read and match.





2





It's cold and snowy.

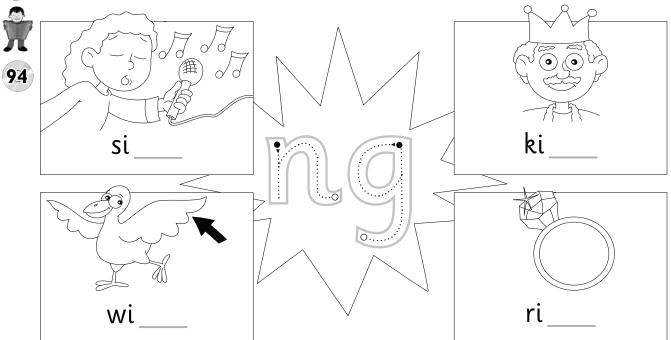
It's cloudy and rainy.

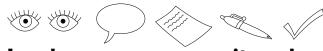
It's hot and sunny.

It's windy.



3 Write and read.





4 Look, say, cover, write, check.

•	
A	
S.	

Read	Write I	Write 2	Write 3
here			
some			
are			
where			

Aa Bb Cc Dd Ee Ff Gg Hh Ii Jj Kk LI Mm Nn Oo Pp Qq Rr Ss Tt Uu Vv Ww XxУу Zz



1 Write the correct words.




eggs rice cake pen hat

a bag of mice
a big snake
a red hen
a brown cat
12 pegs



2 Write your shopping list.

Sh	opping	g list		



Look in your Pupil's Book.



Tell your friends.

I bought ...

Aa Bb Cc Dd Ee Ff Gg Hh Ii Jj Kk LI Mm Nn Oo Pp Qq Rr Ss Tt Uu ٧v Ww Xx Уу Zz


Unit 8

Revision

Lesson 1



Look and write the words.



big
box
carrots
cooking
left
rainy
scarf
sleep
triangle
wings
yellow

Across

- 1 At 9 o'clock, I go to bed and go to ______.
- **3** I bought a _____ of eggs.
- **5** It has 3 sides. What is it?
- **6** A mouse is small, an elephant is ______.
- 7 It's _____ today. I need my umbrella.
- **9** Look ______, then look right. Cross the road.
- 10 A bird has 2 _____ and a beak.

Down

- 1 It's cold today. I'm wearing a long ______.
- 2 My mum is in the kitchen. She's _____ lunch.
- **4** They're long and orange. Rabbits like them.
- 8 It's my favourite colour.

Aa



1 Write the numbers in order.

13 20 10

F0⁹⁰ 16

40 70 50

10 100





1 lemonade milk (bread) water



2 T-shirt bike dress trousers

- **3** sister grandma brother skirt
- (4) wardrobe mouth nose hair
- 5 drink exercise sleep windy
- **6** school wash hospital library

Zz



Let's have a party. Listen and write.

100



Day:	Time: <u>afternoon</u>
Where:	
What to wear:	
Favourite food:	



2 Write about your party.

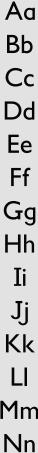
Day:	Time:
Where:	
What to wear:	
Favourite food:	



I Read about Omar.

Hello. My name is Omar.

I am 10. I live with my mum and dad and sister. I like school and my favourite subjects are English and science. I don't like music. On Saturday I play with my friends. We like playing football and computer games. My favourite food is ice-cream.





2 What about you?

23
43
A Marie

Name:	_ Draw your face
Age:	-
Family:	-
I live in:	_
On Saturday:	
My favourite food:	

Zz

Spelling Tests

1 Write. Unit 1 Unit 2 2 3 3 4 4 Unit 3 Unit 5 2 3 4 4 Unit 6 Unit 7 2 3 3

4


4

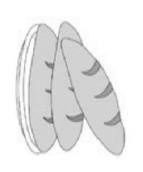
Ą			
ال. التعليمية والبحوث التربوية ـ ليب	bakery	balloon	basin
ل الحقوق محفوظة لـ مركز المناهج	bathroom	bear	bedroom
D	bench	blanket	boat
bottle	pox	bread	breakfast

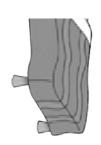




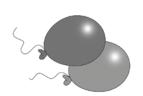


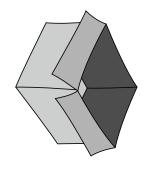













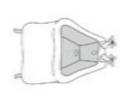














D ص التعليمية والبحوث التربوية ـ ليب	camel	can of lemonade	CdD
الحقوق محفوظة لـ مركز المناهج	cheese	chicken	circle
classroom	cloudy	comb	computer
cooker	COLD	≫ 00	crayon











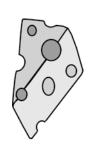






















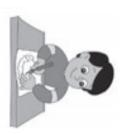


	desk	Bar	e	frog
	dno	driver	exercise	fridge
	crown	dress	elephant	floor
Ą	و التعليمية والبحوث التربوية_ليب	donkey الحقوق محفوظة لـ مركز المناهم	elbow	farmer

















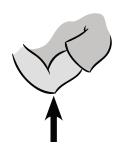
















التعليمية والبحوث التربوية-ليب	plog	grasshopper	hen
D بالحقوق محفوظة لـ مركز المناهج	king	kitchen	lesson
library	lights	litter	living room
marker	motorbike	mouth	nose
















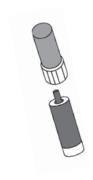




















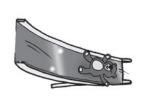
جميع الحقوق محفوظة لـ مركز المناهج التعليمية والبحوث التربوية ـ ليبيا

Ą			
التعليمية والبحوث التربوية ـ ليب	olives	paper	park keeper
بالحقوق محفوظة لـ مركز المناهج	pencil case	pencil sharpener	picture
ال Mollid	plane	plant	plate
puod	present	puzzle	rainy



Ą			
و التعليمية والبحوث التربوية ـ ليب	rice	root	seed
كل الحقوق محفوظة لـ مركز المناهج	shelf	shirt	shoes
shoulders	shower	skirt	slide
smartphone	Snowy	socks	sofa





























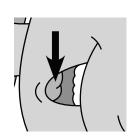




√			
S التعليمية والبحوث التربوية ـ ليب	stem	stone	Sunny
ع هولي المحقوق محفوظة لـ مركز المناهج	ţin	toes	tongue
toothbrush	towel	train	trainers
triangle	trousers	truck	T-shirt











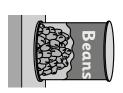





















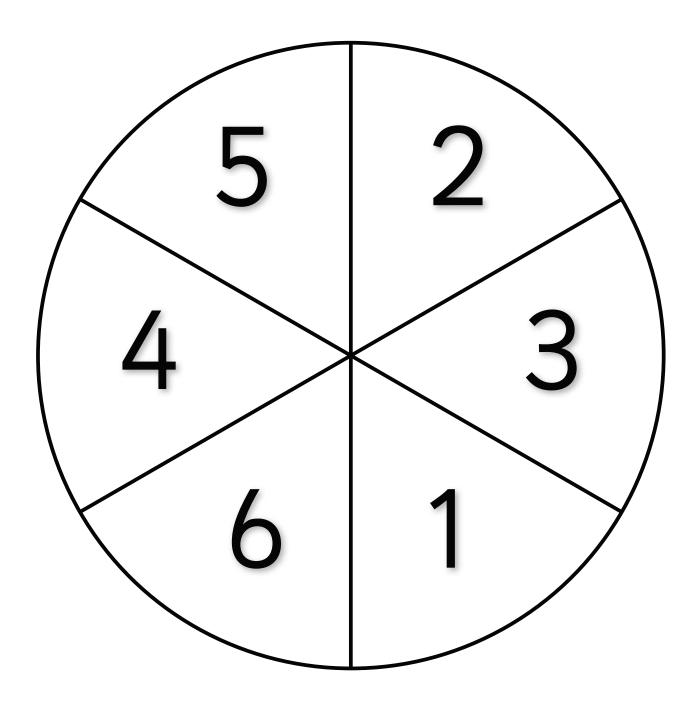




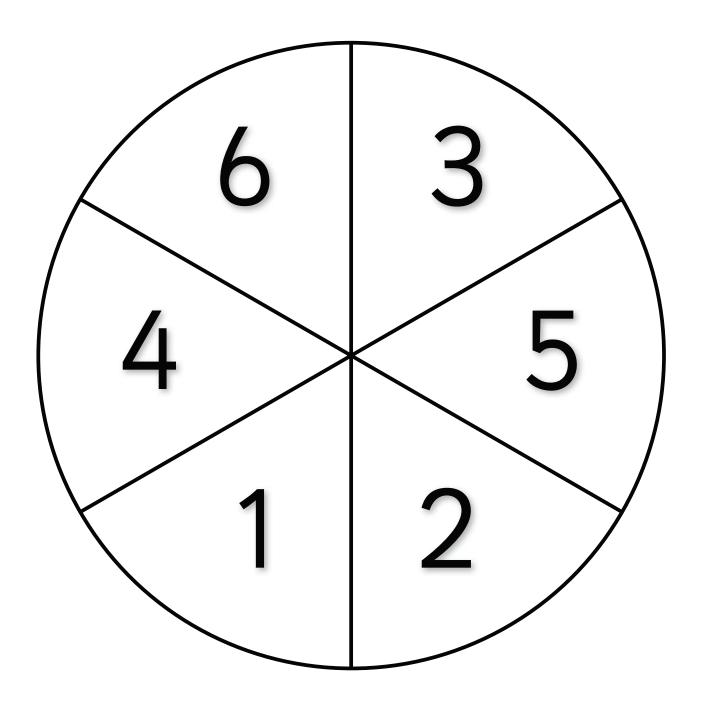
	windy			
	>			
	robe			
Å	التعليمية والبحوث التربوية - ليب	الحقوق محفوظة لـ مركز المناهح	<i>د</i> یم	



Game Circle 1



Game Circle 2



English for Libya Primary 3 has been specially developed for pupils in Primary Grade 3.

Components of *English for Libya* Primary 3

- Pupil's Book
- Activity Book
- Teacher's Book
- Audio
- Teacher Resources

The Pupil's Book presents new language and provides opportunities to practise English using a variety of reading and listening materials, including conversations, rhymes, stories and songs. It also contains a Picture dictionary of key vocabulary for each unit.

The Activity Book contains stimulating activities to consolidate learning and to practise reading and writing. Progressive handwriting exercises are designed to give pupils confidence and to prepare them for the beginning of independent writing. There are word cards that pupils can cut out and use at home.

The Teacher's Book contains an introduction with practical advice and procedures for using the course effectively. The underlying methodology is explained, and the teaching techniques used in the course are highlighted. Step-by-step procedures for individual lessons provide a solid framework for lesson preparation. Appendices at the end of the book provide essential reference for the teacher.

The Audio contains recordings of all the conversations, rhymes, stories and songs.

Teacher Resources accompanying the course comprise posters, picture cards and word cards. These can be used by the teacher to provide a more personalized set of materials for stimulating classroom interaction.

لمصادر تعليميَّة إضافيَّة يرجى زيارة الموقع For more resources, visit: www.englishforlibya.com

«عزيزي التلميذ محافظتك على الكتاب المدرسي قيمة حضارية»

