


1441–1440 هـ 2019-2020-مفوظة لـ مركز المناهج التعليمية والبحوث التربوية ـ ليبيا Garnet







English for Libya Primary 3 Pupil's Book State of Libya Ministry of Education Curricula and Educational Research Centre

#### **Published by**

Garnet Publishing Ltd. 8 Southern Court, South Street, Reading RG1 4QS, UK

First edition, copyright © 2019 Garnet Publishing Ltd.

The right of the authors to be identified as authors of this work has been asserted by them in accordance with the Copyright, Designs and Patents Act 1988.

All rights reserved. No part of this publication may be reproduced, stored in a retrieval system, or transmitted in any form or by any means, electronic, mechanical, photocopying, recording, or otherwise, without the prior written permission of the C.E.R.C (Libya). Any person who does any unauthorized act in relation to this publication may be liable to criminal prosecution and civil claims for damages.

إشراف: لجنة من مركز المناهج التعليميّة والبحوث التربويّة

### **CONTENTS**

Unit 1 At School
Unit 2 At the Park
Unit 3 At Home43
Unit 4 Revision 6
Unit 5 Healthy Habits
Unit 6 Around Town
Unit 7 At the Shop
Unit 8 Revision
Picture Dictionary

## **Book Map**

	UNIT 1 At School Page 7	UNIT 2 At the Park Page 25	UNIT 3 At Home Page 43	UNIT 4 Revision Page 61
Theme vocabulary	chair, desk, ruler, pen, pencil, rubber, board, marker, notebook, pencil case, crayon, pencil sharpener, paper hand, head, foot, elbow, shoulder, arm, toe, body, leg, knee, finger, thumb, hair, ear, eye, nose, teeth, mouth, tongue Numbers 1–10 in, on, under, between, next to Spelling words: is, have, has, what	<ul> <li>jump, run, skip, cycle, swim, sing, hop</li> <li>frog, mouse, cow, camel, hen, donkey, snake, bee, dog</li> <li>ice-cream, cake, apples, rice, fish, corn, bread, chicken, cola, ice</li> <li>cap, scarf, trousers, pegs, skirt, shirt, trainers, shoes</li> <li>balloons, lights, presents, cards, fun, cups, ice, plates</li> <li>red, pink, green, blue, yellow, purple, orange, brown, grey, white, black</li> <li>Spelling words: he, she, the, does</li> </ul>	<ul> <li>dad, mum, sister, baby sister, brother, grandma, grandpa, aunt, uncle</li> <li>wardrobe, bin, shelf, lamp, pillow, floor, table, computer, chair, bed, robot, trainers, mat, blanket</li> <li>wake up, get dressed, eat breakfast, go to school, eat lunch, watch TV, read a book, go to sleep, draw, play, read, listen to music, sleep</li> <li>in my room, in the park, at school</li> <li>in the morning/afternoon, at night, at 6 o'clock</li> <li>Numbers 1–15</li> <li>Spelling words: you, they, can, can't</li> </ul>	under the bed, next to the table, under the chair, in the wardrobe, on the mat, in the bed, on the chair, between the table and the wardrobe
Language	<ul> <li>Hello, what's your name? My name's Omar.</li> <li>How old are you? I'm 8.</li> <li>How are you? I'm fine, thank you.</li> <li>Where's the pencil? It's on/under/next to the table. It's in the book. It's between the ruler and the rubber.</li> <li>Stand up. Sit down. Listen. Look. Jump up. Turn around. Clap your hands.</li> <li>I have short hair and a big nose. I have big ears. I have ten toes. He has a small mouth. She has big eyes. It has four eyes.</li> <li>Who is it?</li> </ul>	<ul> <li>I can jump.</li> <li>She can swim and run.</li> <li>I can't sing.</li> <li>What colour is a zebra? It's black and white.</li> <li>I like ice-cream.</li> <li>Can it fly? Yes, it can.</li> <li>Can it climb? No, it can't.</li> <li>Is it a bee? Yes, it is.</li> <li>I like bread.</li> <li>I don't like fish.</li> <li>She is wearing a red skirt.</li> <li>He is wearing blue jeans.</li> </ul>	<ul> <li>How many brothers/sisters have you got?</li> <li>There is a lamp.</li> <li>There are five books on the shelf.</li> <li>There is a big wardrobe.</li> <li>How many lights are there?</li> <li>I listen to music in my room.</li> <li>After school, I go to the park with my friends.</li> <li>In the morning, I wake up and get dressed.</li> <li>What's the time? It's three o'clock.</li> <li>What time do you go to bed? I go to bed at nine o'clock.</li> <li>What time does Hassan wake up? At six o'clock.</li> </ul>	<ul> <li>He's wearing</li> <li>She's wearing</li> <li>It's her.</li> <li>It's his grandma.</li> <li>What is it?</li> <li>He kicked it.</li> <li>He spun it.</li> <li>He headed it.</li> <li>He bounced it.</li> </ul>

### **Icon Key**



Ask and answer



Count



Do



Draw



Listen



**%** 

Listen, draw, circle, tick or cross



Listen, look and say



Listen, point and say



Look and find



Look and say



Make

UNIT 5 Healthy Habits Page 67	UNIT 6 Around Town Page 85	UNIT 7 At the Shop Page 103	UNIT 8 Revision Page 121
sleep, wash, drink, brush my teeth, comb my hair, exercise, eat healthy food, play with your friends, go to sleep, healthy, unhealthy twist, hop, bend, jump school, lesson, English, Arabic, RE, science, maths, PE, music, art living room, kitchen, bedroom, bathroom, sofa, armchair, TV, cooker, fridge, table, bed, blanket, lamp, wardrobe, mat, bath, basin, toilet, shower triangle, circle, square, rectangle Days of the week Numbers 1–20 Spelling words: do, don't, your, how	<ul> <li>park, school, supermarket, bakery, hospital, library</li> <li>truck, car, plane, bus, bike, motorbike, boat, on foot</li> <li>plant, flower, seed, root, shoot, leaf, bud, stem, soil, ground, water, rain, shower, light, sun</li> <li>in front of, behind</li> <li>pick up the litter, empty the bins, cut the grass, sweep up broken glass, water the flowers</li> <li>Numbers 30, 40, 50, 60, 70, 80, 90, 100</li> <li>Spelling words: by, then, next, who</li> </ul>	<ul> <li>loaf of bread, bunch of carrots, can of lemonade, bottle of water, bag of rice, tin of beans, box of eggs</li> <li>monkey, parrot, elephant, lion, crocodile, shark, frog, fish</li> <li>wing, body, tail, beak, leg, foot</li> <li>on land, in water</li> <li>singing, drawing, brushing my teeth, washing my face, reading, watching TV, skipping, playing football, writing, running, swimming, washing, sleeping, shopping</li> <li>cold, hot, snowy, sunny, rainy, windy, cloudy</li> <li>Spelling words: here, some, are, where</li> </ul>	
<ul> <li>Fish is healthy.</li> <li>Are you healthy?</li> <li>Do you exercise? Yes, I do.</li> <li>Do you eat healthy food? No, I don't.</li> <li>Do we have any? Yes, we do. No, we don't.</li> <li>Do six hops and four jumps.</li> <li>Do you like English? Yes, I do.</li> <li>What's your favourite lesson? It's maths.</li> <li>My house has a living room. It has three bedrooms.</li> <li>It has sixteen triangles. It's a toy.</li> <li>What is it? It's a kite.</li> </ul>	<ul> <li>This is my town. There is a supermarket and a cinema but there isn't a park.</li> <li>Where is the bakery? The bakery is next to the supermarket.</li> <li>The school is opposite the park.</li> <li>Look left. Look right.</li> <li>Turn left. Turn right.</li> <li>How do you go to school? I go by bike/on foot.</li> <li>Five children go to school on foot.</li> <li>How tall is the cat? It's 48 centimetres.</li> <li>Who is behind the farmer?</li> <li>The boy is in front of the girl.</li> <li>In the morning I wake up.</li> <li>Then I get dressed.</li> </ul>	<ul> <li>Can I have some rice, please? Yes, here you are. I bought a box of eggs.</li> <li>I bought some carrots.</li> <li>It is small and quiet.</li> <li>It likes to sleep.</li> <li>It can talk.</li> <li>It eats carrots.</li> <li>It is grey. It lives in water and it can't walk. It's a shark.</li> <li>Where does it live? On land. In water.</li> <li>I'm watching TV.</li> <li>He's skipping.</li> <li>She's writing.</li> <li>They're swimming.</li> <li>What's the weather like? It's cloudy and windy.</li> <li>It's hot. I'm thirsty.</li> <li>I'm taking a photo.</li> </ul>	What's she doing?     She's doing a puzzle.


























Trace and say





# Unit 1

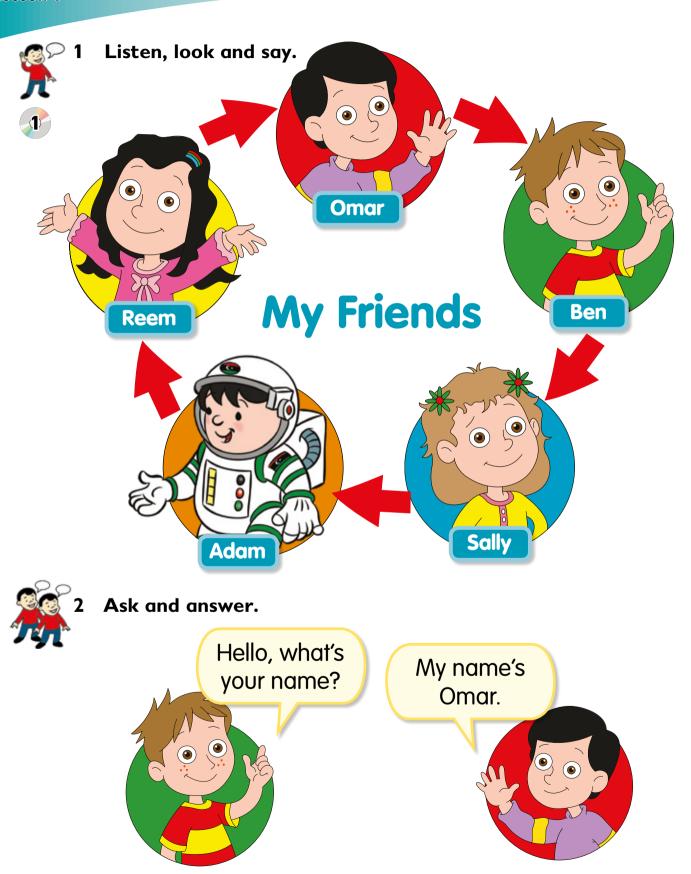
### **At School**

```
Lesson 1 p.8
                Hello, what's your name? My name's
      and p.9
                 Omar. Hello, how are you? I'm fine,
                thank you. How old are you? I'm 8.
Lesson 2 p.10
                chair, desk, ruler, pen, pencil, rubber,
                board, marker, notebook, pencil case,
      and p.11
                 crayon, pencil sharpener, paper
                 Stand up. Sit down. Listen. Look.
                 Jump up. Turn around. Clap your hands.
Lesson 3 p.12
               Where's the pencil?
      and p.13 between, on, in, next to, under
Lesson 4 p.14 hand, head, foot, shoulder, arm, toe,
      and p.15
                body, leg, knee, elbow, finger, thumb
                Numbers 1–5
Lesson 5 p.16 Numbers 1–10
      and p.17 How many skips? nod of the head
Lesson 6 p.18 hair, eye, nose, mouth, tongue, teeth,
      and p.19 ear, big, small, long, short
Lesson 7 p.20
                How many ...?
      and p.21
Lesson 8 p.22 Story: magic, picture, shelf, wall
      and p.23
```

7

### At School

Lesson 1






#### Listen and look.










# My Classroom

1 Listen, point and say.





Aa Bb Cc Dd Ee Ff Gg Hh Ιi Jj Kk П Mm Nn Oo Pp Qq Rr Ss Tt Uu Vv Ww Xx Уу Zz


## **At School**



1 Listen, point and say.








Aa Bb Cc Dd Ee Ff Gg Hh Ii Jj Kk LI Mm Nn Oo Pp Qq Rr Ss Tt Uu Vv Ww Xx Уу Zz

# My Body



1 Listen and match.



Aa

Bb

Cc

Dd

Ee

Ff

Gg

Hh

Ii

Jj

Kk

LI

Mm

Nn

Oo

Pp

Qq

Rr

Ss

Tt

Uu

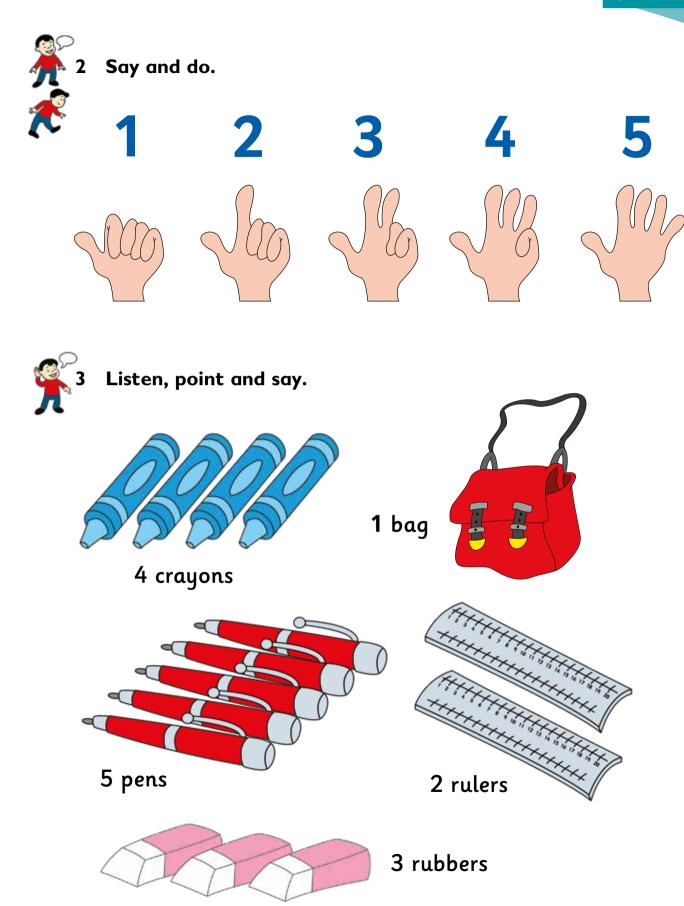
Vv

Ww

Xx

Уу

Zz




## **Play Time**



1 Listen and count.







Aa

Bb

Cc

Dd

Ee

Ff

Gg

Hh

Ii

Jj

Kk

П

Mm

Nn

Oo

Pp

Qq

Rr

Ss

Tt

Uu

Vv

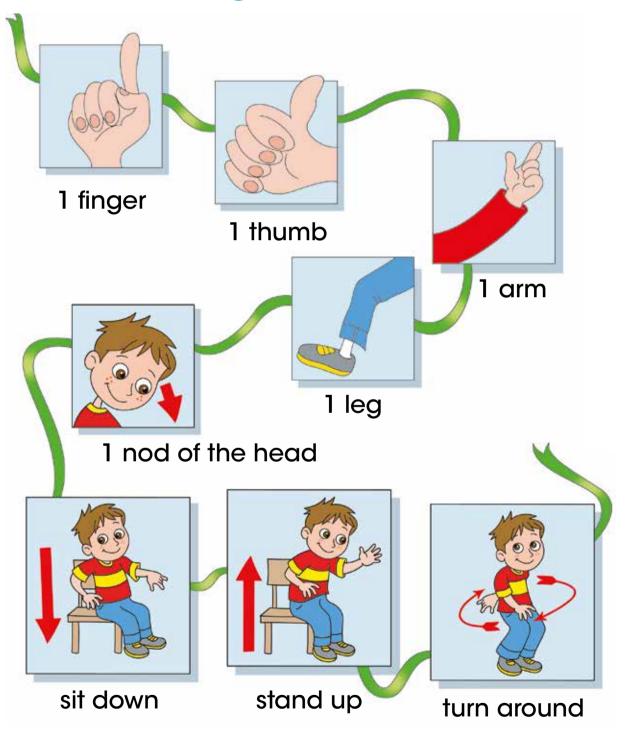
Ww




Listen and sing the song.

8

## 1 finger, 1 thumb



# My Head







### Listen, point and say the number.




















short


Aa Bb Cc Dd Ee Ff Gg Hh Ii Jj Kk LI Mm Nn Oo Pp Qq Rr Ss Tt Uu Vv Ww Xx Уу Zz

## Let's count!



1 Listen, point and say.








Sing the song.

11

## Heads, Shoulders, Knees and Toes




Aa Bb Cc Dd Ee Ff Gg Hh Ii Jj Kk П Mm Nn Oo Pp Qq Rr Ss Tt Uu Vv Ww Xx Уу

Zz

## The Magic Pencil






Aa Bb Cc Dd Ee Ff Gg Hh Ιi Jj Kk LI Mm Nn Oo Pp Qq Rr Ss Tt Uu Vv Ww Xx Уу Zz

### Now I can ...

- greet people.
- name things in the classroom.
- name parts of my body and face.
- count to 10.
- use big, small, long and short to describe things.
- say where things are.



# Unit 2 At the Park

```
Lesson 1 p.26 I can jump / hop / swim / sing / cycle /
      and p.27 skip / run. She can swim and run.
Lesson 2 p.28 I can't skip / cycle / sing / hop.
      and p.29 red, blue, yellow, pink, orange, green,
                  white, brown, grey, purple, black
                  What colour is a zebra? It's black
                 and white.
Lesson 3 p.30 frog, mouse, cow, camel, hen, donkey,
      and p.31 snake, bee, dog Can it fly / run / climb /
                 jump? Yes. No.
Lesson 4 p.32 ice-cream, cake, apples, fish, bread,
      and p.33 rice, corn, chicken
                 I like ice-cream / cake / bread.
Lesson 5 p.34 I don't like ... Do you want some fish?
      and p.35 No thanks. I don't like fish.
                 cola, ice, cups, plates, balloons, lights, soup,
                 dates, robots, kites, presents, cards, fun
Lesson 6 p.36 cap, trousers, pegs, shirt, dress, skirt,
      and p.37 trainers, shoes, red shirt, blue trousers,
                 orange cap, black shoes
Lesson 7 p.38 He is wearing ... She is wearing ...
      and p.39
Lesson 8 p.40 Story: clever, crow, thirsty, jug, drink,
      and p.41 think, idea, stone
```

### At the Park

Lesson 1

## Hello!



Aa

Bb

Cc

Dd

### What can I do?





14

2 Listen, look and tick. 🗸

	swim	cycle	hop	run
Omai				
Ben	) jag			
Reem	(South			
Adam				







Xx

Уу

Zz

## I can't ...



1 Listen and say the name.

16

I can't skip.



I can't cycle.



I can't sing.



I can't hop.



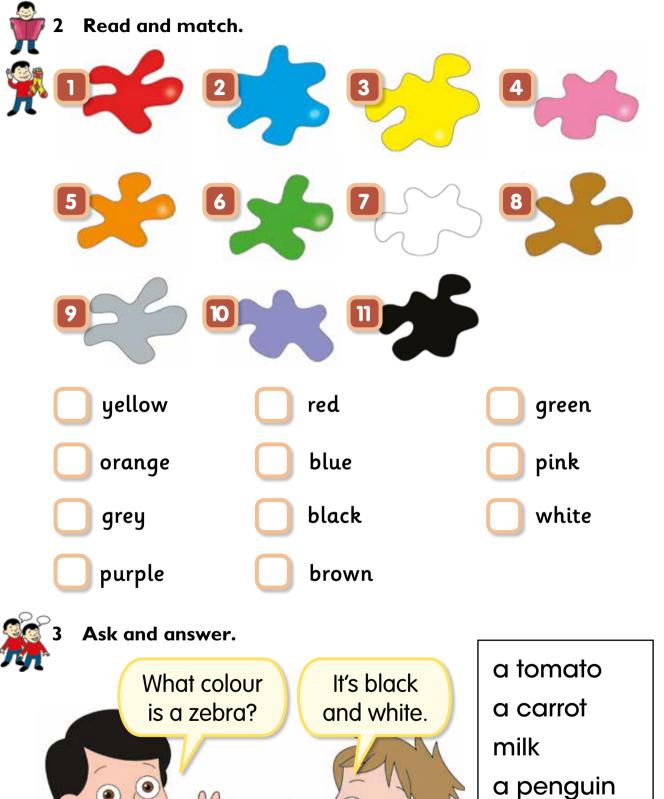
Aa

Bb

Cc

Dd

Ee




Ff Gg Hh Ii Jj Kk Ш Mm Nn Oo Pp Qq Rr Ss Tt. Uu Vv Ww Xx an elephant Уу Zz


a lemon




17 18 1 Listen, point and say.























Aa

Bb

Cc

Dd

Ee

Ff

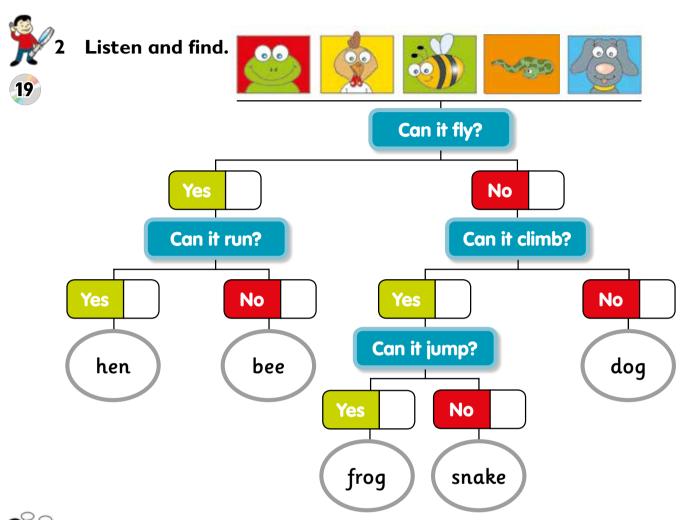
Gg

Hh

Ii

Jj

### It can ...



Ask and answer.



Kk LI Mm Nn Oo Pp Qq Rr Ss Tt Uu Vv Ww

Xx

Уу

Zz

### Food



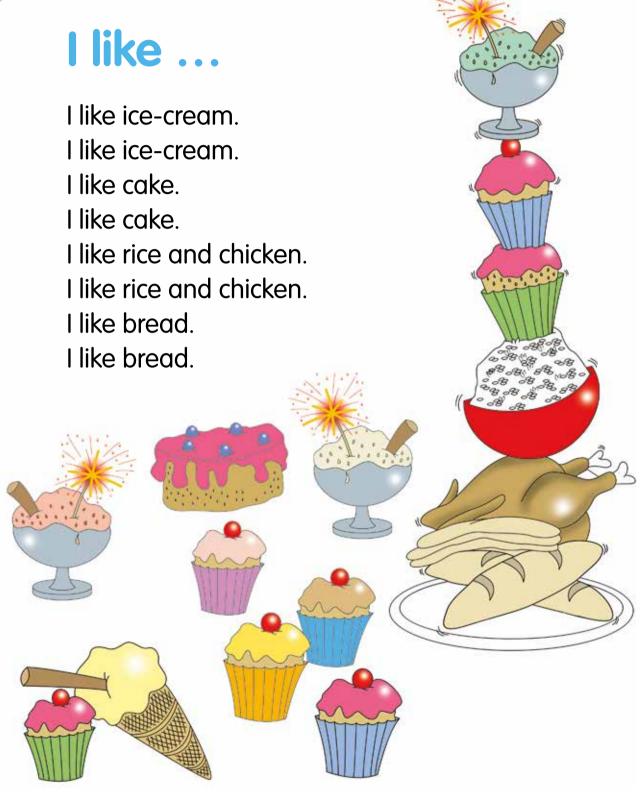
1 Listen, point and say.





### Listen and say the rhyme.

21



Aa Bb Cc Dd Ee Ff Gg Hh Ιi Jj Kk Ш Mm Nn Oo Pp Qq Rr Ss Tt Uu Vv Ww Xx Уу

Zz


## I don't like ...





### Listen and sing the song.

23



Aa Bb Cc Dd Ee Ff Gg Hh Ii Jj Kk П Mm Nn Oo Pp Qq Rr Ss Tt Uu Vv Ww Xx Уу Zz




24

1 Listen, point and say.



#### **Get dressed!**



Aa Bb Cc Dd Ee Ff Gg Hh Ii Jj Kk Ш Mm Nn Oo Pp Qq Rr Ss Tt Uu Vv Ww Xx Уу Zz

# What are they wearing?



Listen, point and say the numbers.


He is wearing ...





#### She is wearing ...







Aa

# A Blue Cap



Bb Cc Dd Ee Ff Gg Hh Ii Jj Kk LI Mm Nn Oo Pp Qq Rr Ss Tt Uu Vv Ww Xx Уу Zz

### **The Clever Crow**



1 Listen, look and read.




















Aa



#### Now I can ...

		V.
	say what I can and can't do.	
•	say the colour of things.	
	name animals.	
	say what animals can and can't do.	
	name food and say what food I like and don't like.	
	name different clothes.	



# Unit 3 At Home

Lesson 1 p.44	dad, mum, sister, baby sister, brother,
and p.45	grandma, grandpa, uncle, aunt
	I love my family and they love me!
Lesson 2 p.46	wardrobe, bin, shelf, lamp, pillow, floor,
and p.47	table, computer, chair, bed, robot,
	trainers, mat, blanket
	There are 4 balls. There is a robot.
Lesson 3 p.48	How many lights are there? Numbers 1–15
and p.49	,
Lesson 4 p.50	I draw / play / read / listen to music /
and p.51	sleep in my room / at school / in the park /
	on the school bus
Lesson 5 p.52	wake up, get dressed, eat breakfast,
and p.53	go to school, eat lunch, watch TV, play
	games, read a book, go to sleep, morning,
	afternoon, night-time, say rhymes,
	close eyes
Lesson 6 p.54	I do my homework. I help Dad. I tidy
and p.55	my room. I play games. I draw pictures.
	I brush my teeth. I wash my face.
	I brush my hair.
Lesson 7 p.56	What's the time? It's 6 o'clock.
and p.57	I wake up at 6 o'clock. I eat breakfast
	at 7 o'clock.
Lesson 8 p.58	Story: find, can't find, toy snake, wardrobe
and p.59	


### Unit 3

#### **At Home**

Lesson 1



28 1 Listen, point and say.




Aa

# I love my family!

Listen and say the rhyme.


29



Bb Cc Dd Ee Ff Gg Hh Ιi Jj Kk Ш Mm Nn Oo Pp Qq Rr Ss Tt Uu Vv Xx Уу Zz

# My Bedroom

30 1 Listen, point and say.





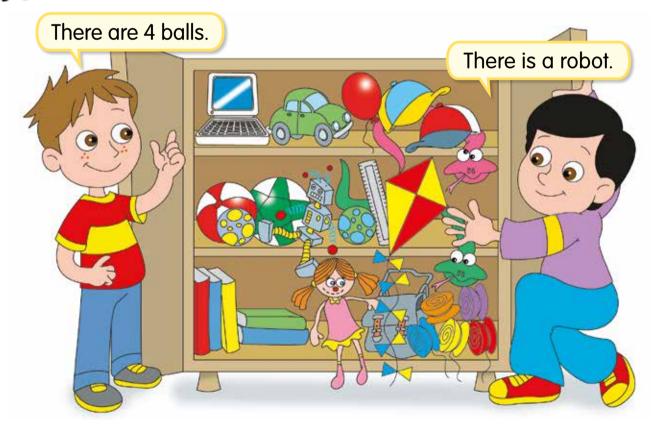
Listen and sing the song.

31 There are 10 bears in the bed





Look, count and say.




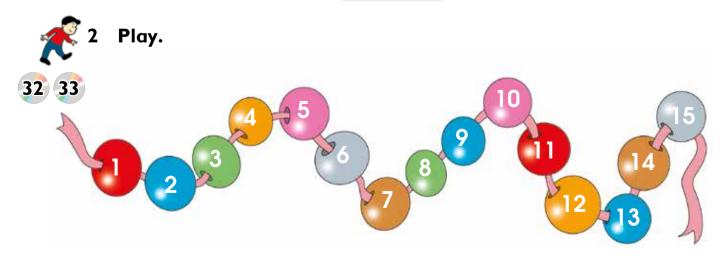
Aa Bb Cc Dd Ee Ff Gg Hh Ii Jj Kk П Mm Nn Oo Pp Rr Ss Tt Uu XxZz

# **Happy Days**



1 Look, count and say.





# **My Presents**



3 Listen and match.











Aa Bb Cc Dd Ee Ff Gg Hh Ιi Jj Kk Ш Mm Nn Oo Pp Qq Rr Ss Tt Uu Vv Ww Xx Уу Zz

## In My Room





2 Look, listen and say.









#### On the Bus



Listen and say the rhyme.

37

#### On the School Bus

I go to school on the school bus.

I sit with my friends on the school bus.


I talk to my friends on the school bus.

I read my books on the school bus.

I play games on the school bus.

It's very good fun on the school bus!

Let's all go on the school bus!



Aa Bb Cc Dd Ee Ff Gg Hh Ti Jj Kk П Mm Nn Oo Pp Qq Rr Ss Tt Uu Xx

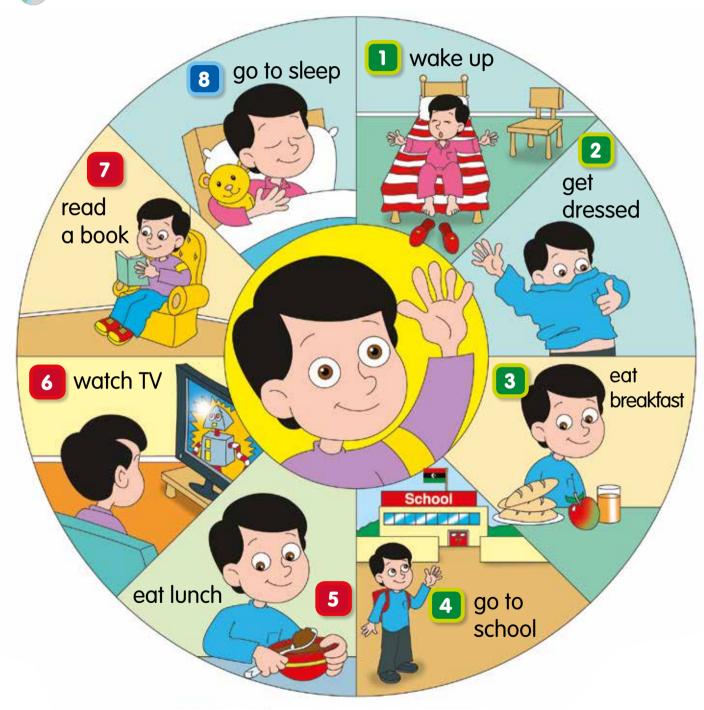
Zz

# My Day



1 Listen and match.

38





#### Listen and say the rhyme.

39

### Reem's Day



It's morning, morning, Wake up, get dressed, Eat breakfast, school bus.





It's night-time, night-time, Brush teeth, wash face, Close eyes, go to sleep.

Aa Bb Cc Dd Ee Ff Gg Hh Ιi Jj Kk П Mm Nn Oo Pp Qq Rr Ss Tt Uu Xx Zz


### **Ben's Afternoon**





Listen, look and read.



















## Reem is sleepy.



2 Listen, look and read.





I brush my teeth.



I wash my face.



I brush my hair.



I go to sleep.



#### 3 Make a book.













Aa Bb Cc Dd Ee Ff Gg Hh Ii Kk П Mm Nn Oo Rr

Ss

Tt


Uu

### What's the time?



Look, listen, point and say.

41



It's 6 o'clock.



It's 8 o'clock.



It's 12 o'clock.



It's 3 o'clock.



It's 7 o'clock.




It's 9 o'clock.

## I wake up at six o'clock.



2 Listen, look and write.



3 Ask and answer.





Aa Bb Cc Dd Ee Ff Gg Hh Ii Kk П Mm Nn Oo Pp Rr Tt Uu

Zz

## Ben's Messy Room



Listen, look and read.

























Aa Bb Cc Dd Ee Ff Gg Hh Ii Jj Kk Ш Mm Nn Oo Pp Qq Rr Ss Tt Uu ۷v Xx Уу

 $\mathbf{Z}_{\mathbf{Z}}$ 

#### Now I can ...

talk about my family.
say the names of things in my bedroom.
count to 20.
talk about what I do in my room.
talk about activities.
say what time it is.



# Unit 4

#### Revision

```
Lesson 1 p.62 under the bed, next to the table, under the chair, in the wardrobe, on the mat, in the bed, on the chair, between the table and the wardrobe

Lesson 2 p.63 He's wearing ... She's wearing ... It's her. It's his grandma.

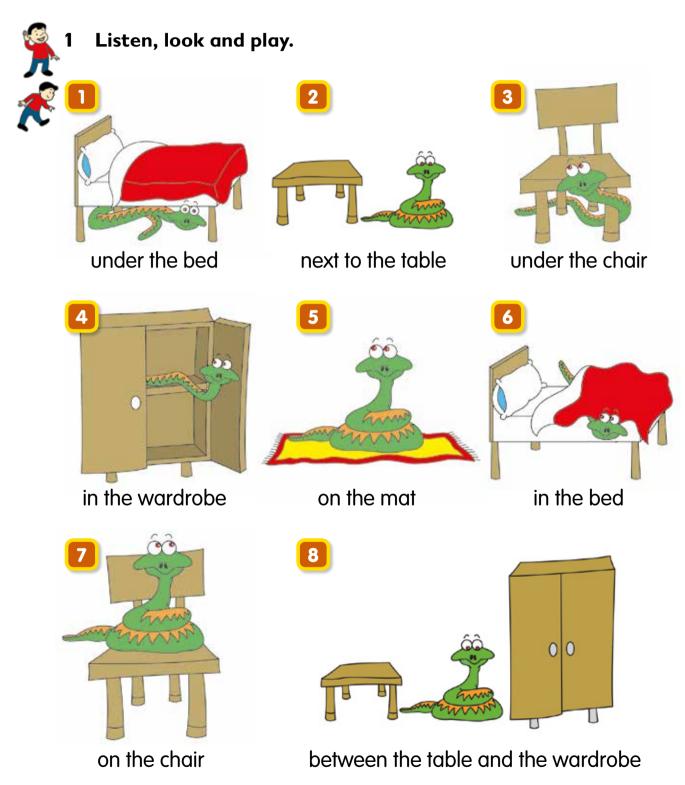
Lesson 3 p.64 What is it? It's a doll. It's a bicycle.

Lesson 4 p.65 He kicked it. He spun it. He headed it. He bounced it.
```

#### Revision

Lesson 1





Aa

Bb

Cc

Dd

Ee

## My Big Family



Listen and find.





2

Ask and answer.



Ff Gg Hh Ιi Jj Kk Ш Mm Nn Oo Pp Qq Rr Ss Tt Uu Vv Ww Xx Уу Zz

### What is it?



Play and say.



Aa

Bb

Cc

Dd

Ee

Ff

Gg

Hh

Ιi

Jj

Kk

LI

Mm

Nn

Oo

Pp

Qq

Rr

Ss

Tt

Uu

Vv

Ww

Xx

Уу

Zz

## Can I play?



#### 1 Listen and look.



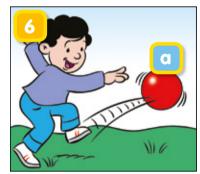






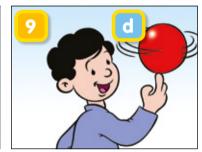




















Look, match and say.

He kicked it.


He spun it.

He headed it.

He bounced it.

#### Now I can ...

say where things are.
talk about families.
remember the names of things and animals.
read a story and say what happened.



# Unit 5

## **Healthy Habits**

Lesson 1 p.68	meat, healthy food, sleep, exercise, wash,
and p.69	brush, drink, This is the way I wash my
	face / brush my teeth / comb my hair /
	go to sleep.
Lesson 2 p.70	Do you wash / go to bed early / eat
and p.71	healthy food / brush your teeth /
ulia p.71	exercise / drink water? Yes, I do.
Lassan 2 m 72	No, I don't. twist, bend, hop, jump
Lesson 3 p.72	cakes, bread, eggs, tomatoes, cheese,
and p.73	apples, chicken, rice
	Do we have any rice? Yes, we do.
	Do we have any chicken? No, we don't.
Lesson 4 p.74	Do you like English? Yes, I do. What's
and p.75	•
	like music? No, I don't. What about you?
Lesson 5 p.76	bedroom, blanket, lamp, beds, mat, bath,
and p.77	shower, bathroom, wardrobe, cooker,
	fridge, table, kitchen, sofa, armchair, TV,
	living room, basin, toilet, garden
Lesson 6 p.78	Talk about your house. My house has
and p.79	a living room and a kitchen. It has a
	bathroom and three bedrooms.
Lesson 7 p.80	triangle, square, circle, rectangle
and p.81	How many triangles are there?
_	There are 11. What is it? It's a
Lesson 8 p.82	Story: unhealthy, friends, race, runners,
and p.83	help, exercise plan, won
•	•

### Unit 5

### **Healthy Habits**

Lesson 1



48 49 1 Listen and match.





Listen and say the rhyme.

# 50 This is the way ...



This is the way I brush my teeth.



This is the way I wash my face.



This is the way I comb my hair.



This is the way I go to sleep.

Aa Bb

Cc

Dd

Ee Ff

Gg Hh

Ιi Jj Kk

П Mm

Nn Oo

Pp Qq

Rr

Ss Tt

Uu


Vv

Ww

Xx Уу

Zz

# Are you healthy?



Aa

Bb

Cc

Dd

Ee

Ff

Gg

Hh

Ιi

Jj

Kk

П

Mm

Nn

Oo

Pp

Qq

Rr

Ss

Tt

Uu

Vv

Ww

Xx

#### **Exercise**



Read and do.











twist

bend

hop

jump



Say and do.



#### Exercise Plan

- 2 hops
- 4 twists
- 6 bends

2

#### Exercise Plan

- 7 hops
- 9 twists
- 10 jumps



3

#### Exercise Plan

- 7 jumps
- 9 bends
- 8 hops

4

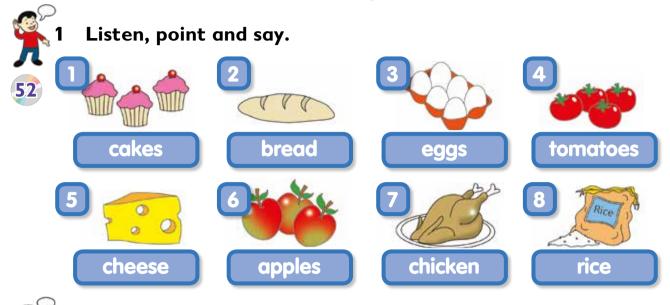
#### Exercise Plan

- 2 bends
- 5 twists
- 6 hops

у<sub>у</sub> Zz

53

### Do we have any?



2 Listen, look and say.







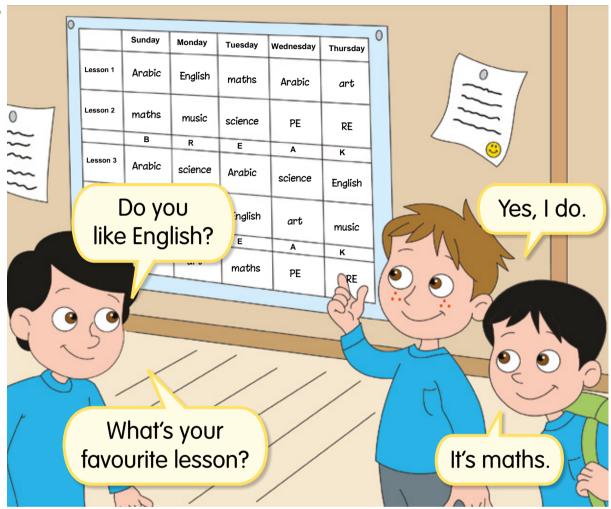
Aa Bb Cc Dd Ee Ff Gg Hh Ii Jj Kk LĪ Mm Nn Oo Pp Qq Rr Ss Tt Uu Vv Ww Xx Уу

# At My School

Listen, look and say.










Ask and answer.



### My Favourite Lesson



Listen and sing the song.



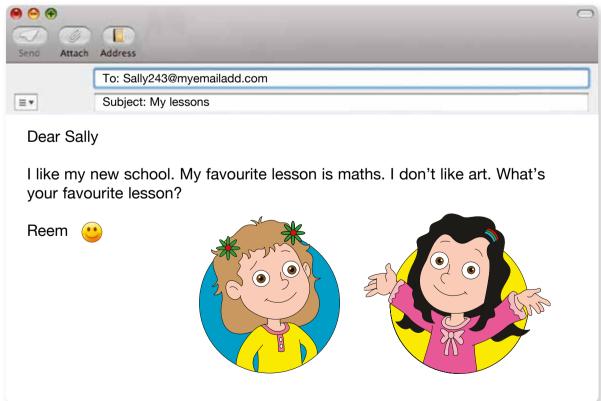
### I like my lessons.

I like school.
I like my lessons, too.
I like school.
What about you?

English, science, maths, PE.
These are the lessons that we do.
Arabic, music, art, RE.
I like maths. What about you?



#### 4 Read Reem's email.



Aa Bb Cc Dd Fe Ff Gg Hh Ti Jj Kk П Mm Nn Oo Pp Qq Rr Ss T<sub>t</sub>

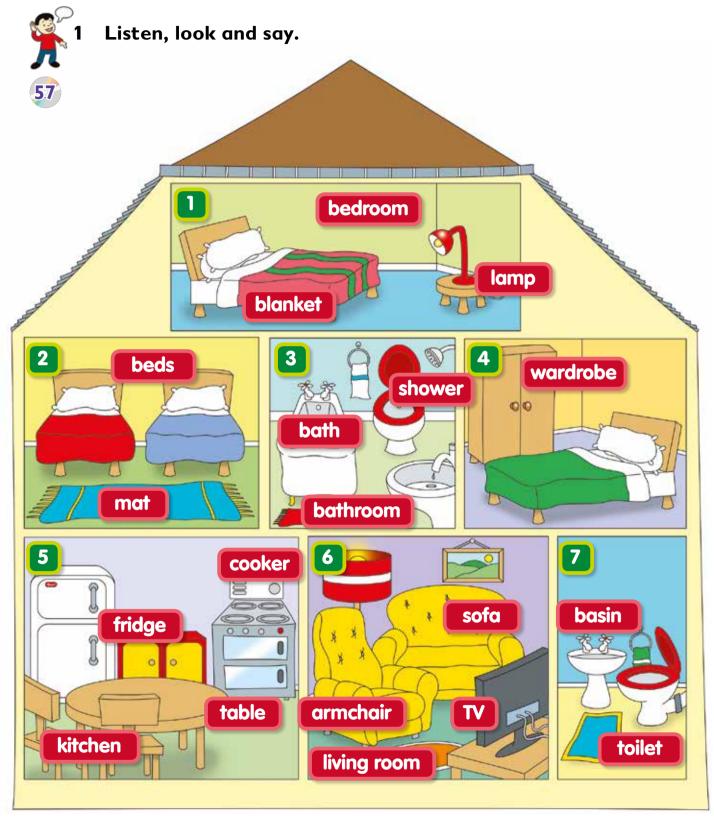
Uu

Ww

Xx

Уу

# My House




# In My Garden ...



Listen and sing the song.

# 58

#### There's a bear in my garden!



There's a bear in my garden! It's looking at me.

There's a boat in my garden! It's behind the tree.

There are frogs in my garden! They're hopping you see.



It's a tree in my garden!
It isn't a bear.

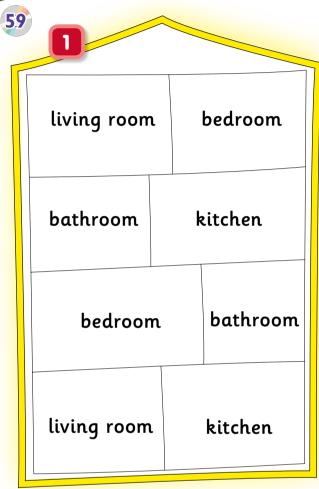
It's a slide in my garden! It isn't a boat.


They are balls in my garden! There aren't any frogs.

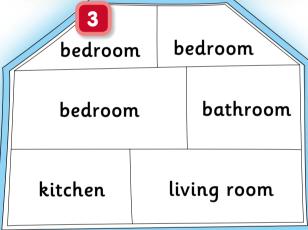
Aa Bb Cc Dd Ee Ff Gg Hh Ιi Jj Kk П Mm Nn Oo Pp Qq Rr Ss Tt. Uu Vv Ww Xx Уу

# How many rooms?

Listen and find the house.









Talk about your house.

Talk about your house.



My house has a living room and a kitchen. It has a bathroom and 3 bedrooms.



Aa

### What is it?

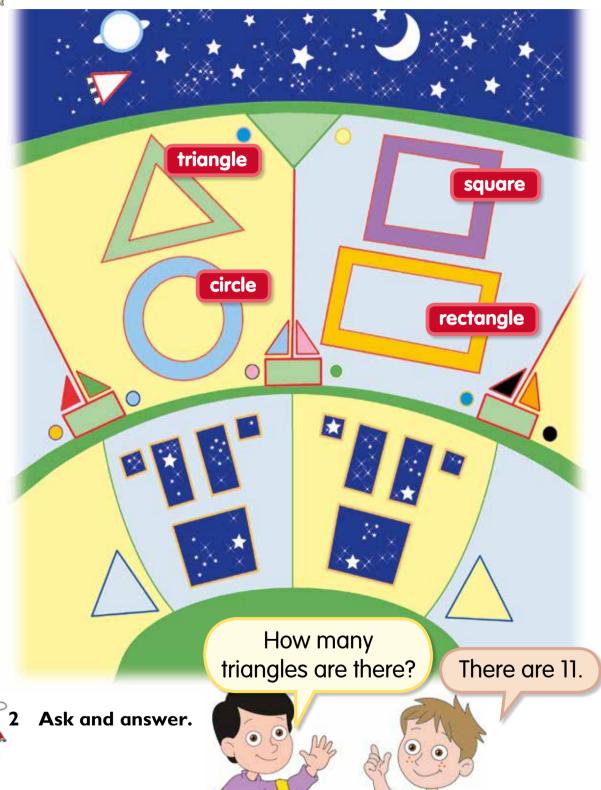




Bb Cc Dd Ee Ff Gg Hh Ii Jj Kk LI Mm Nn Oo Pp Qq Rr Ss Tt Uu Vv Ww Xx Уу

### I Like Maths

21 Listen and count.





Aa

#### Look, say and write.









What is it?

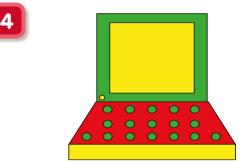
It's



What is it?



What is it?



What is it?



#### Count and write how many.



	circles	squares	triangles	rectangles
house				
car				
bike				
computer				


#### Roland's Race



Listen, look and read.





















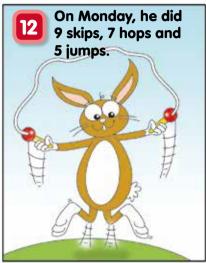





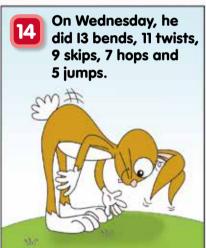






















Aa Bb Cc Dd Ee Ff Gg Hh Ιi Jj Kk П Mm Nn Oo Pp Qq Rr Ss Tt Uu ۷v Ww Xx Уу Zz

#### Now I can ...

 talk about health and healthy habits. answer questions about being healthy. say words for exercise. ask and answer about what food we have. • talk about school lessons. talk about my house. talk about shapes.



# Unit 6 Around Town

**Lesson 1** p.86 school, park, hospital, supermarket, bakery, and p.87 library, Look left. Look right. safe, cross **Lesson 2** p.88 This is my town. There is a supermarket and p.89 and a bakery, but there isn't a library. turn left, turn right, Where is the ...? Lesson 3 p.90 truck, motorbike, boat, car, plane, bike, and p.91 train, bus, I go to school by car / bus / bike / train / plane. I go to school on foot. **Lesson 4** p.92 How tall is the rabbit? It's 38 cm. and p.93 garden pond, hungry, ate **Lesson 5** p.94 light, flower, plant, seed, seeds, watering and p.95 can, soil, water, ground, round, rain, shower Lesson 6 p.96 First, the seed grows a root. Then it and p.97 grows a shoot. Next, it grows some leaves. After that, it grows a stem. Then it grows a bud. Finally, it grows a flower. farmer, Who is behind the farmer? The boy! Yes. Who is in front of the cat? The dog. Yes. **Lesson 7** p.98 clean up the park, pick up the litter, and p.99 empty the bins, cut the grass, sweep up the glass bottles, water the flowers **Lesson 8** p.100 Story: grasshopper, relaxing, carrying, and p.101 working hard, collecting food, winter, beautiful, plenty of food, nothing, too busy, shared


### Unit 6

#### **Around Town**

Lesson 1




63 1 Listen, point and say.



Aa

### **Cross the Road**



Bb Cc Dd Ee Ff Gg Hh Ιi Jj Kk П Mm Nn Oo Pp Qq Rr Ss Tt Uu Vv Ww Xx Уу Zz

### Where is the bakery?



Aa

Bb

Cc

Dd

Ee

Ff

Gg

Hh

Ιi

Jj

Kk

П

Mm

Nn

Oo

Pp

Qq

Rr

Ss

Tt

Uu

Vv

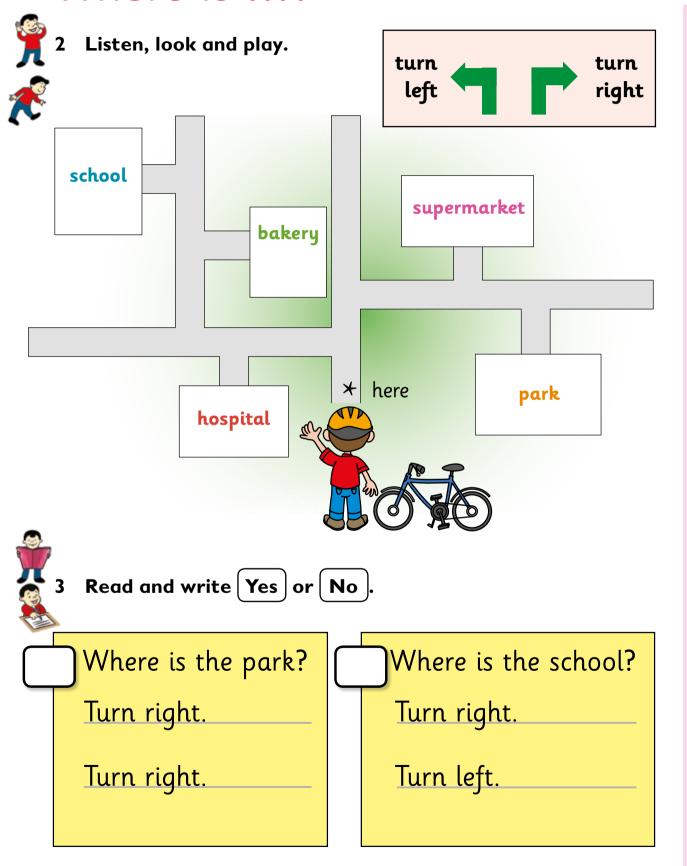
Ww

Xx

Уу

Zz

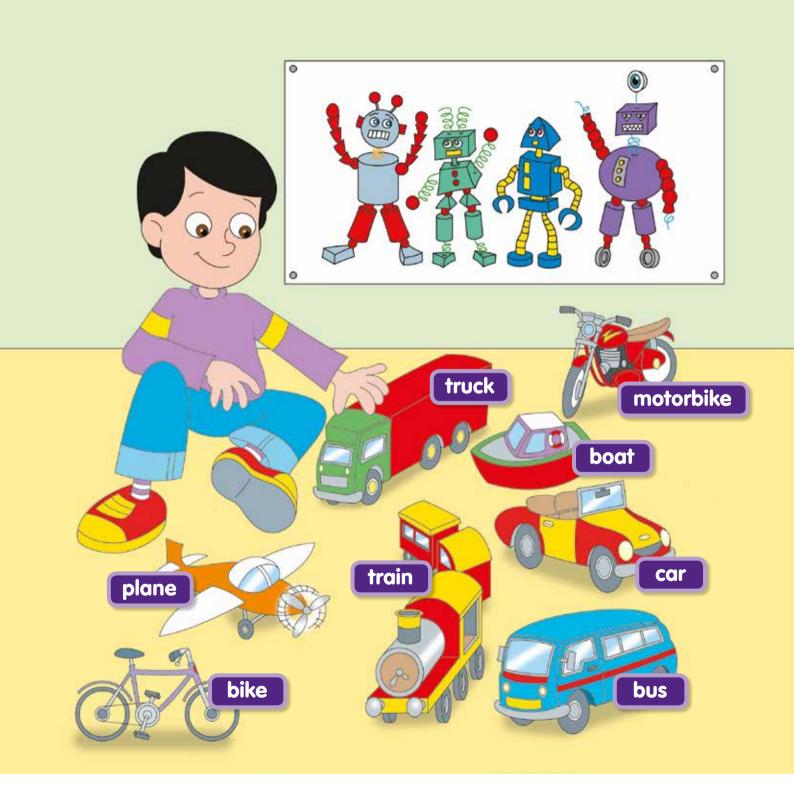
#### Where is ...?



Let's go!



Listen, point and say.



### How do you go to school?



Listen, look and say.



I go to school by car.

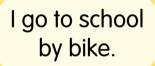
I go to school by bus.





I go to school on foot.







I go to school by train.

I go to school by plane.





Aa Bb Cc Dd Ee Ff Gg Hh Ii Jj Kk П Mm Nn Oo Pp Qq Rr Ss Tt

Uu

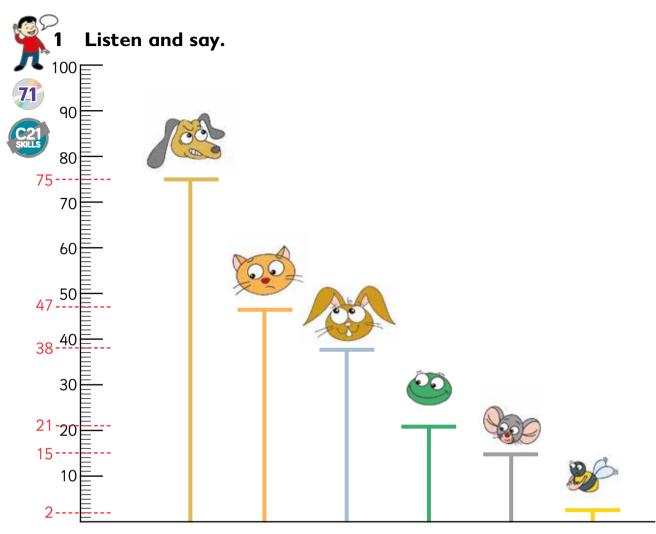
Vv

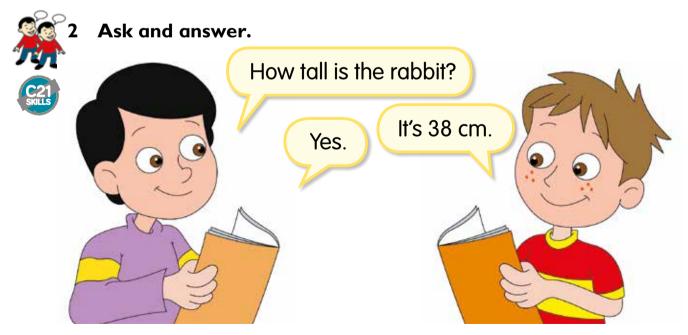
Ww

Xx

Уу

### How tall?





Aa

Bb

Cc

Dd

### Mr Brown's Pond



Listen, look and say.

Mr Brown has 100 fish in his garden pond. On Sunday, Suki, a large black and white cat, saw the pond and saw the fish too. Suki was hungry. First, she ate 8 fish!

How many fish are in the pond now?

On Monday, Suki ate 11 fish.

On Tuesday, Suki ate 9 fish.

On Wednesday, Suki ate 4 fish.






)n	Thursday	, Suki	ate	15	fish.	

92

On Friday, Suki ate 13 fish.

On Saturday, Suki ate 6 fish.

It's Sunday again. Now Mr Brown has a big dog! There are still 34 fish in the pond!



Fe Ff Gg Hh Ti Jj Kk П Mm Nn Oo Pp Qq Rr Ss Tt. Uu Vv  $\mathsf{Ww}$ XxУу

Zz

34

# **Growing a Plant**



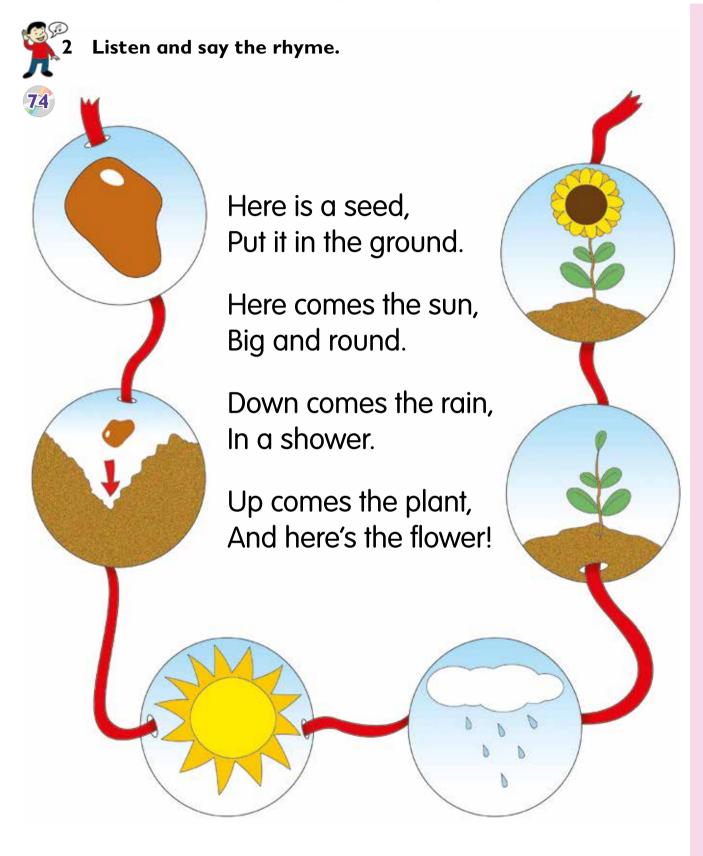
Look, point and say.







### Here is a seed.




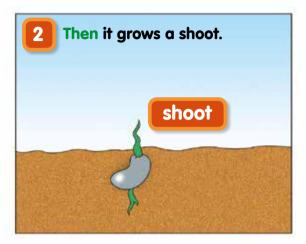
Aa Bb Cc Dd Ee Ff Gg Hh Ιi Jj Kk П Mm Nn Oo Pp Qq Rr Ss Tt Uu Vv Ww Xx Уу

### **A Little Seed**

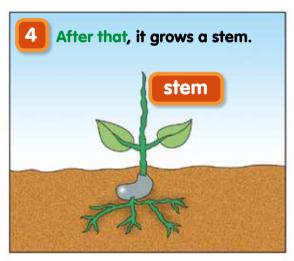


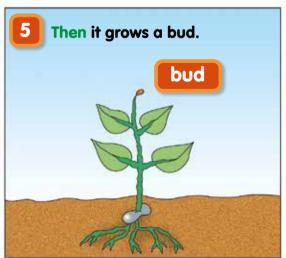
1 Listen, look and read.













### Who is it?




Aa Bb Cc Dd Ee Ff Gg Hh Ιi Jj Kk LI Mm Nn Oo Pp Qq Rr Ss Tt Uu Vv Ww Xx Уу

# Clean up the park!



Listen, look and read.





- They pick up the litter.
- They empty the bins.
- They cut the grass.
- They sweep up the glass bottles.
- They water the flowers.



Aa Bb Cc Dd Ee Ff Gg Hh Ii Jj Kk П Mm Nn Oo Pp Qq Rr Ss Tt Uu Vv Ww Xx Уу Zz

# The Ant and the Grasshopper





1 Listen, look and read.




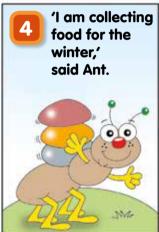







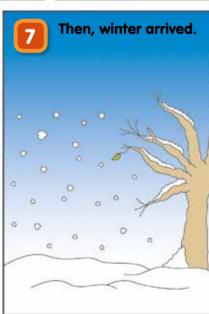



























Aa Bb Cc Dd Ee Ff Gg Hh Ιi Jj Kk LI Mm Nn Oo Pp Qq Rr Ss Tt Uu

Ww

Xx

Уу

#### Now I can ...

•	talk about my town.	
•	say how I got to school.	
•	say how tall something is.	
•	talk about seeds and plants.	
•	talk about how plants grow.	
•	talk about how to keep the park clean.	



# Unit 7 At the Shop

```
Lesson 1 p.104 loaf of bread, bunch of carrots, can of
      and p.105 lemonade, bottle of water, bag of rice,
                 tin of beans, box of eggs
                 Can I have some cheese, please? Sorry,
                 I don't have any. What else do you want?
Lesson 2 p.106 What do you want? Can I have 2 tins
      and p.107 of beans, please? Can I have some rice,
                 please? Yes, here you are. I bought a
                 box of eggs / some carrots / a bottle
                 of water / a can of lemonade.
Lesson 3 p.108 It's small and quiet. It can swim. It eats
      and p.109 fish and mice. It likes to sleep! It can talk.
                 It is blue and yellow. It eats carrots.
Lesson 4 p.110 parrot, monkey, crocodile, lion,
      and p.111 elephant, shark
Lesson 5 p.112 Who am I?
      and p.113
Lesson 6 p.114 What are you doing? I'm writing to
      and p.115 you. He's skipping. They're playing
                 football. She's writing. He's running.
                 They're watching TV. She's walking.
                 They're swimming.
Lesson 7 p.116 It's hot. I'm thirsty. Look at me. I'm
      and p.117 taking a photo. It's cold and snowy.
                 It's hot and sunny. It's windy. It's cloudy
                 and rainy.
Lesson 8 p.118 Story: store, shopping list, lost,
      and p.119 remembered, mice, zoo, pleased
```

### Unit 7

### At the Shop

Lesson 1



79

1 Listen, point and say.



Aa

# Cheese, please!



**Listen and sing the song.** 

Cheese, please, cheese, please, Can I have some cheese, please? Sorry, I don't have any. What else do you want?


Beans, please, beans, please, Can I have some beans, please? Sorry, I don't have any. What else do you want?

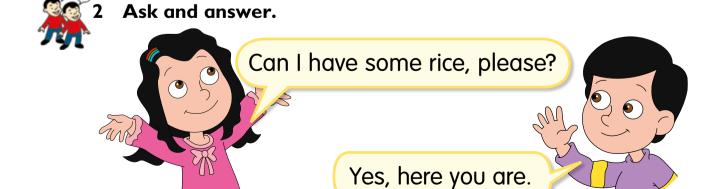
Jeans, please, jeans, please, Can I have some jeans, please? Yes, I do have lots of jeans. What size do you want?



Bb Cc Dd Fe Ff Gg Hh Ti Jj Kk П Mm Nn Oo Pp Qq Rr Ss Tt. Uu Vv  $\mathsf{Ww}$ Xx Уу Zz

# At the Supermarket





Aa

Bb

Cc

Dd

Ee

Ff



#### Listen, point and say.





### A Pet for Ben



### Read about Ben.

- Ben lives with his mum and dad.
- He has a small bedroom.
- He goes to school.
- He does his homework in his bedroom.






#### 2 Listen, match and write the number.



- It's small and quiet. It can swim.
- 2 It eats fish and mice. It likes to sleep!
- It can talk. It is blue and yellow.
- 4 It's small and quiet. It eats carrots.

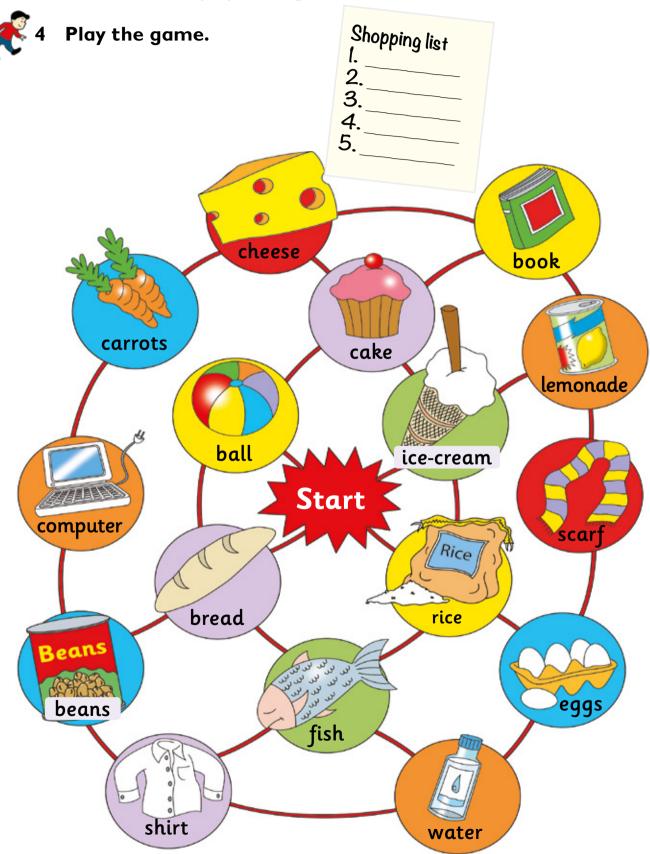




What's a good pet for Ben?

Aa

# The Shopping List Game



Bb Co Dd Ee Ff Gg Hh Ii Jj Kk Mm Nn Oo Pp Qq Rr Ss Tt Uu Vv Ww Xx Уу

Zz



# Wild World

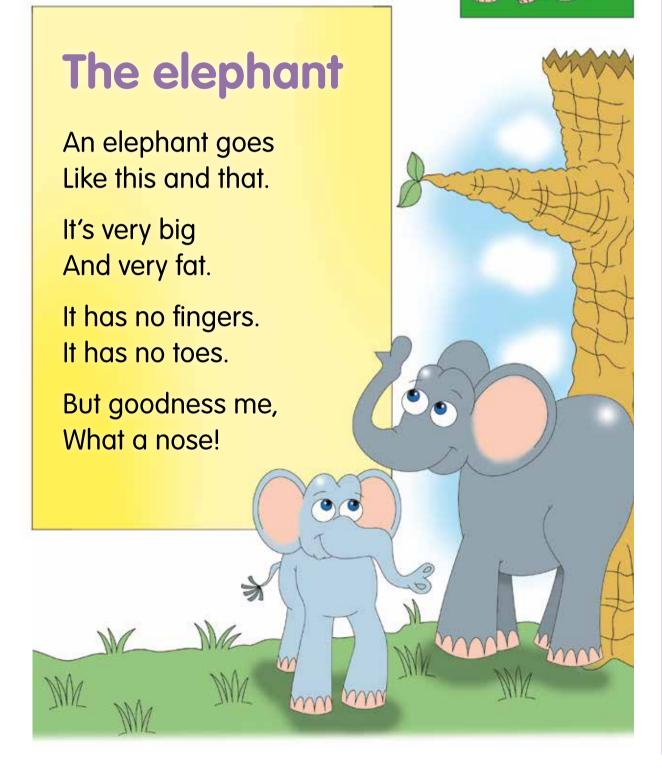
85

1 Listen and find.



86

Listen and say the rhyme.




Aa Bb Cc Dd Ee Ff Gg Hh Ii Jj Kk П Mm Nn Oo Pp Qq Rr Ss Tt Uu Vv Ww Xx Уу Zz

## Who am I?

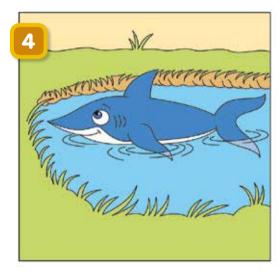



Listen, look and say.

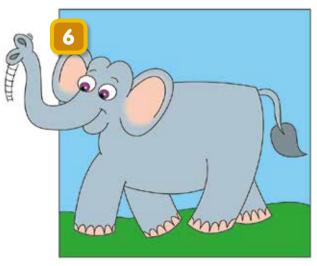












# I'm singing!






















# I'm playing ...

八

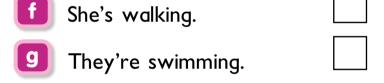
Listen, match and write the number.



a	He's skipping.	

a	He's skipping.
b	They're playing football
C	She's writing.

	He's running.	
e	They're watching TV.	
	,	

















Aa

Bb

Cc

Dd

Fe

Ff

Gg

Hh

Ti

Jj

Kk

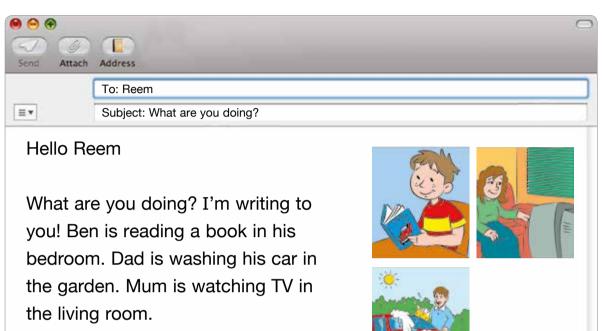
# What are you doing?



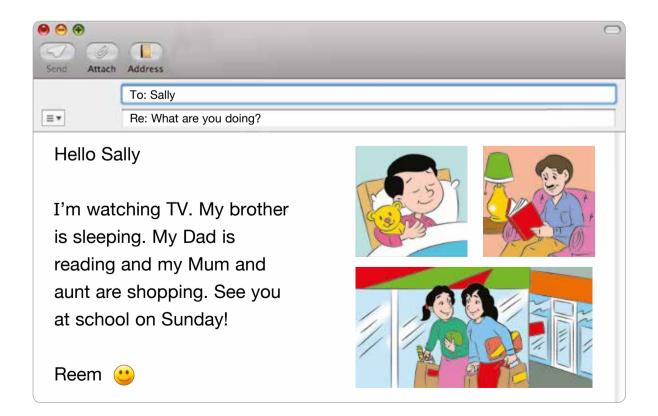
2 Listen, look and read.







Sally <u>e</u>



Уу

Zz

# On Holiday



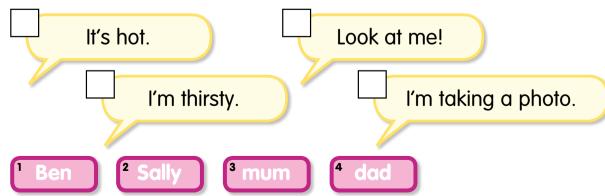
#### 1 Listen and point.







#### 2 Match. Who is saying ...?



Aa

Bb

Cc

Dd

Ee

Ff

Gg

Hh

Ιi

Jj

Kk

Mm

Nn

Oo

Pp

Qq

Rr

Ss

Tt

Uu

٧v

Ww

Xx

Уу

Zz

### It's cold!



#### 3 Listen, point and say.













#### Read and match.



It's cold and snowy.

It's hot and sunny.

It's windy.

It's cloudy and rainy.

# The Shopping List



1 Listen, look and read.




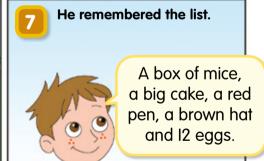











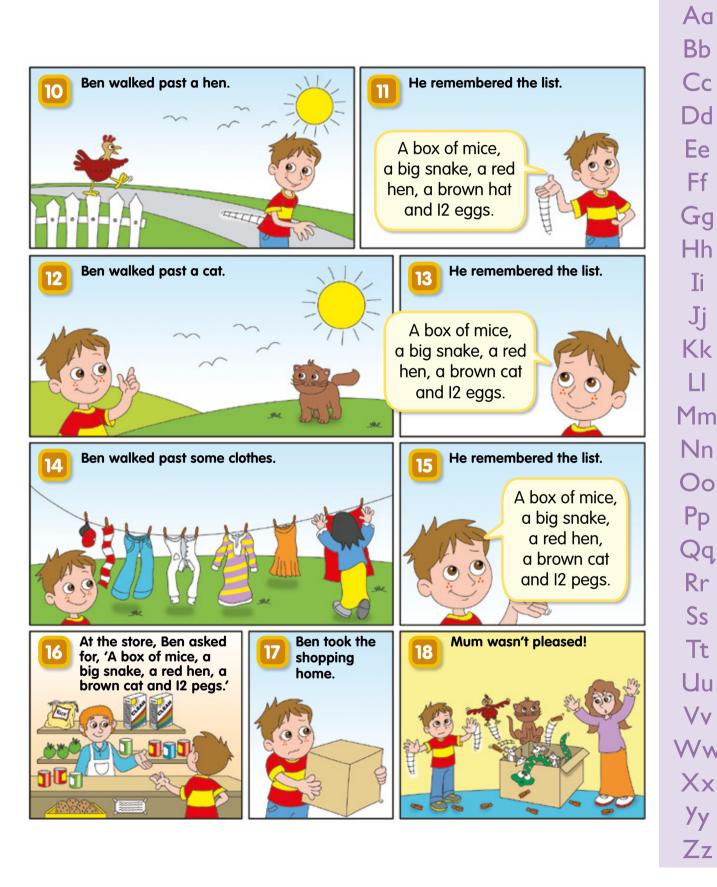


He remembered the list.



A box of mice, a big snake, a red pen, a brown hat and I2 eggs.





### Now I can ...

		7
•	talk about shopping.	
•	ask for things at the shop.	
•	say what I bought.	
•	talk about pets and wild animals.	
•	say what people are doing.	
•	say what I am doing.	
	talk about pictures	



# Unit 8 Revision

```
Lesson 1 p.122 What's she doing?
She's doing a puzzle.
Lesson 2 p.123 Find the difference.
Lesson 3 p.124 At the Zoo
Lesson 4 p.125 Story: The Greedy King
```

### Revision

Lesson 1

# At Home



Listen, point and say.







Ask and answer.





### Picture A or B?



#### Listen, find and tick. $\checkmark$

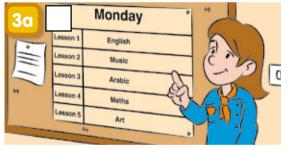
98

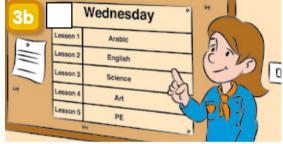


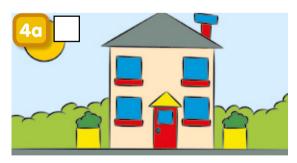


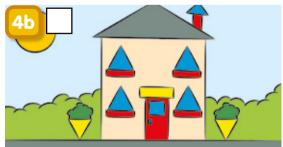

















Aa Bb Cc Dd Ee Ff Gg Hh Ii Jj Kk LI Mm Nn Oo Pp Qq Rr Ss Tt Uu Vv Ww Xx Уу

Zz

### At the Zoo



#### Listen and look.





#### Read, match and write.

children are at the 2 . It's 3 today. We can see Ali and his friends Kamal and Dan. They are 4 at the lions. Huda is at the elephant 5 giving the elephant a 7 . The monkeys She 6

in the tree and smiling at the children. Everyone are 8 is happy at the zoo!

- four / five
- zoo / park
- cold / hot
- talking / looking

- bedroom / garden
- 6 is / are
- 7 carrot / banana
- sitting / sleeping

Aa

Bb

Cc

Dd

Ee

Ff

Gg

Hh

Ιi

Jj

Kk

LI

Mm

Nn

Oo

Pp

Qq

Rr

Ss

Tt

Uu

۷v

Ww

Xx

Уу

Zz

# The Greedy King



#### 1 Listen and look.







































2 Read and match.



### **Picture Dictionary**





bathroom





armchair

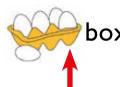




bottle

















bench



breakfast



bath



















can of lemonade classroom can of









cloudy





card









cooker 📑









fridge







frog













gold



ear





grasshopper















head





marker





lesson





hospital



library





king



lights



mouth

























puzzle



park keeper





rainy































sofa





slide



square





smartphone

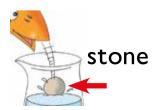


stem





snake





sunny



towel



T-shirt





train



wardrobe



tin

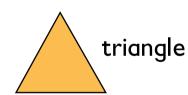


trainers



windy







tongue



trousers





### **Action Verbs**



bend



get dressed



brush



go to bed



comb



hop



cycle



jump



draw



kick



exercise



run



skip



wake up



sleep



wash



swim



watch



twist

### **School Subjects**



Arabic



maths



art



music



English



PE



homework



RE

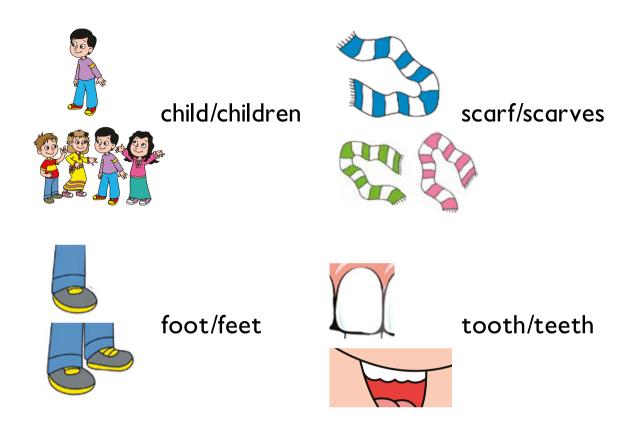


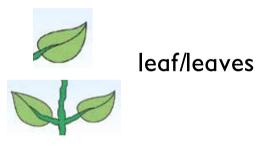
lesson




science

### **Irregular Plurals**







English for Libya Primary 3 has been specially developed for pupils in Primary Grade 3.

Components of English for Libya Primary 3

- Pupil's Book
- Activity Book
- Teacher's Book
- Audio
- Teacher Resources

The Pupil's Book presents new language and provides opportunities to practise English using a variety of reading and listening materials, including conversations, rhymes, stories and songs. It also contains a Picture dictionary of key vocabulary for each unit.

The Activity Book contains stimulating activities to consolidate learning and to practise reading and writing. Progressive handwriting exercises are designed to give pupils confidence and to prepare them for the beginning of independent writing. There are word cards that pupils can cut out and use at home.

The Teacher's Book contains an introduction with practical advice and procedures for using the course effectively. The underlying methodology is explained, and the teaching techniques used in the course are highlighted. Step-by-step procedures for individual lessons provide a solid framework for lesson preparation. Appendices at the end of the book provide essential reference for the teacher.

The Audio contains recordings of all the conversations, rhymes, stories and songs.

Teacher Resources accompanying the course comprise posters, picture cards and word cards. These can be used by the teacher to provide a more personalized set of materials for stimulating classroom interaction.

لمصادر تعليميَّة إضافيَّة يرجى زيارة الموقع For more resources, visit: www.englishforlibya.com

«عزيزي التلميذ محافظتك على الكتاب المدرسي قيمة حضارية»

