

English for Libya Primary 4 Activity Book State of Libya Ministry of Education Curricula and Educational Research Centre

Published by Garnet Publishing Ltd. 8 Southern Court, South Street, Reading RG1 4QS, UK

First edition, copyright © 2018 Garnet Publishing Ltd.

The right of the authors to be identified as authors of this work has been asserted by them in accordance with the Copyright, Designs and Patents Act 1988.

All rights reserved. No part of this publication may be reproduced, stored in a retrieval system, or transmitted in any form or by any means, electronic, mechanical, photocopying, recording, or otherwise, without the prior written permission of the C.E.R.C (Libya). Any person who does any unauthorized act in relation to this publication may be liable to criminal prosecution and civil claims for damages.

إ**شراف**: لجنة من مركز المناهج التعليميّة والبحوث التربويّة

## CONTENTS

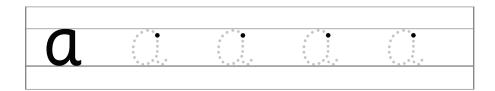
Unit 1 At School 4
Unit 2 At the Park
<b>Unit 3</b> At Home
Unit 4 Revision
Unit 5 Healthy Habits
Unit 6 Around Town
<b>Unit 7</b> At the Shop 104
<b>Unit 8</b> Revision
Spelling Tests
Picture/Word Cards 125
Game Circles




# **At School**

### Lesson 1







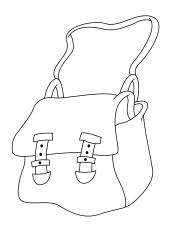


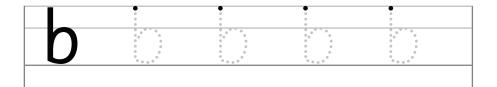





## 2 Write.












جميع الحقوق محفوظة لـ مركز المناهج التعليمية والبحوث التربوية ـ ليبيا

### Unit 1 At School


Lesson 1



### 5 Look and circle.

































Sallu

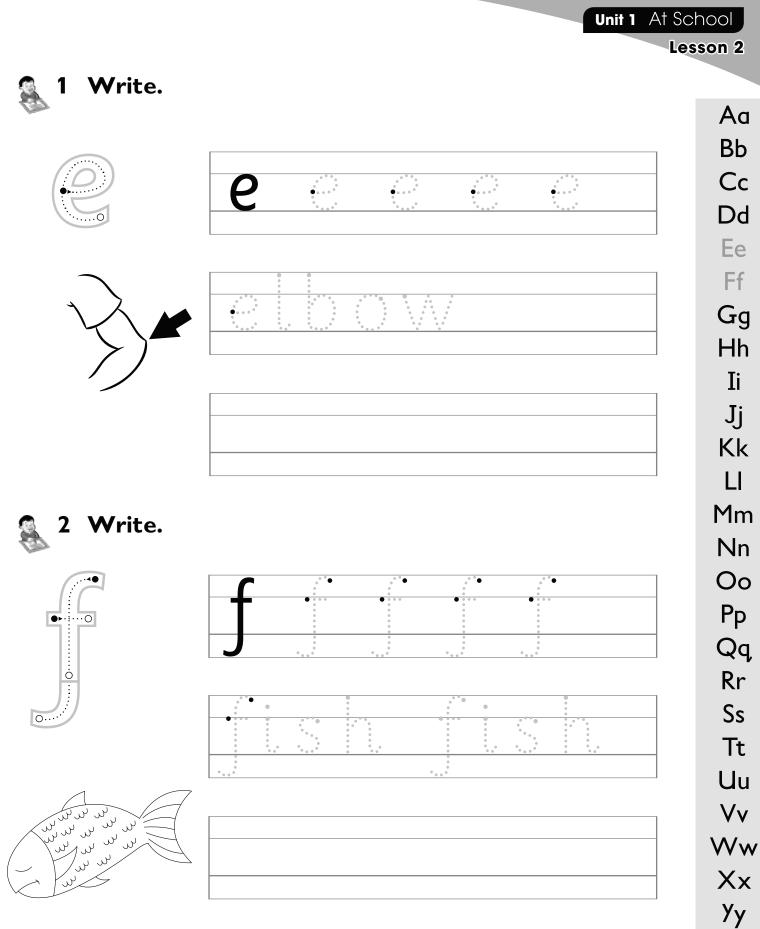
Omor








## Omar Amar

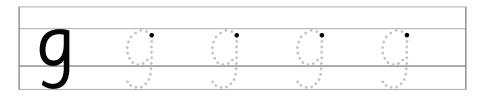


Zz















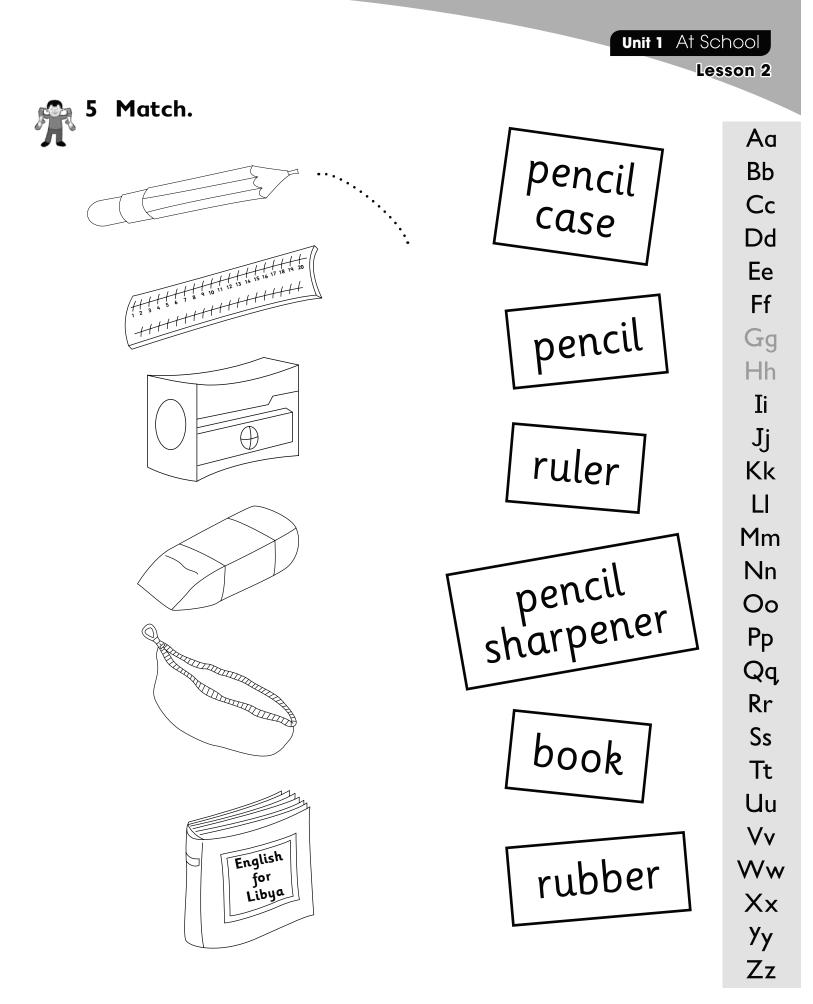



















Aa Bb Cc Dd Ee Ff Gg Hh Ii Jj Kk LI Mm Nn Oo Рр Qq Rr Ss Tt Uu Vv Ww Xx Уу Zz

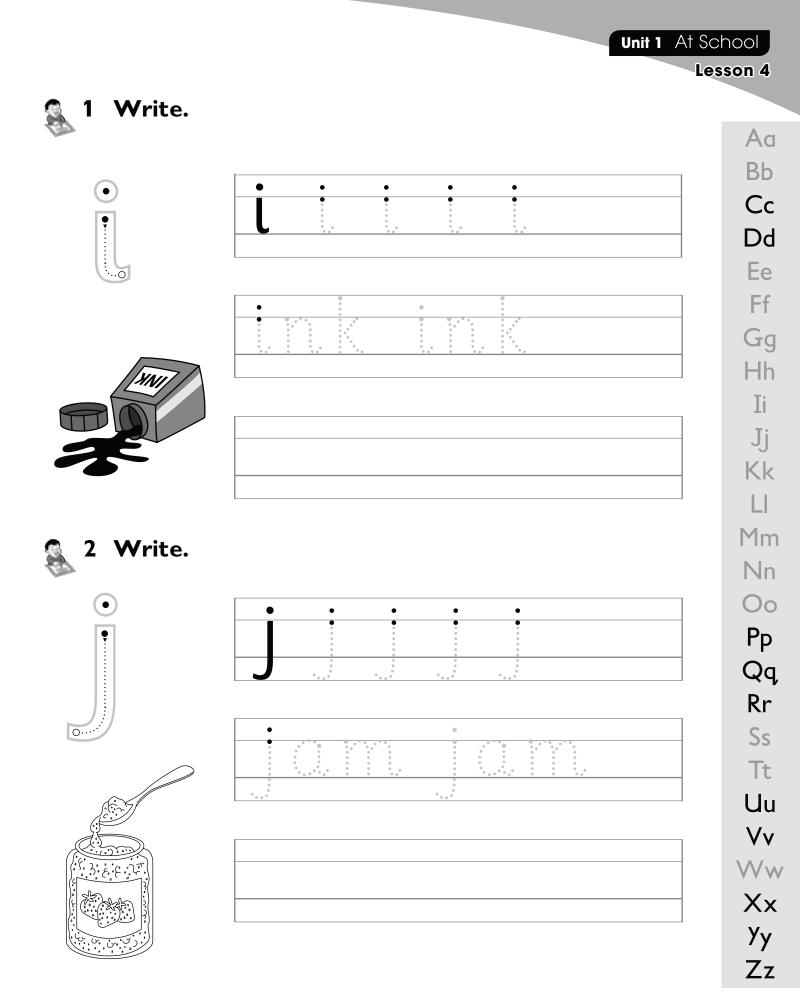
Unit 1 At School






3 Spell and write.

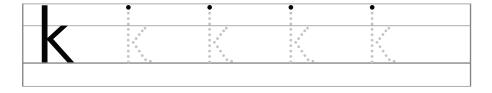


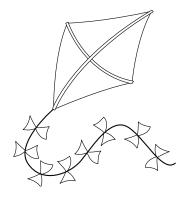


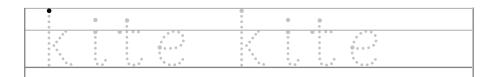


3 Write.














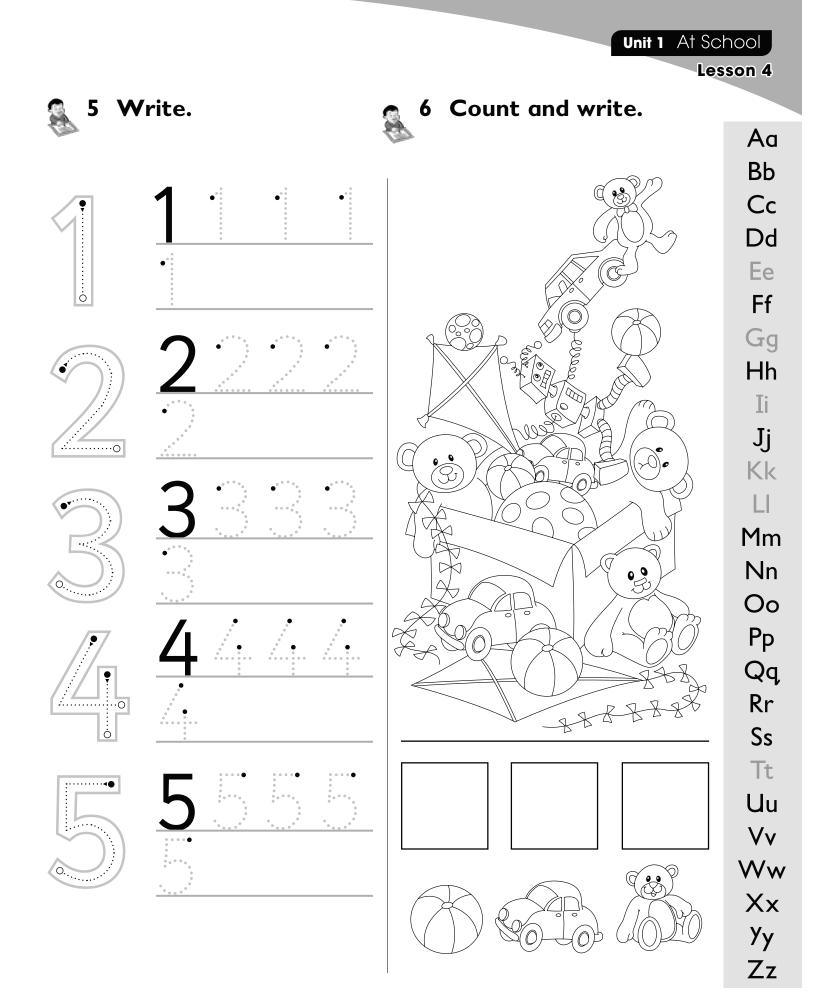





0 0 0 0	
0 0 0 0	



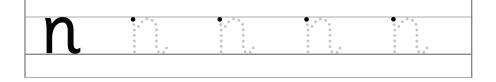


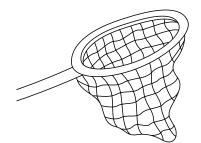











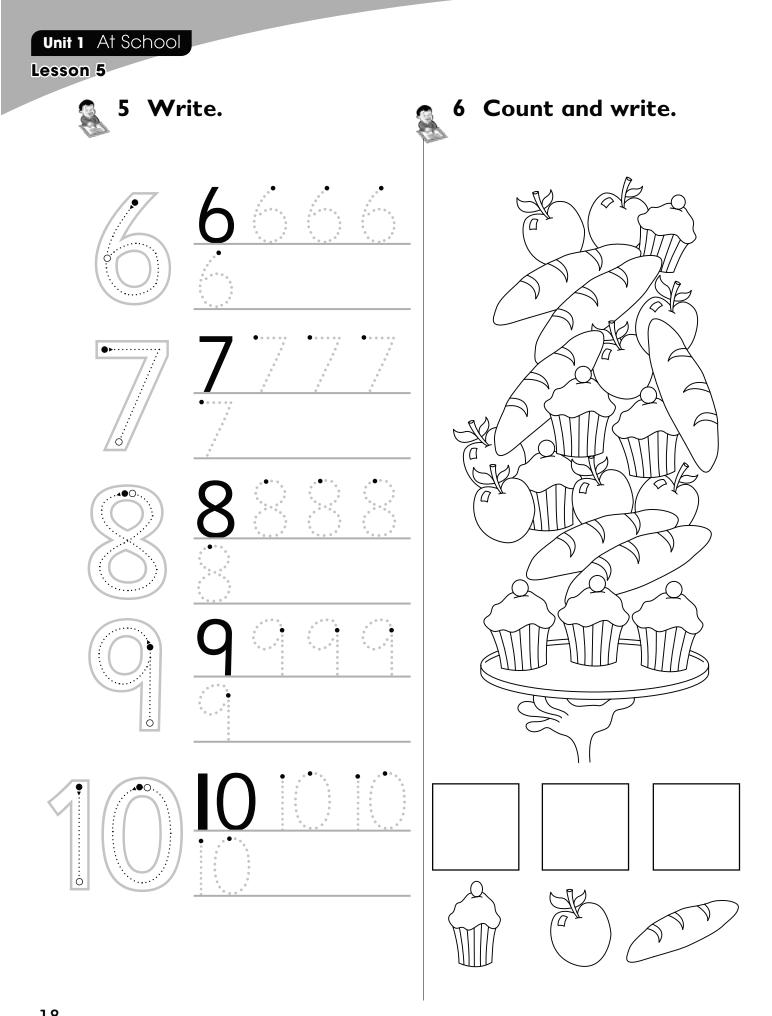


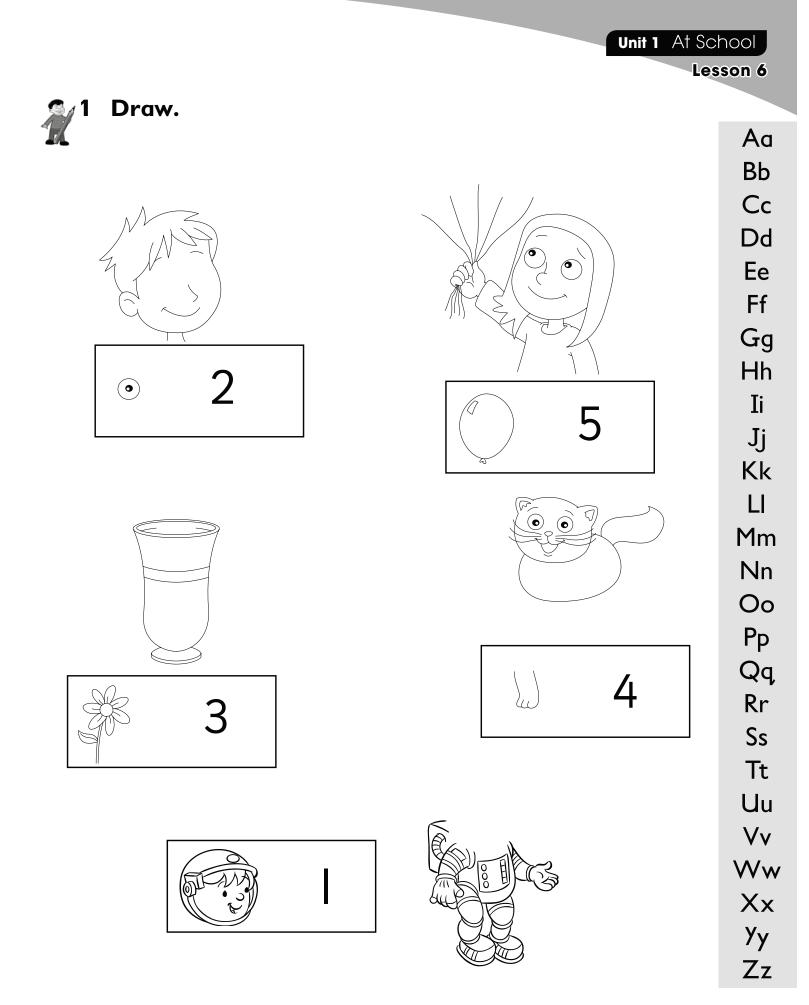
•	•
•	0
• • • • • • • • • • • • • • • • • • • •	
• • • • • •	

		- 1
		- 1
		-
		- 1
		- 1
		- 1
		- 1
		- 1
		-
		- 1
		- 1
		- 1



Zz

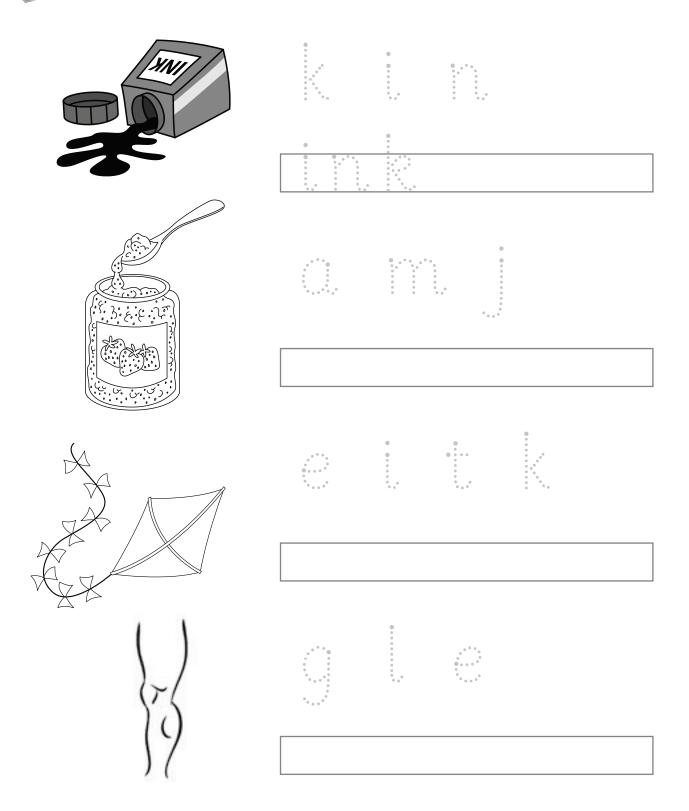


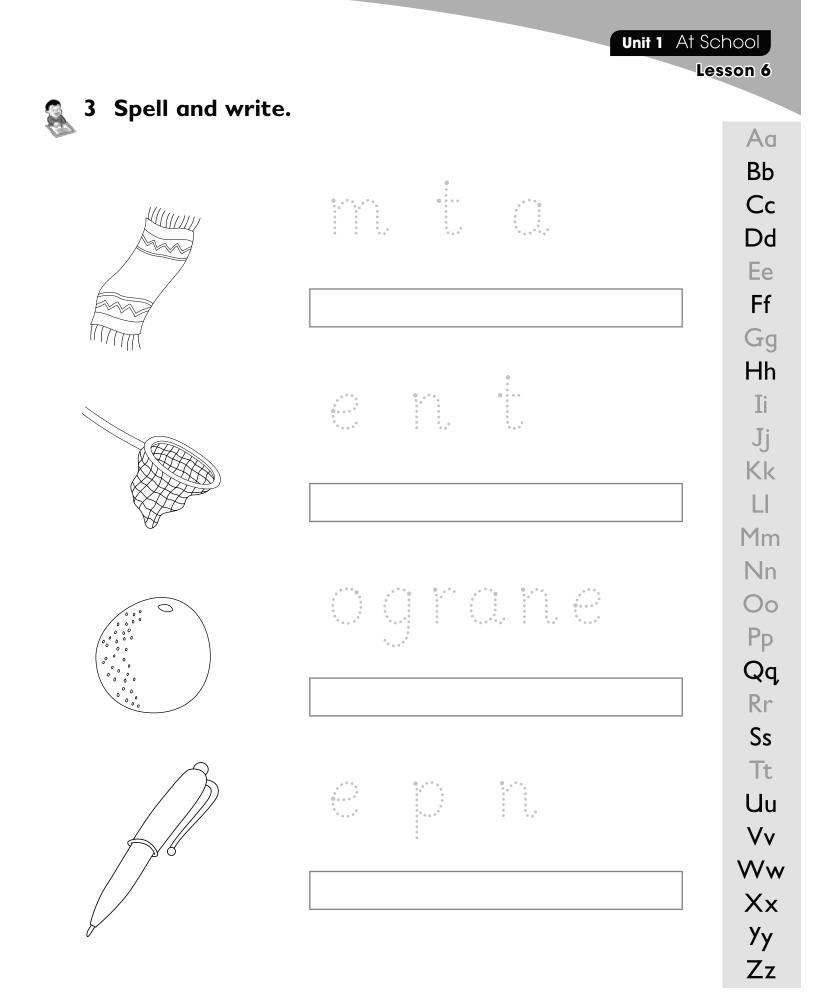







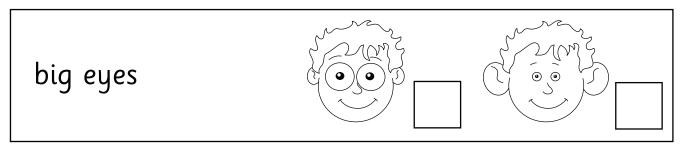
2 Spell and write.









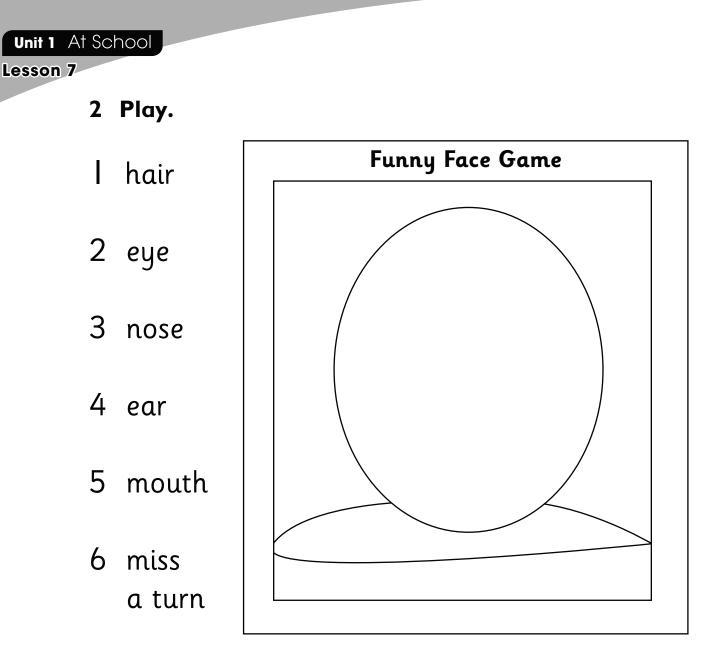


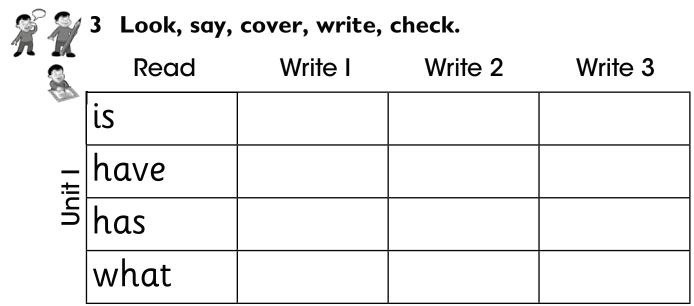












	Unit 1 At Sc Le	sson 8
1 Write the letter.	a b c e f h m n	Aa Bb
<u>ye</u>	rayon	Cc Dd Ee
rm	_ook	Ff Gg Hh
ead	oot	Ii Jj Kk
ose	arker	LI Mm Nn Oo
2 Write the word.	my pencil on	Pp Qq Rr Ss
I It's a yellow		Tt Uu
2 Here's	picture.	Vv Ww
3 My picture is	the wall.	Хх Уу Zz




#### Unit 1 At School

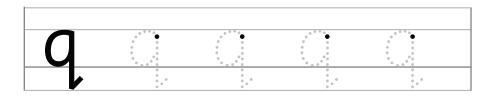


# At the Park

#### Lesson 1

Unit 2





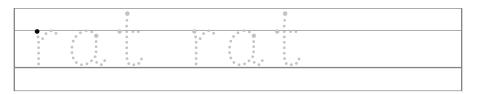
• •		••••		• •	
• •		0		• •	
	· · · . ·	· ·	••	• • •	
•					

















5 Write the numbers.

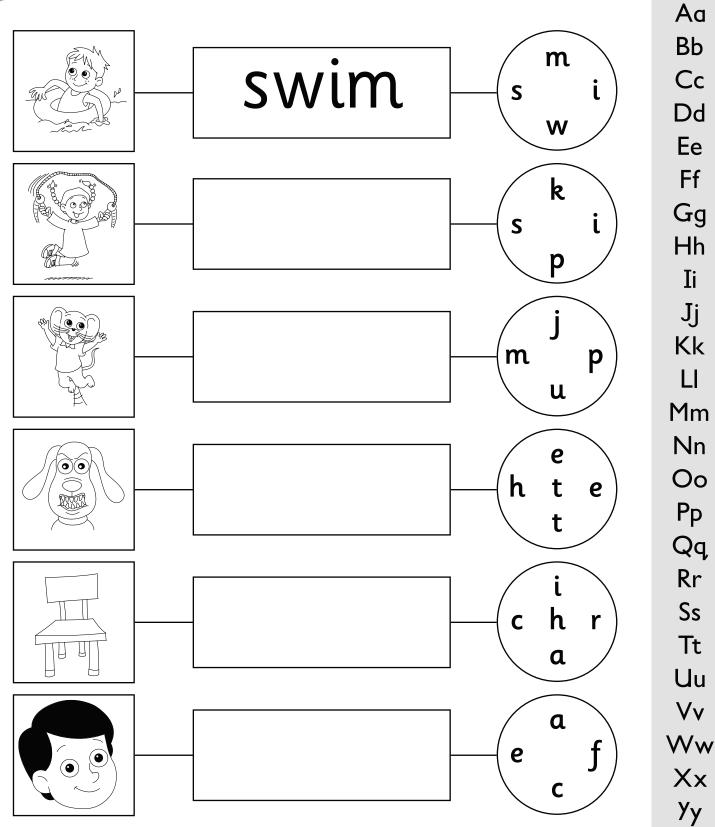




### 1 Write the words.



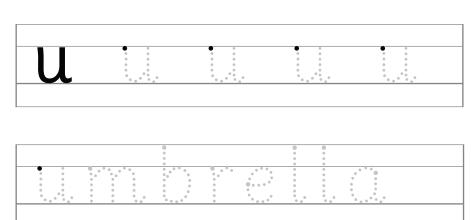
Lesson 2



Zz

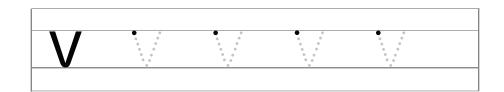






















Hh Kk Oo Рр Qq Tt Uu Ww Xx Уу Zz





















🕵 2 Spell and write.







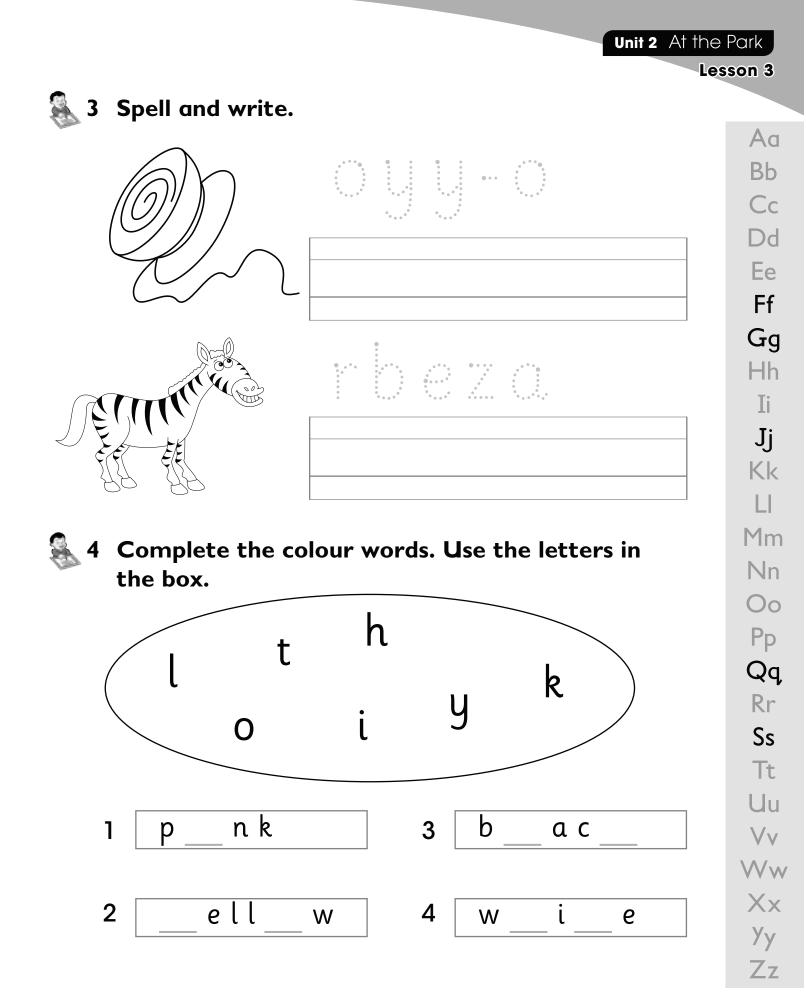
















جميع الحقوق محفوظة لـ مركز المناهج التعليمية والبحوث التربوية ـ ليبيا 38

جميع الحقوق محفوظة لمركز المناهج التعليمية والبحوث التربوية ليبيا



#### **Unit 2** At the Park

Lesson 4

Aa

Bb

Cc

Dd

Ee

Ff

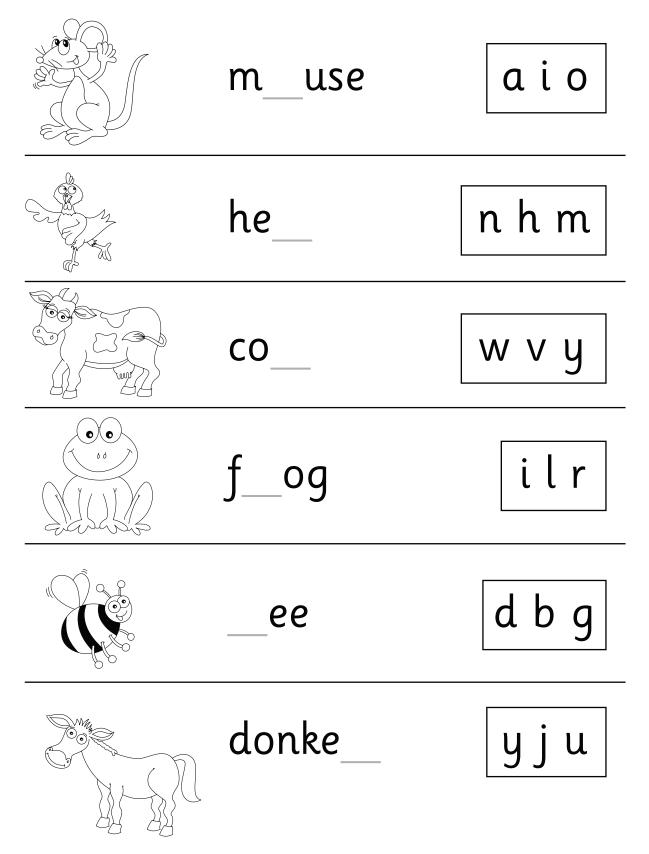
Gg

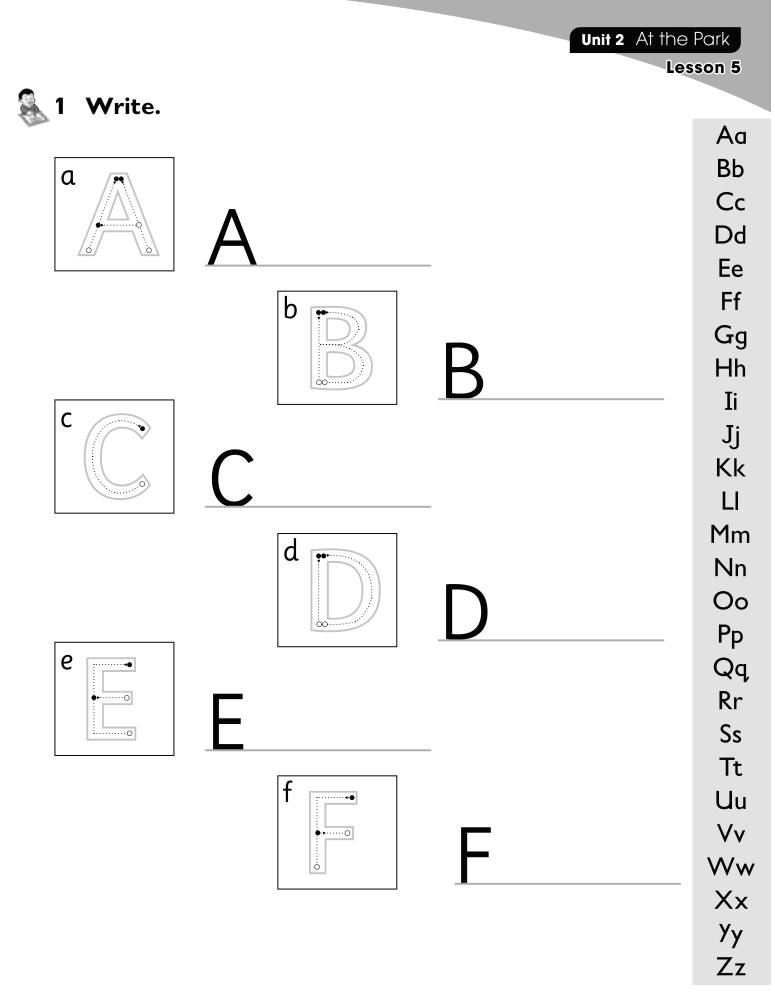
Hh

Ii



3 Write the letter.











2 Write the sentences with spaces.




# Itisasnake.



Itisbigandbrown.



Itissmallandgreen.



## Itissmallanditcanfly.



Match. 3













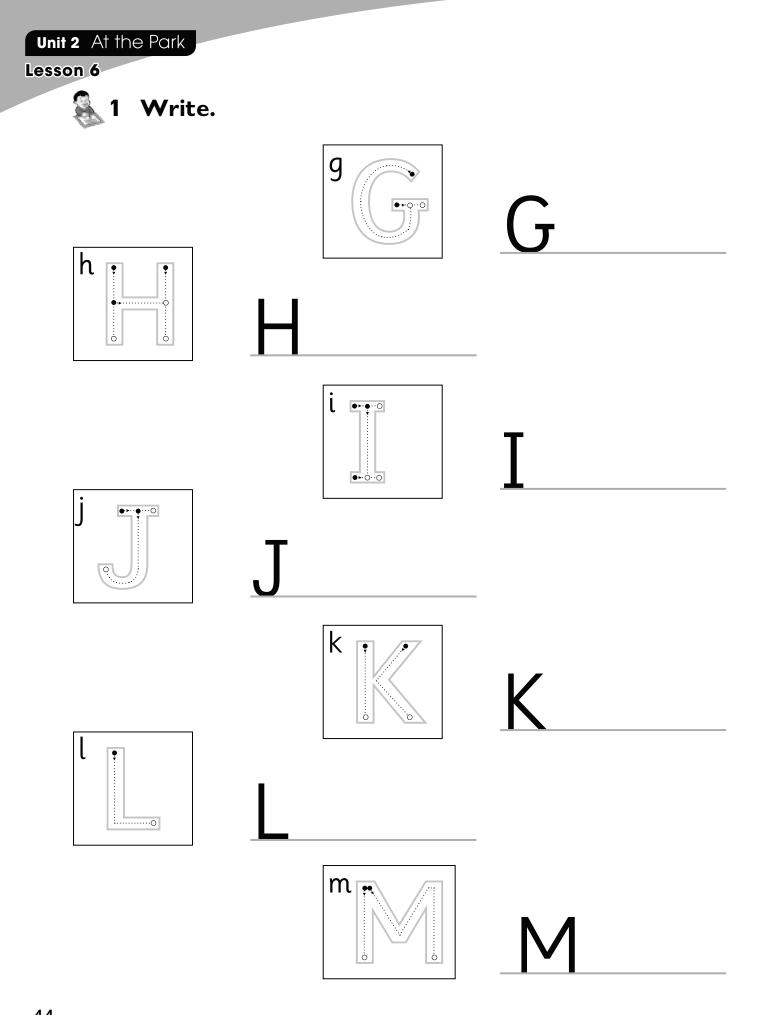




- milk
- dates
- corn •
- soup
- cake
- carrots
- bread
- fish

**Unit 2** At the Park

Lesson 5



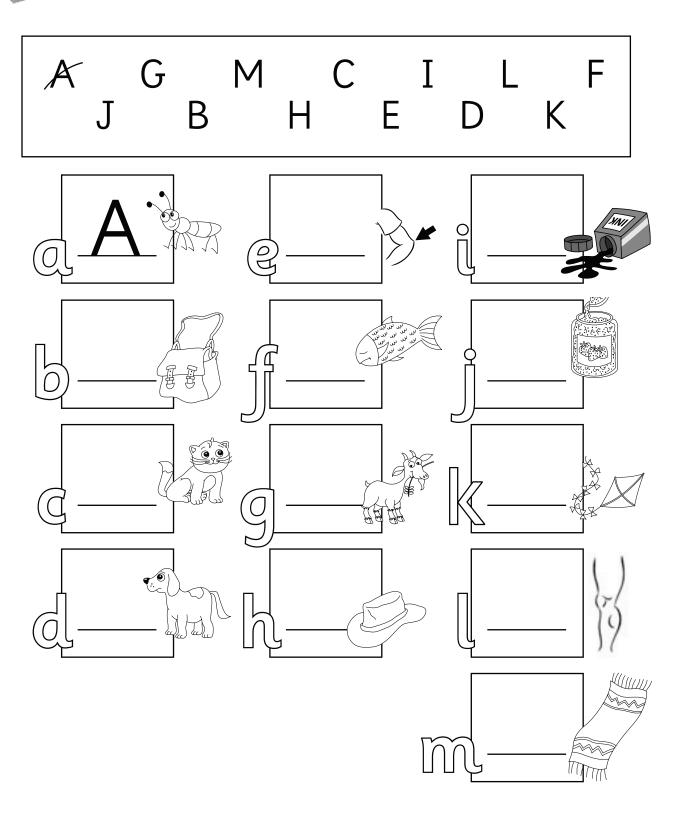
Aa

Bb

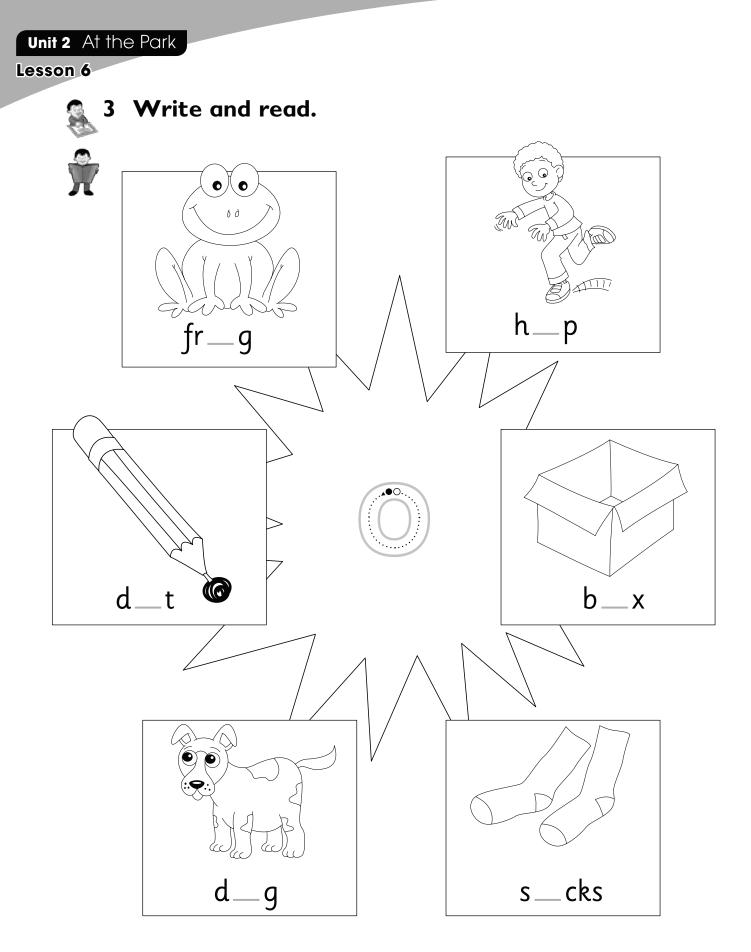
Cc



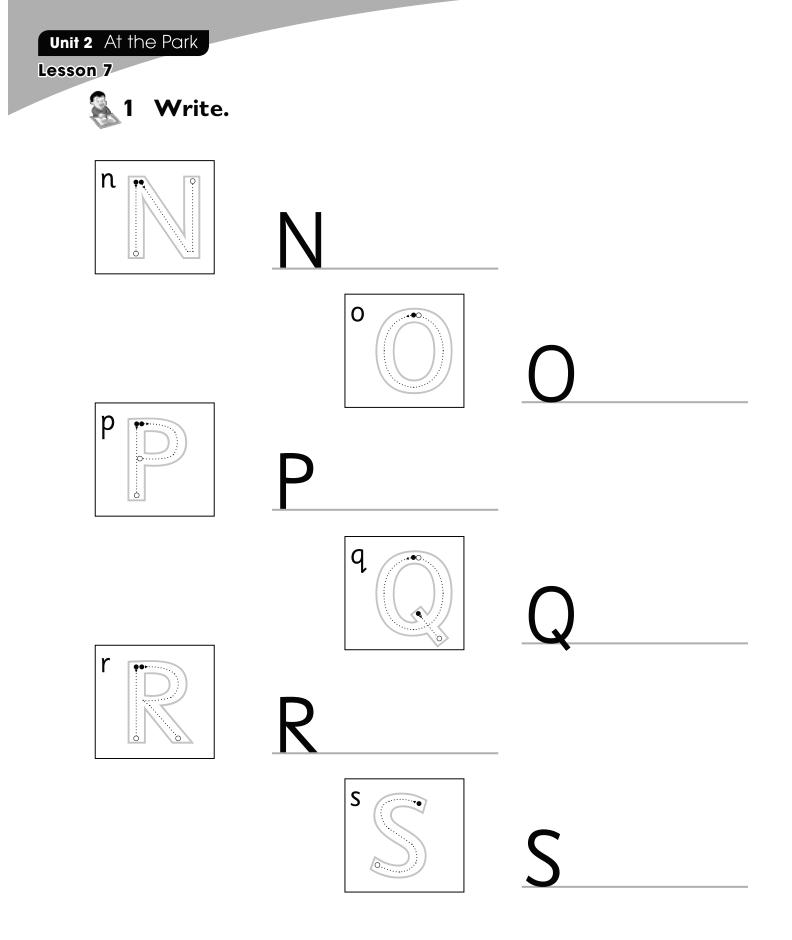
2 Write the capital letters.



Dd Ee Ff Gg Ηh Ii Jj Kk LI Mm Nn Oo Рр Qq Rr Ss Tt Uu Vv Ww Xx Уу Zz



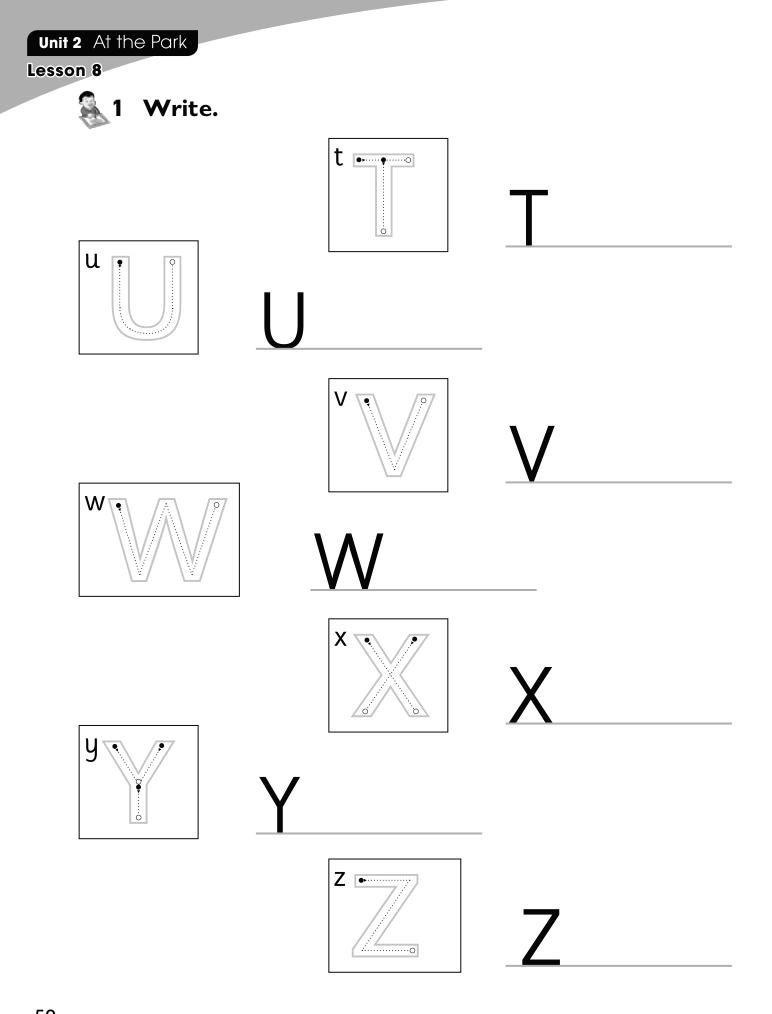
		Unit 2 At the Les	Park son 6
4	Choose the	e correct word.	
		skirt / shirt	Aa Bb Cc Dd
	THE REAL	shoes / trainers	Ee
		cap / dress	Ff Gg Hh Ii
	X	skirt / shoes	Jj Kk Ll
	89	scarf / shoes	Mm Nn
		trousers / trainers	Oo Pp Qq
	1	dress / shoes	Rr Ss Tt Uu
		shoes / scarf	Vv Ww Xx
	M	pegs / shirts	Уу Zz

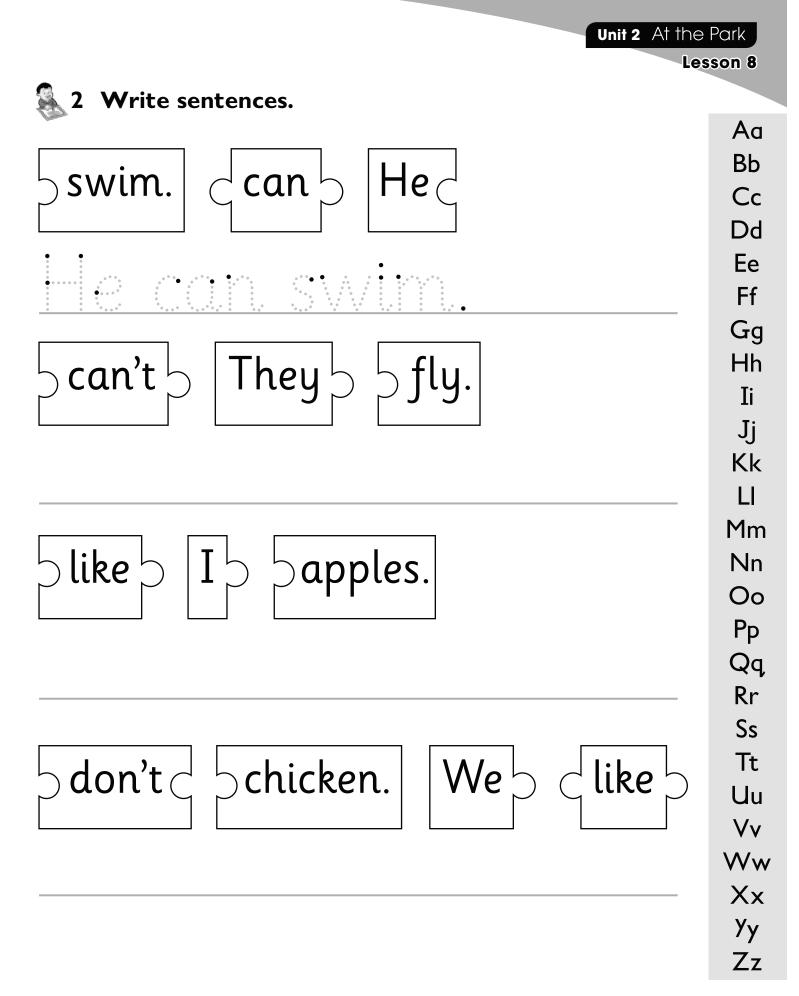


				Unit 2 At the	e Park esson 7
	2 Write sent	ences.	$h \int f I_{1} \int f$	in line	
12		ences.	b <i>fly</i> r	un jump	Aa Bb
	En and	2			
		A hen ca	n.		Cc
	ES Sp				Dd
					Ee
$\sim$	A CARACTER OF CONTRACTER OF CONT				Ff
ITTE		A donkey	·		Gg
THE					Hh
(					Ii
	A A A A	Α			Jj
					Kk
					LI
	EL P				Mm
	YS/			··	Nn
					Oo
<b>_</b>	~	•.			Pp
4	3 Look, say,	cover, write,	check.		Qq
<b>}</b>	Read	Write I	Write 2	Write 3	Rr
	he				Ss
Unit 2	she				Tt
nit					Uu
D	the				Vv Ww
	does				Xx

Уу

Zz

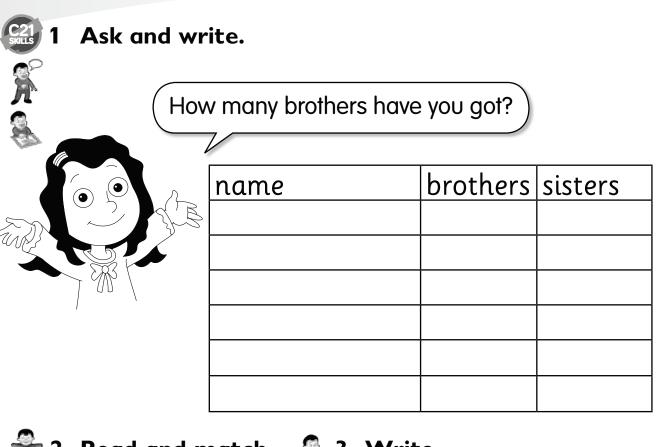




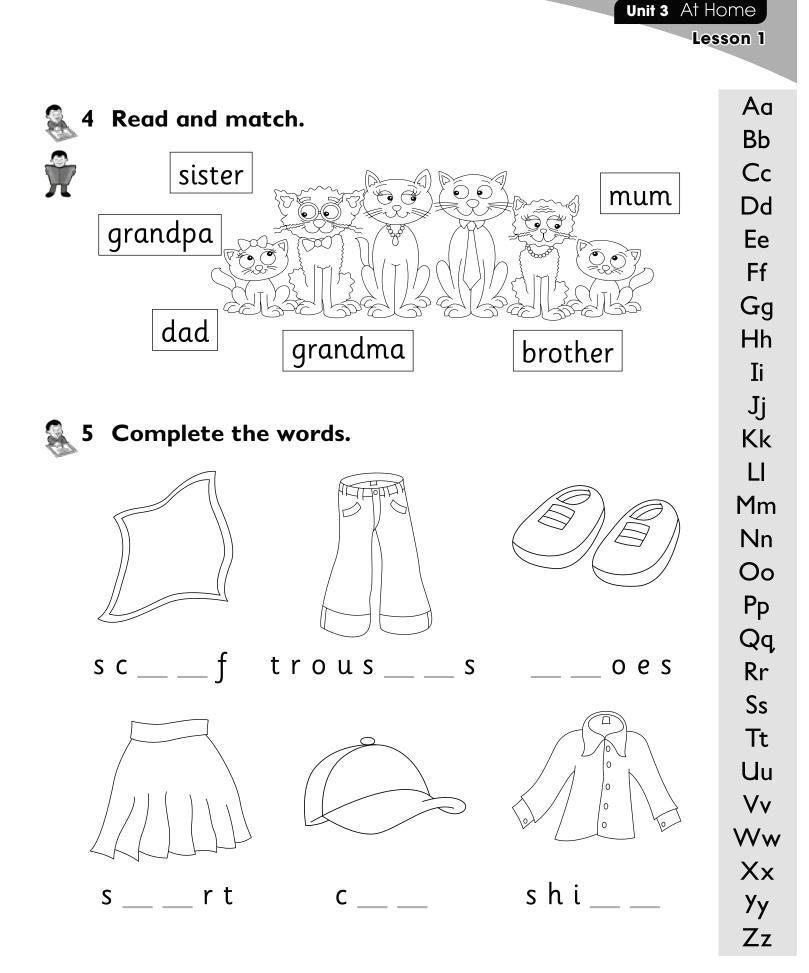
### At Home

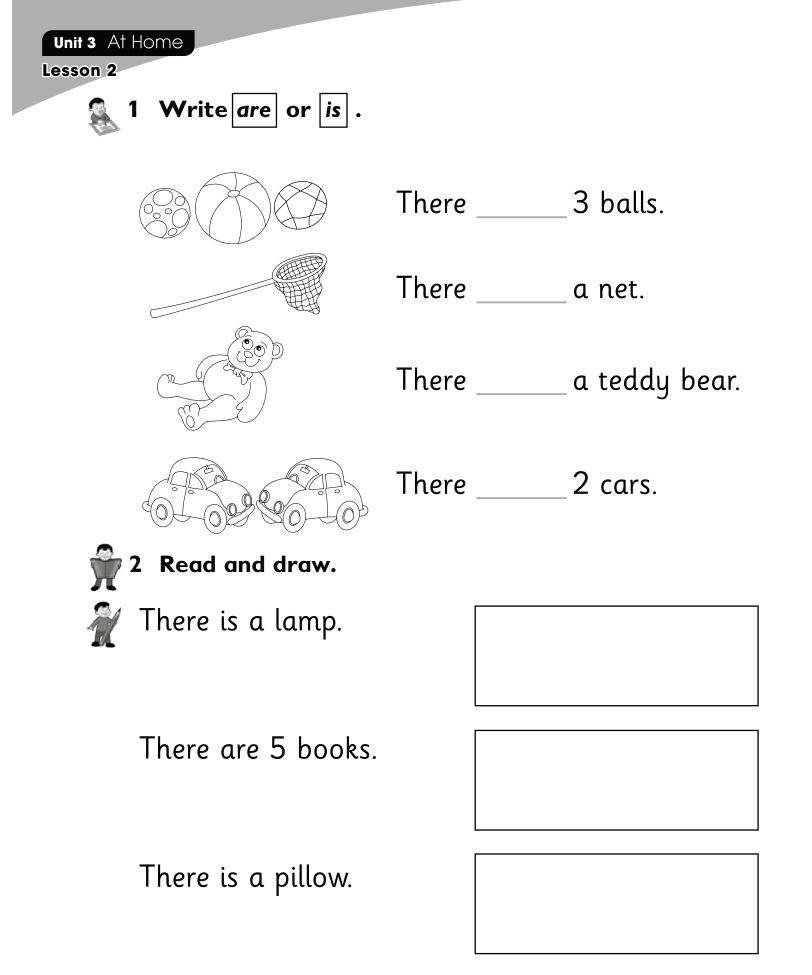
Lesson 1

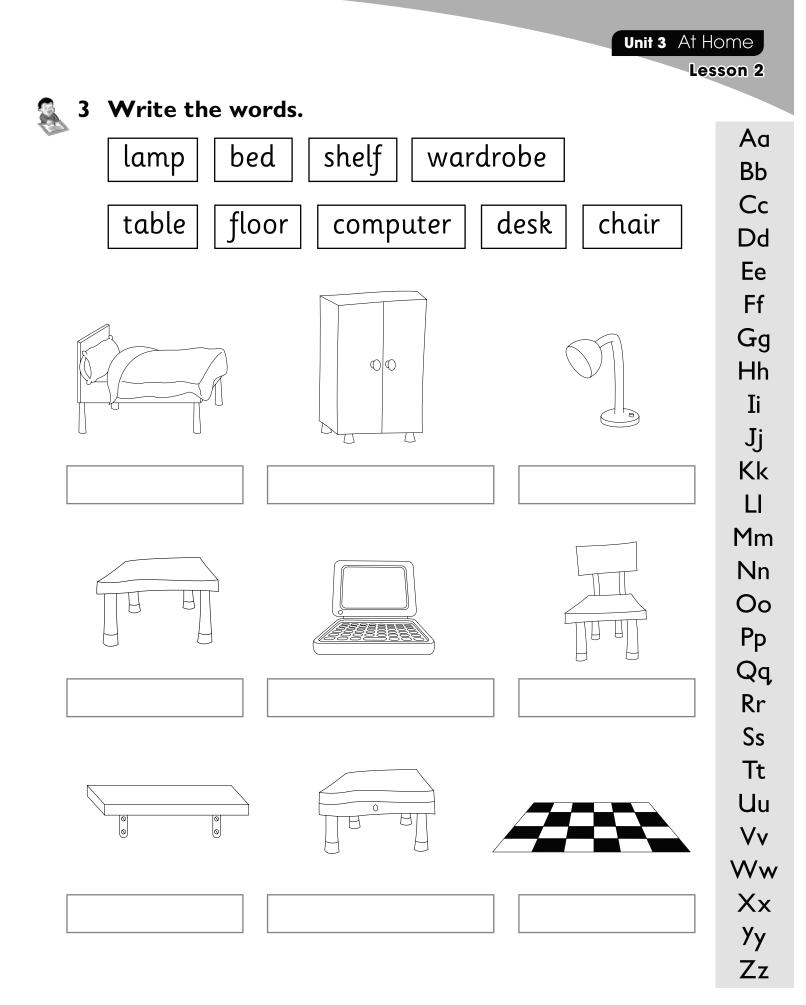
Unit 3

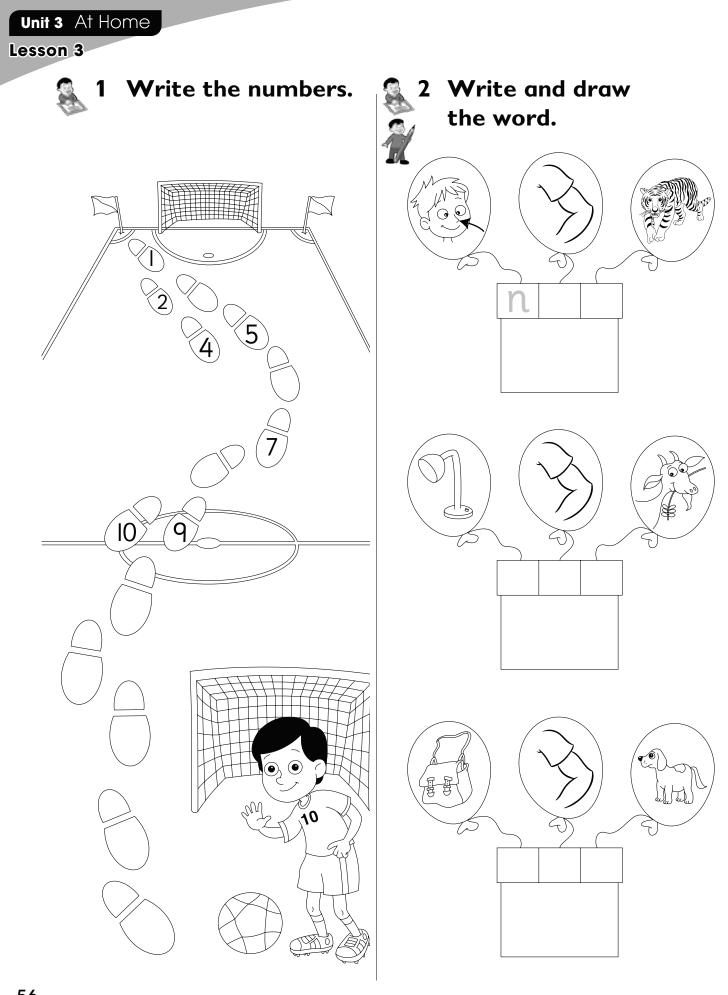


<b>X</b> <sup>2</sup>	Read and match.	3 Write.	
<b>狞</b> 1	two	1	
2	three	2	
3	five	3	
4	one	4	
5	four	5	










Lesson 3 Read, match and write. 3 Aa Bb 3 2 Cc Dd ÝC Ee ଭୃତ 11117 Ff MD Gg Hh Ii l hat l hat 2 hats 2 hats Jj 2 cakes Kk 3 cakes 2 cakes l cake LI I balloon 2 balloons 3 balloons 2 balloons Mm Nn Read and match. Write. 5 Oo Pp 6 nine Qq Rr Ss 7 eight 2 Tt Uu 8 3 seven Vv Ww q 4 ten Xx Уу 10 5 six Zz

Unit 3 At Home

Unit 3 At Home

Lesson 4


### 1 Colour the numbers 1–15.






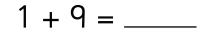
2 Ask and answer.





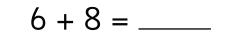


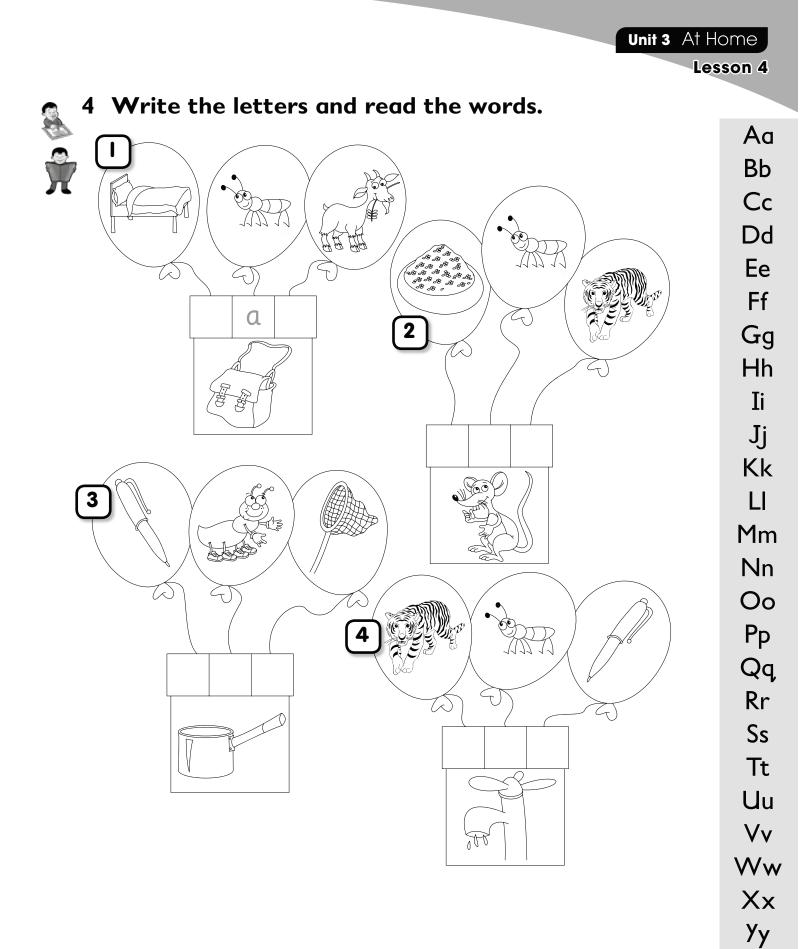
3 Now you try.



11 + 5 = \_\_\_\_\_

7 + 6 = \_\_\_\_\_





Zz







Read and write.


## Reem's Morning




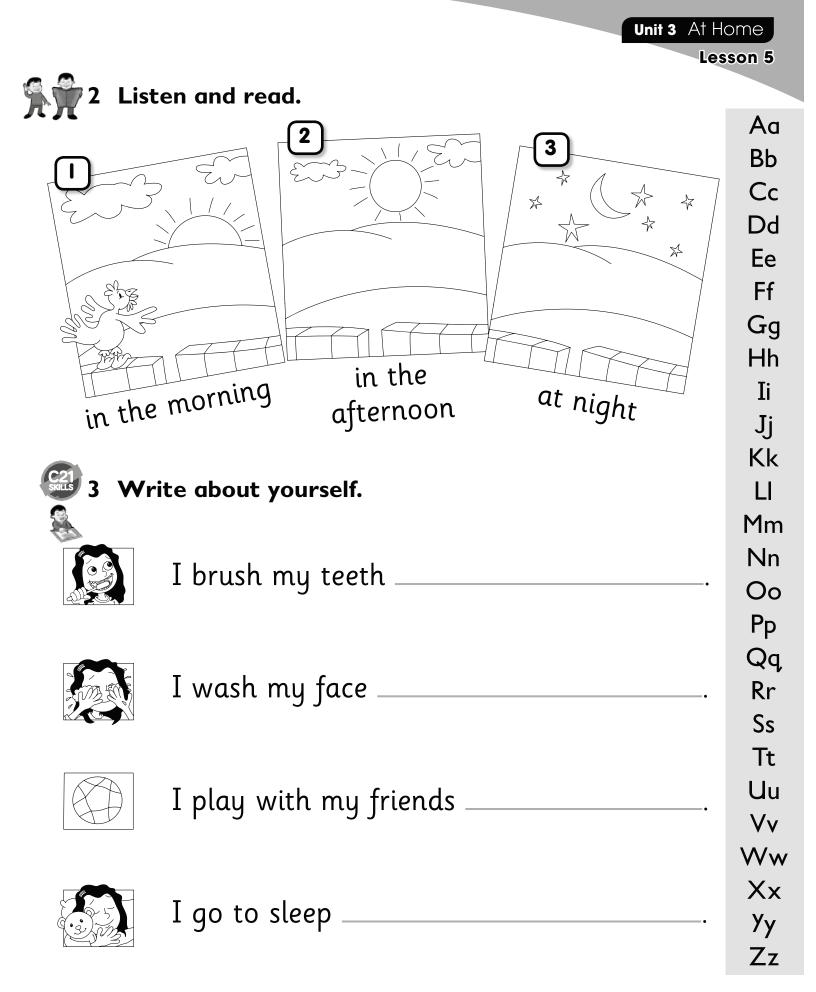








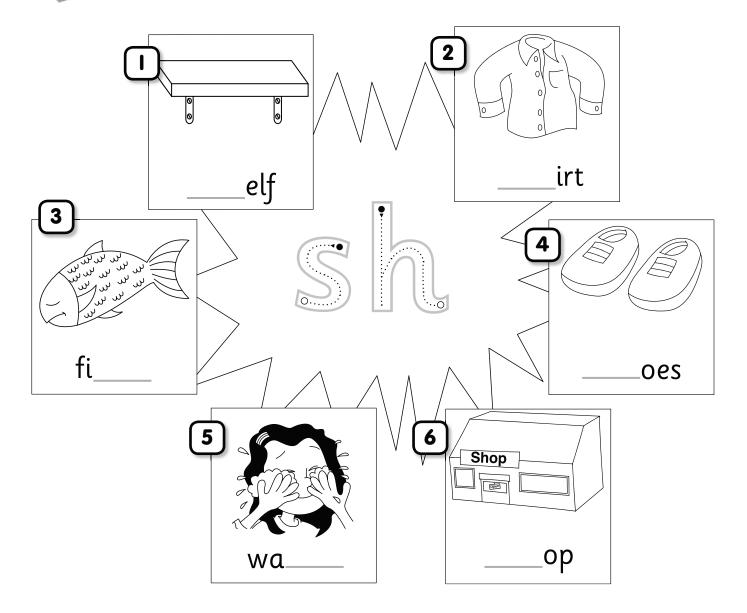


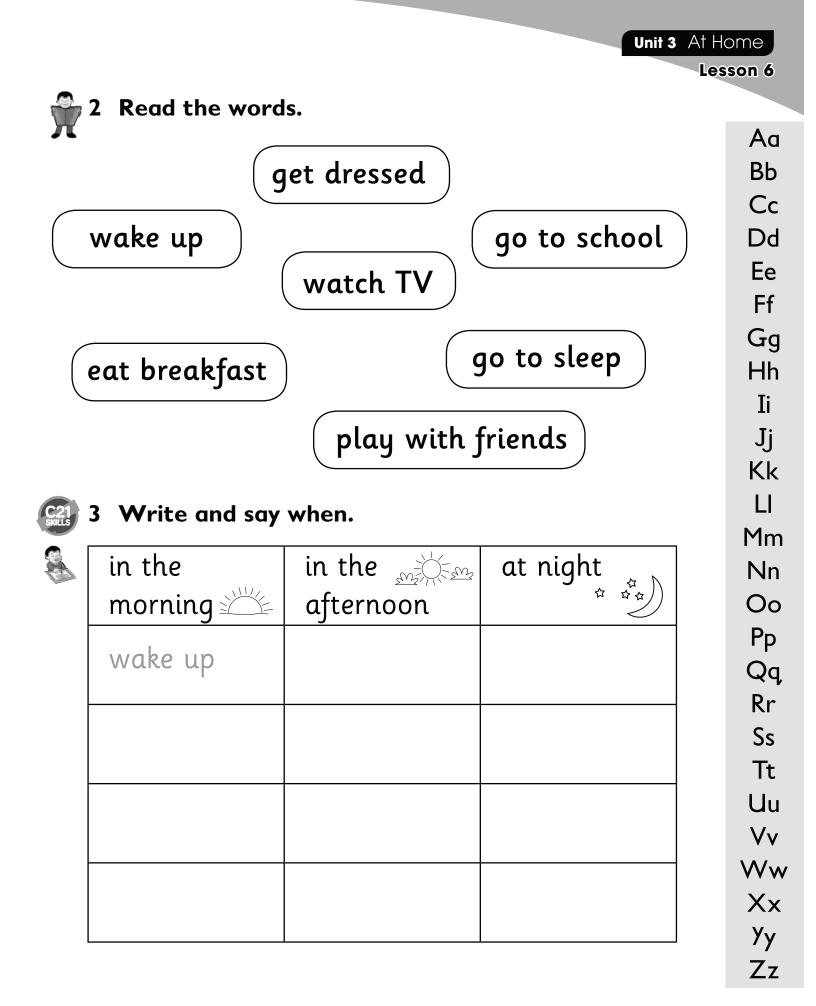


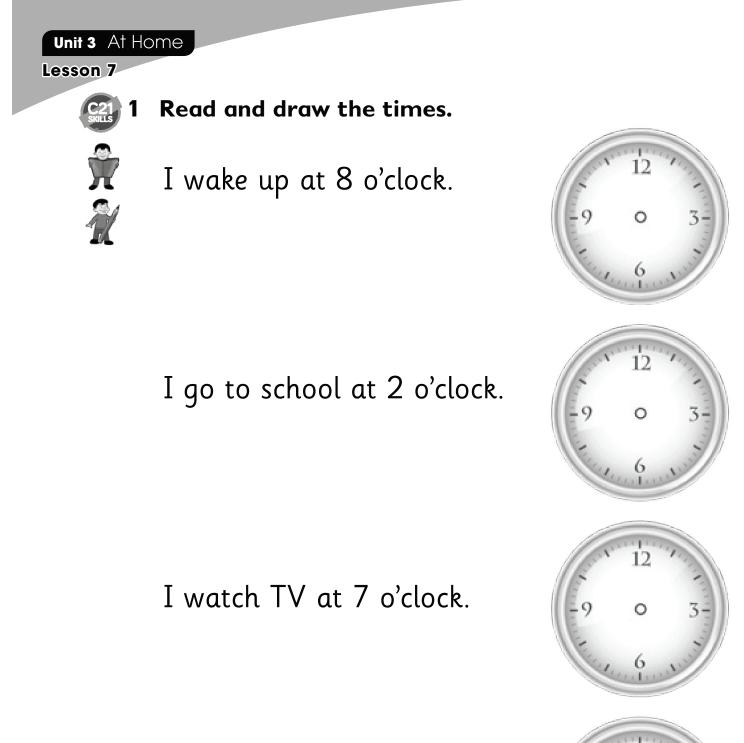




Write the words.







I go to bed at 9 o'clock.

12

Ô

vith spaces. at6o'clock. loolat8o'clock	٤.	A B C D E F G H I J
oolat8o'clock	٤.	B C D E F G H I J
	٤.	E F G H I J
	٤.	G H J
	<b>ξ</b> .	Í I H
Vat5o'clock.		I Į
Vat5o'clock.		
Vat5o'clock.		K
		L .
ivaterri vato o ctock.		
		M N
		0
e, check.		P
Write 2	Write 3	Q
		R   S
		Т
		U   V
-	e, check. Write 2	

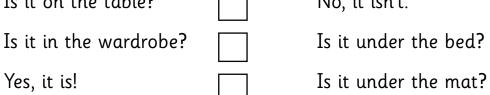
Zz





#### Read and match.







Unit 3 At Home

Lesson 8


Aa

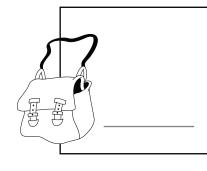


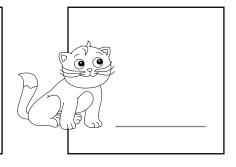


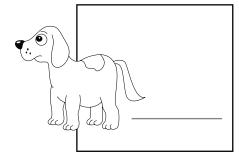


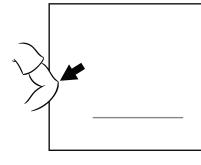


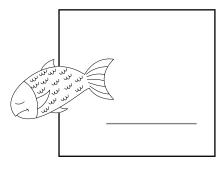





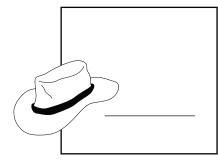


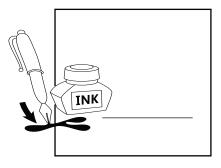


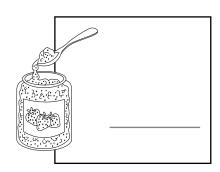


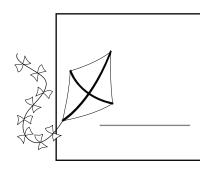


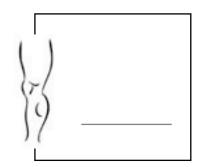


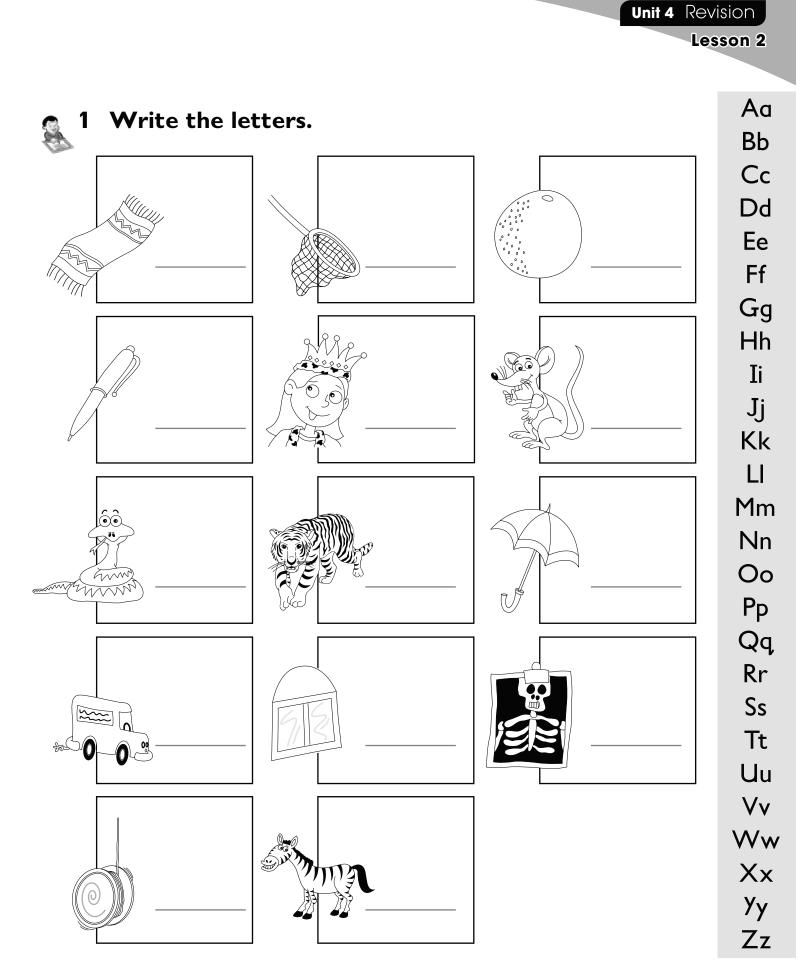


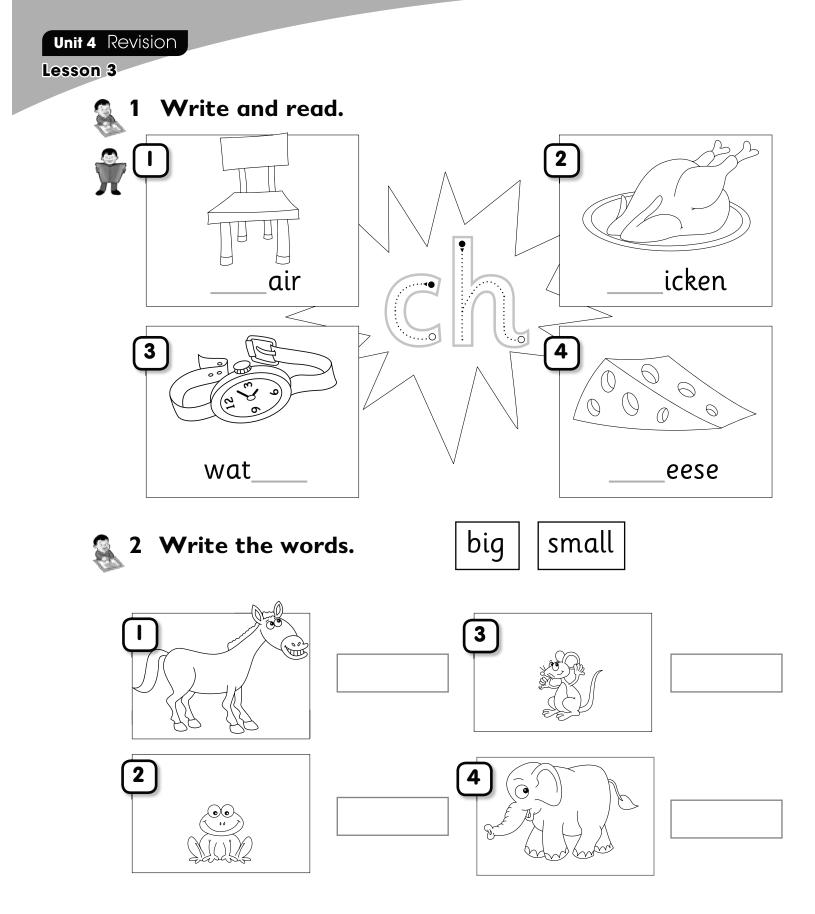












Unit 4 Revision

Lesson 4




#### Listen, match and colour.

It is small. It is black and yellow. It can fly.

It is big and brown. It can run, but it can't climb. It eats meat.

It is big. It is orange and black. It can run, but it can't fly.

 It is small and green. It can jump, but it can't fly.




Aa Bb Cc Dd Ee Ff Gg Hh Ti Jj Kk 11 Mm Nn Oo Pp Qq Rr Ss Tt Uu Vv Ww Xx Уу Zz

**Healthy Habits** 

Lesson 1

Unit 5







### 2 Ask and answer.



	name	name
wash		
exercise		
eat healthy food		
brush your teeth		




جميع الحقوق محفوظة لـ مركز المناهج التعليمية والبحوث التربوية ـ ليبيا






**2** Find and write the sh words.

W	S	l	0	a
a	S	е	t	f
S	h	0	е	i
h	i	b	k	S
b	r	u	S	h
S	t	r	е	b





1


Lesson 3




Write the words.












2 Ask and answer.



exercise					
shoes					
mornin					
sistr					
lihgts					
brother					
dres					
4 Write the	words.	eat	draw	play	watch
Ι	TV	,	Ι		lunch.
Ι	ga	mes.	Ι		pictures.

sleep

Lesson 3

	3	Write 🗸	or X.	Write the	correct	word.
--	---	---------	-------	-----------	---------	-------

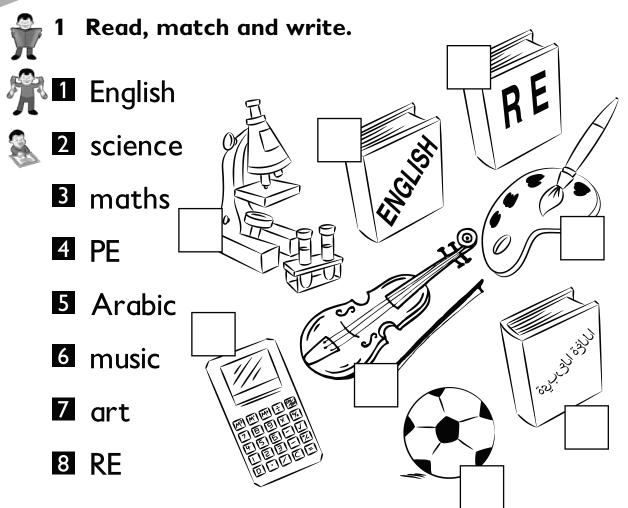
X

8

slepe

drink








#### 2 Write your timetable.

		Sunday	Monday	Tuesday	Wednesday	Thursday
Lesso	n 1					
Lesso	n 2					



					Unit 5 Healthy He	abits sson 4
C21 4 R	lead,	trace	e and	write.		
-						Aa Bb
	╋		=			Cc
						Dd
	∔		_	12		Ee
	I		_			Ff
		2			෯෯෯෯෯෯	Gg
IU	+	Э	Ξ		ਖ਼ੑਖ਼ਖ਼ਖ਼ੑਖ਼ੑਖ਼ਖ਼ਖ਼	Hh T'
						Ii Ti
	+	4	=	4		Jj Kk
						LI
	+		=	15		 Mm
	•				ରାୟ ପ୍ରାୟ ପ୍ରାୟ ପ୍ରାୟ ପ୍ରାୟ	Nn
					读读读读读读读	Oo
	+		=	16	海海海海海海海	Рр
						Qq
0	+		=			Rr
						Ss Tt
	+	8	=		చిచ్చిన చేచ్చిన చేచ్చిన ప్రామిష్టి ప్రామిష్టి ప్రామిష్టి	Tt Uu
	I	0	_		<u> የድዳድ ዓድ የድዳድ ዓ</u> ድ የድ <del></del> ዊድ ዓድ	Vv
						Ww
IU	+		=			Xx
					ሰሰሰሰሰሰሰሰሰስ ሰሰሰሰስ ሰሰሰሰስ	Уу
0	+	O	=			Zz
						70


1

#### Lesson 5



Write the numbers on the doors.





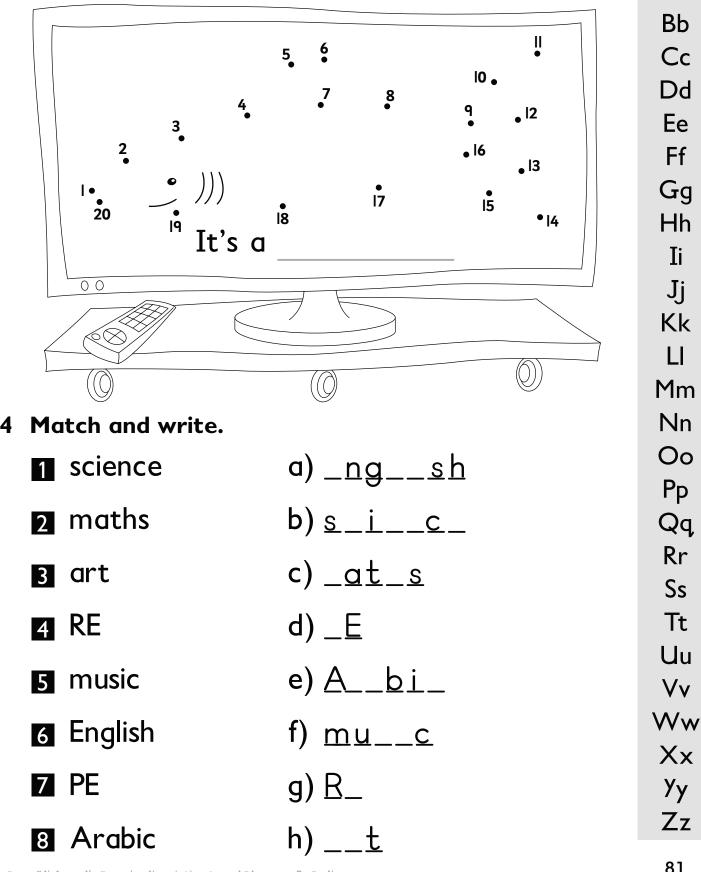
**Unit 5** Healthy Habits

Lesson 5

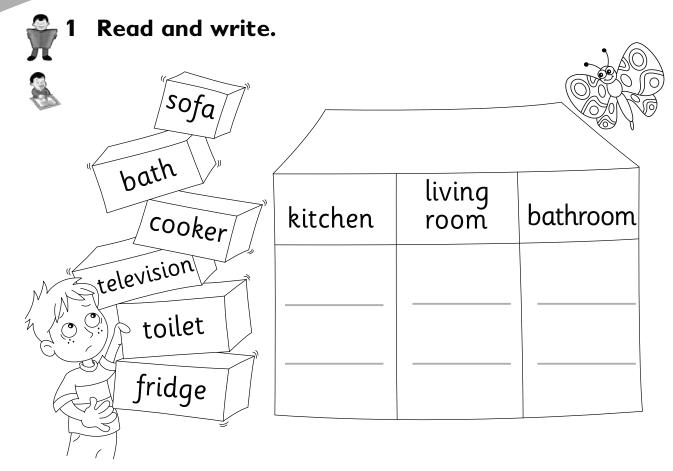
Aa



### Join the dots from 1–20. What is it?



جميع الحقوق محفوظة لـ مركز المناهج التعليمية والبحوث التربوية ـ ليبيا





# 2 Write the missing words.

⊕ ⊕	Address
	То:
=	Subject: My lessons
Dear	
l like r	ny school. My favourite lesson is
	I don't like
What	's your lesson? 💓

Aa

Bb

Cc

Dd

Ee

Ff

Gq

Hh

Ti

Jj



### **Read and write** $\checkmark$ or $\checkmark$ .

My timetabl	y timetable								
	Sunday	Monday	Tuesday	Wednesday	Thursday				
Lesson 1	Arabic	English	maths	Arabic	science				
Lesson 2	PE	RE	English	art	Arabic				

- 1 On Sunday I have English in Lesson 1.
- 2 On Monday I have RE and English.
- 3 Lesson 2 on Wednesday is my favourite. It's science.
- 4 I have Arabic and science on Thursday.



# Listen, read and write.

What's your favourite lesson?

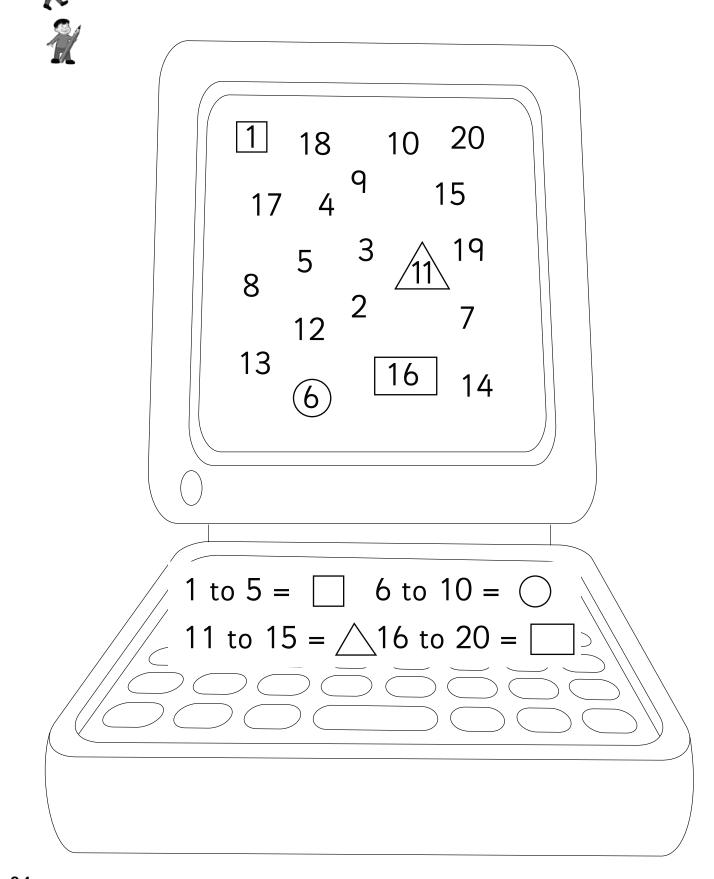
My favourite lesson is \_\_\_\_\_

How many maths lessons do you have?

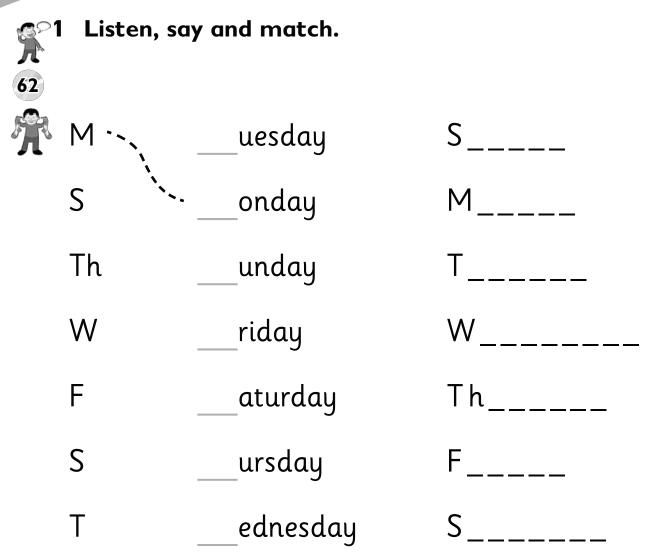
I have \_\_\_\_\_ maths lessons.

# How many English lessons do you have? I have \_\_\_\_\_ English lessons.





Unit 5 Healthy He Les	abits son 7
2 Read and write. What is it?	
π § 1 It's a circle. It's hot.	Aa Bb Cc
2 It has 6 squares. It's cold.	Dd Ee Ff
3 It has 16 triangles. It's a toy	Gg Hh Ii
4 It's a rectangle. You watch it	Jj Kk Ll
	Mm Nn Oo Pp Qq Rr Ss Tt Uu Vv Ww Xx Yy Zz





	Read	Write 1	Write 2	Write 3
	do			
it 5	don't uour			
Uni	your			
	how			

skips

Lesson 8




Γ

Look at the story about Roland.

	Н	ow ma	ıny?
hops	jumps	bends	twists

Saturday			
Sunday			
Monday			
Tuesday			
Wednesday			



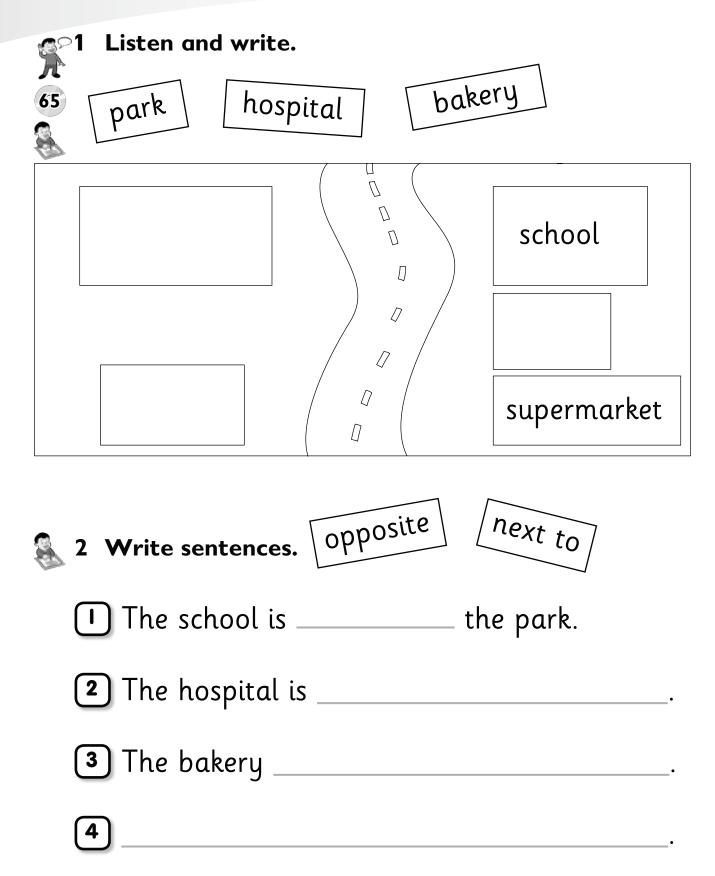
How many hops can you do? \_\_\_\_\_

How many jumps can you do? \_

# **Around Town**

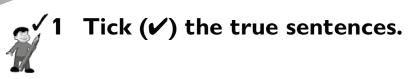
Lesson 1

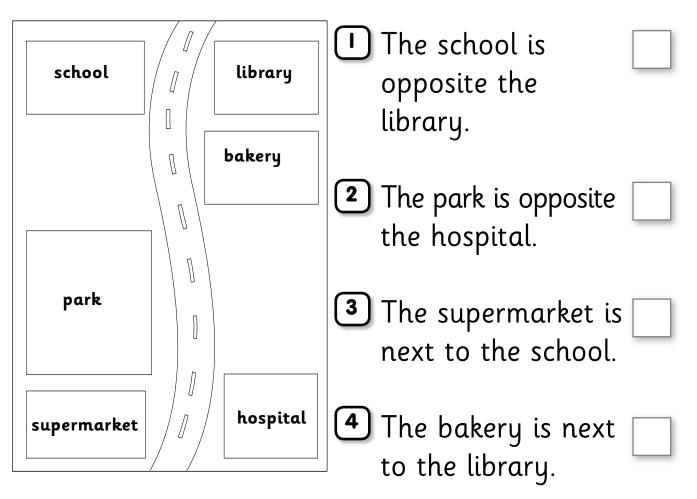
Unit 6



#### Lesson 1 Aa Write the words. Help Omar sort the photos. 3 Bb Cc a) (a Dd Ee •)• Town 00 donkey Ff Gg Hh frog Ii Jj Kk Car Supermarket LI Mm supermarket Country Nn Oo Pp school Qq Bakery Rr bakery Ss Tt Uu Vv Ww goat Xx Уу tree Zz

Unit 6 Around Town




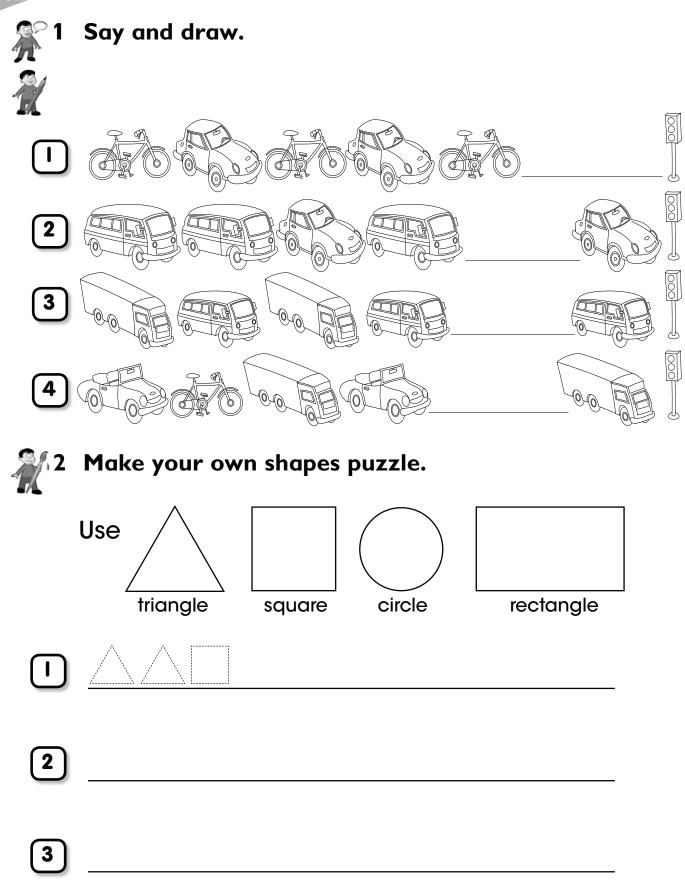




wednesday engLish

School pe MonDay





#### Unit 6 Around Town

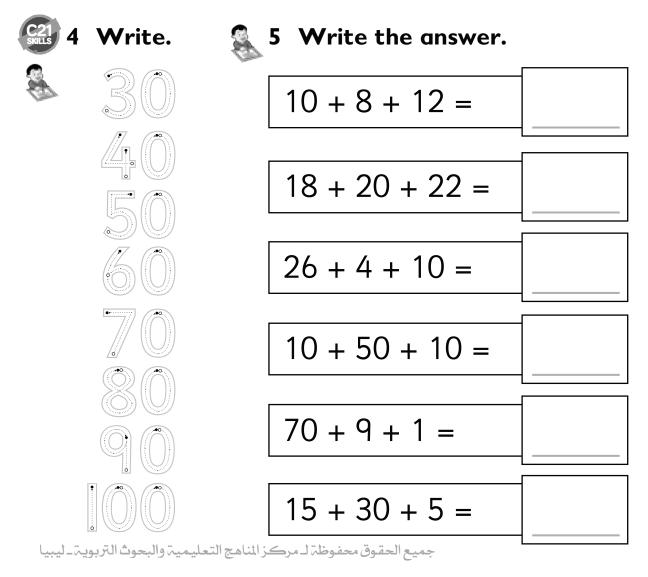
Lesson 3



### Ask, answer and tick (🖌).

How do you go to school?

Name	by car	by bus	by bike	on foot



Aa Bb Cc Dd Ee Ff Gg Hh Ii Jj Kk LI Mm Nn Oo Pp Qq Rr Ss Tt Uu Vv Ww Xx Уу Zz

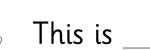


### Read the words, choose and write.



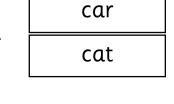








This is a \_\_\_\_\_



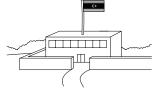
train
truck

supermarket

school


house

mouse




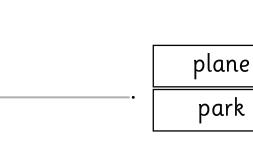


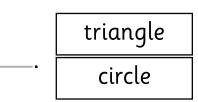






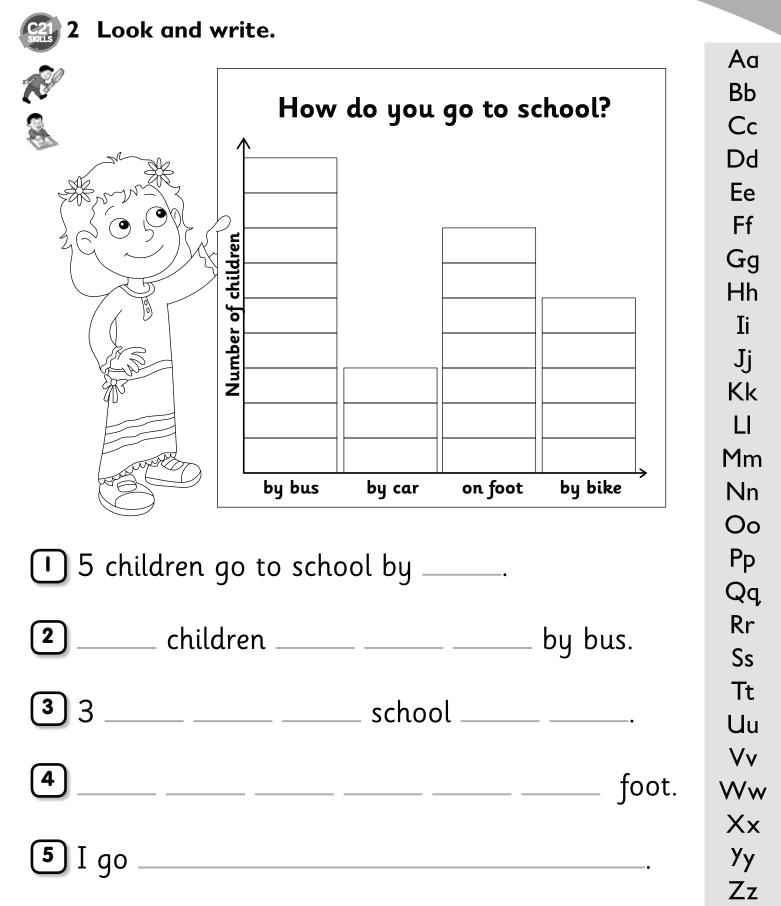


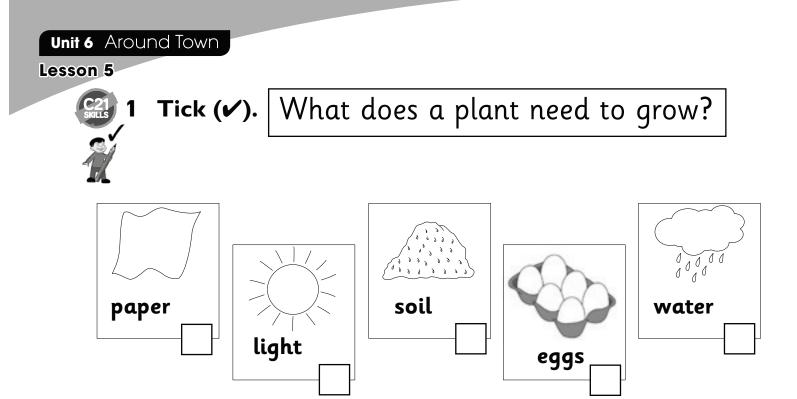




Unit 6 Around Town

Lesson 4



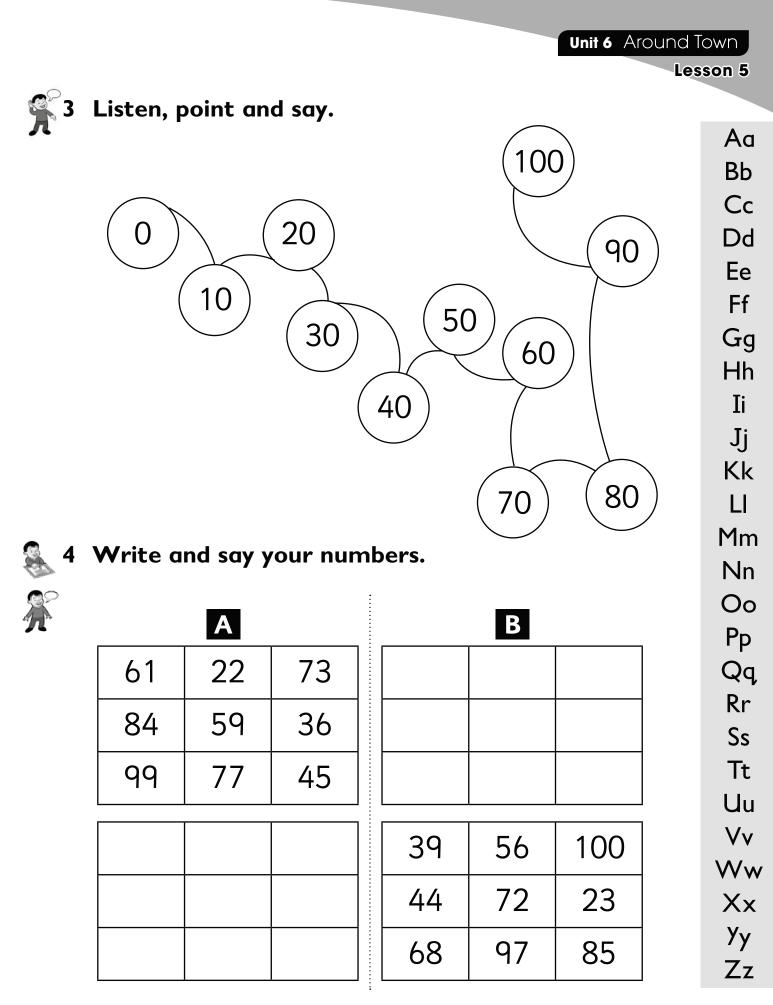


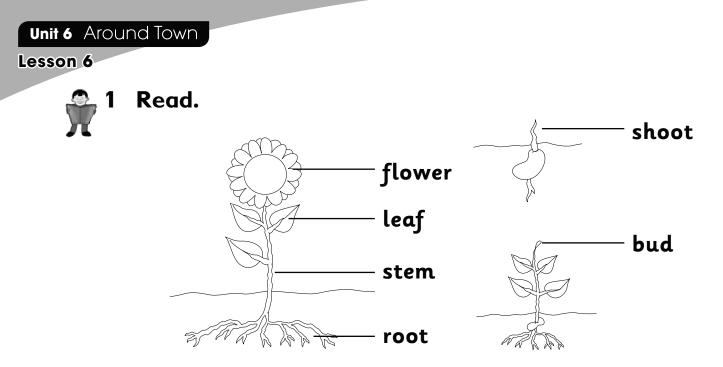


### Look and find the words.

water plant light flower leaf seed soil

v	b	i	l	z	S	е	е	d
w	a	t	е	r	S	f	t	x
d	f	m	a	р	l	a	n	t
b	y	x	f	u	d	h	l	р
k	j	S	х	z	n	х	m	k
f	l	ο	W	е	r	V	f	q
j	ĸ	i	y	l	d	q	W	V
m	u	l	С	l	i	g	h	t





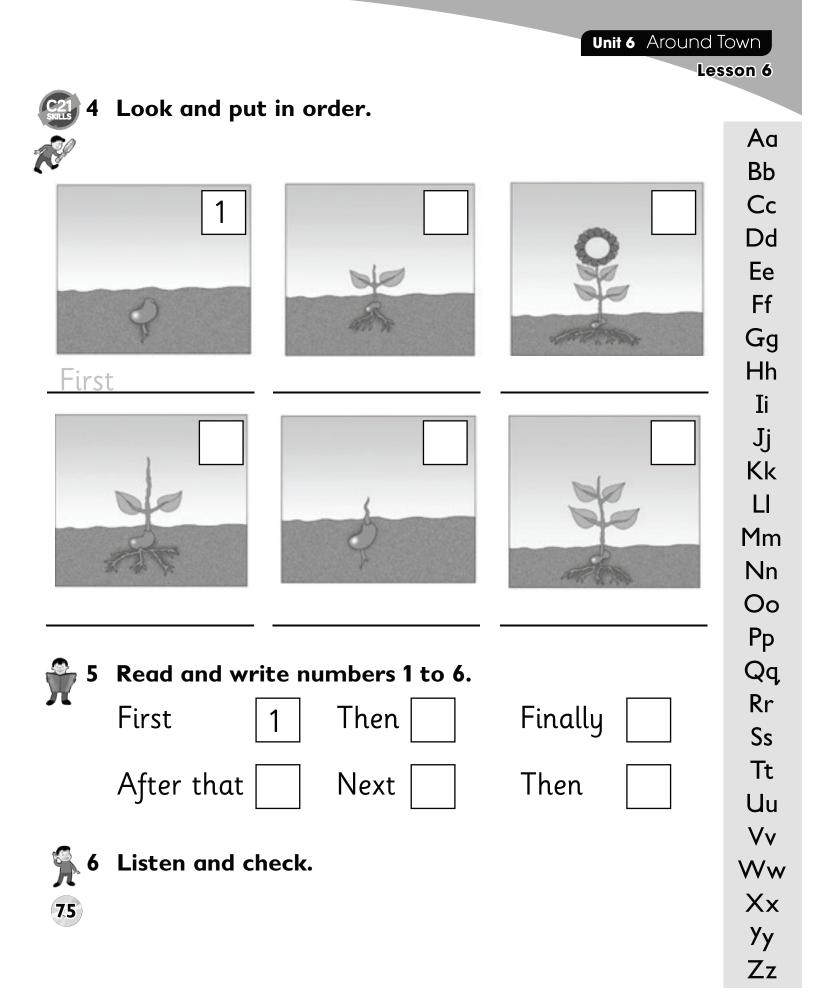


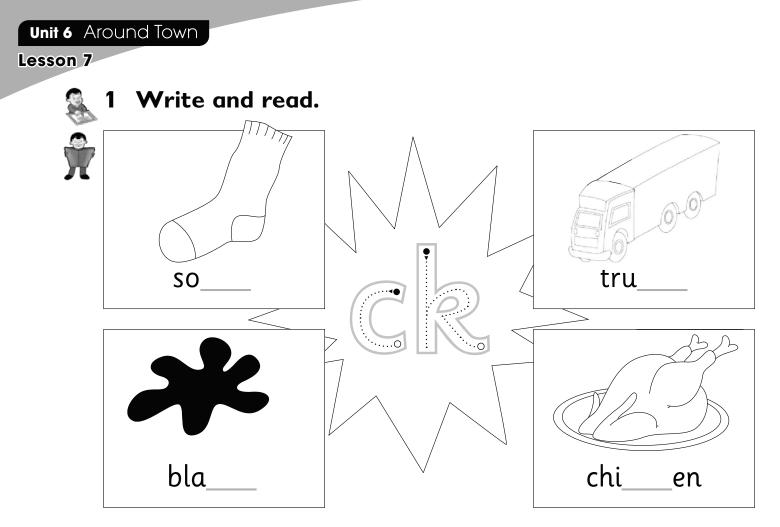
#### Draw and label your own plant.

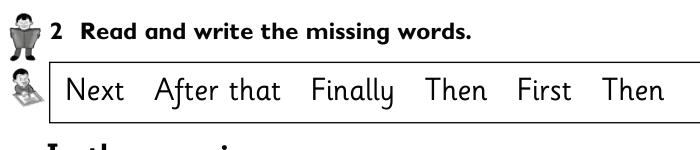


# 3 Write about your plant.

My plant has







## In the morning

I wake up. I get dressed. I eat my breakfast. I go to school. I come home at 2 o'clock and eat my lunch. I watch TV. I go to bed at 9 o'clock.

		Unit 6 Around Les	Town sson 7
3 Say the word	ds. Circle the sounds.		
	$\bigcirc$		Aa
		JE R	Bb Cc
			Dd
		.1 .1 .1	Ee
pl fl (bl)	cl fl pl	sl pl cl	Ff
00		Ê	Gg
			Hh
		37777	Ii T:
fr cr pr	br tr fr	cl sl pl	Jj Kk
J I	J		LI
			Mm
(•3.)~~~~~~~~~~~~~~~~~~~~~~~~~~~~~~~~~~~~			Nn
	(En _		Oo
sp sl st	sk st sp	sp sc sn	Рр
			Qq



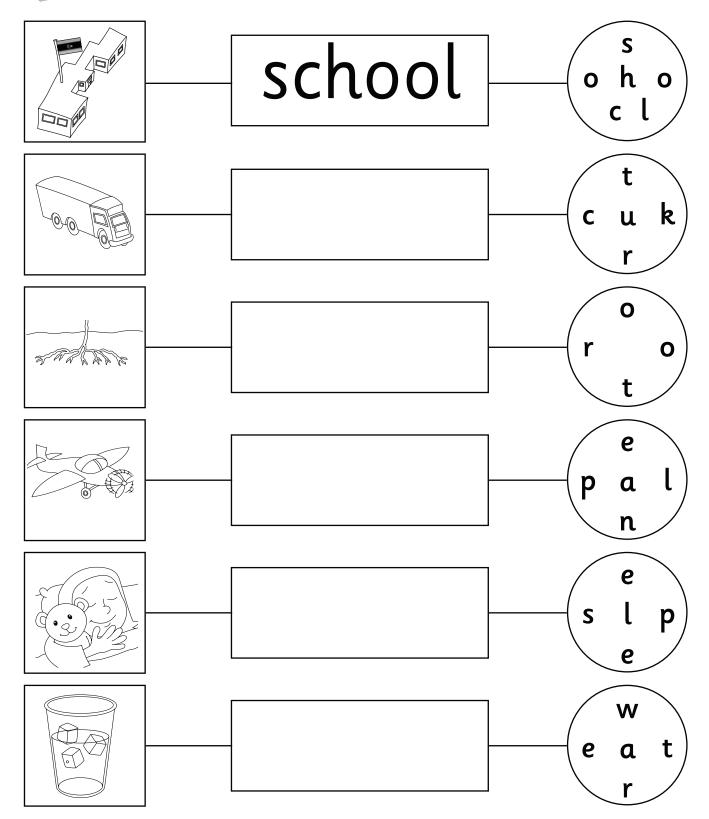
## Look, say, cover, write, check.

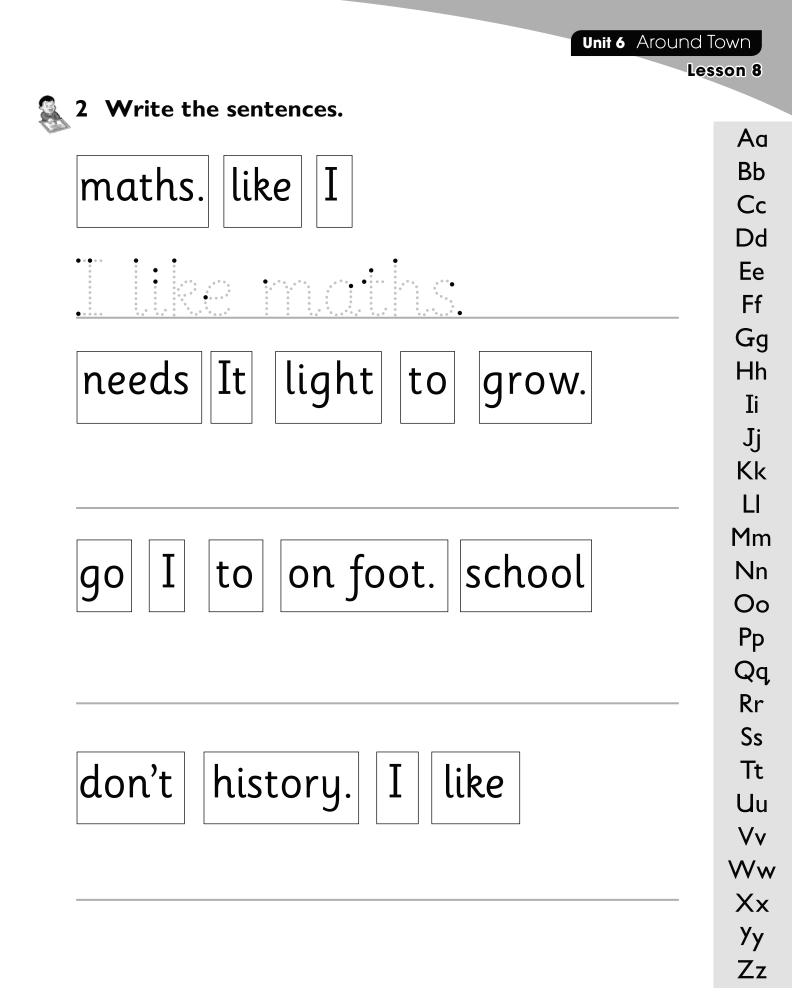
	Read	Write 1	Write 2	Write 3
	by			
† 6	then			
Unit 6	next			
	who			

Rr Ss Tt Uu Vv Ww Xx Уу Zz



1 Write the words.



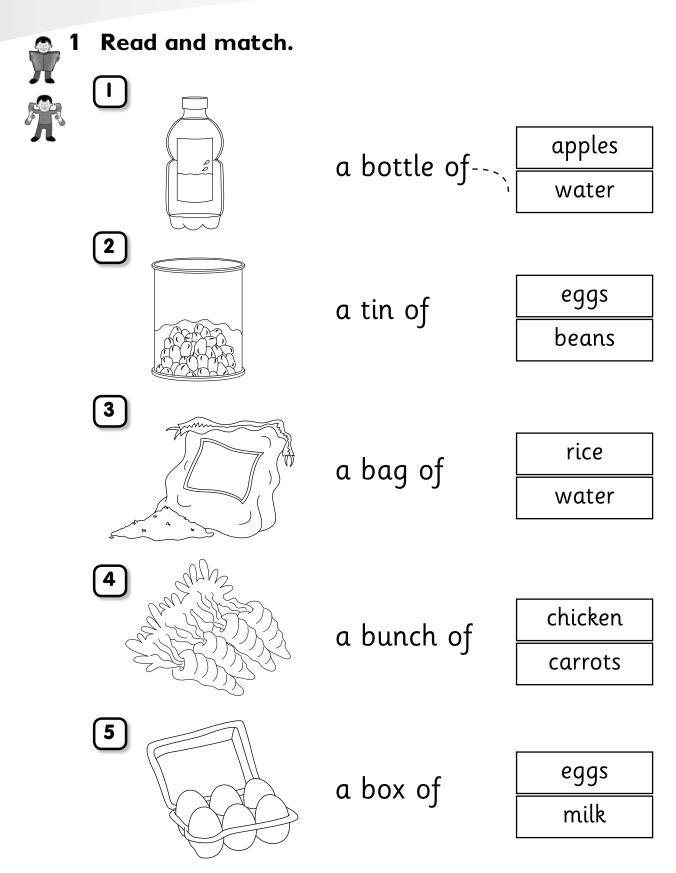



جميع الحقوق محفوظة لـ مركز المناهج التعليمية والبحوث التربوية ـ ليبيا

At the Shop

Lesson 1

Unit 7








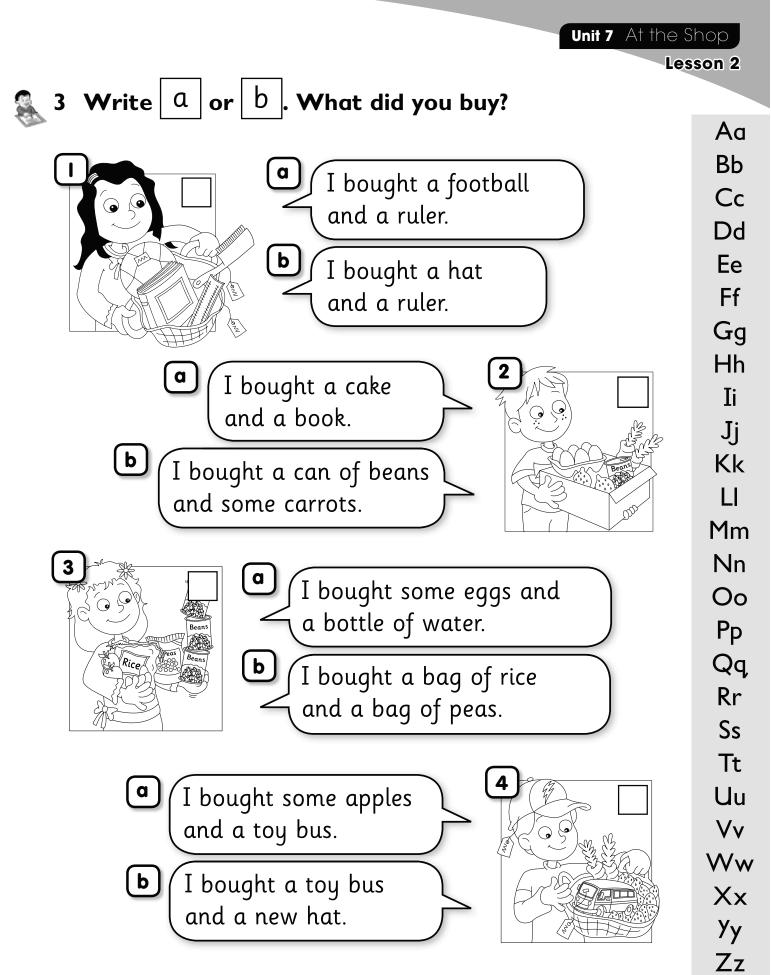
### 1 Write your song. What food do you want?

carrots	
beans	
apples	
eggs	
tomatoes	

My food is

#### 2 Now write your song.






جميع الحقوق محفوظة لمركز المناهج التعليمية والبحوث التربوية ليبيا



#### Read and draw.


Omar has a quiet pet.
His pet is orange. It lives in water.

Draw Omar's pet and give it a name.




Reem plays with her pet after school. It is white and it has long ears.

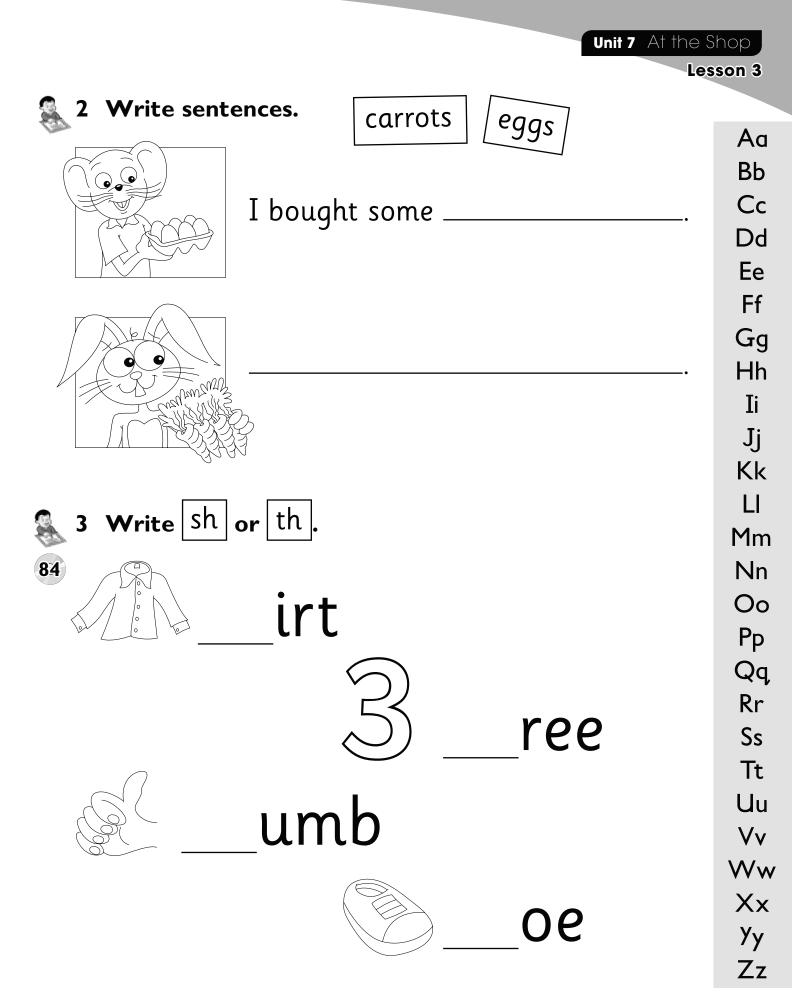
Draw Reem's pet and give it a name.

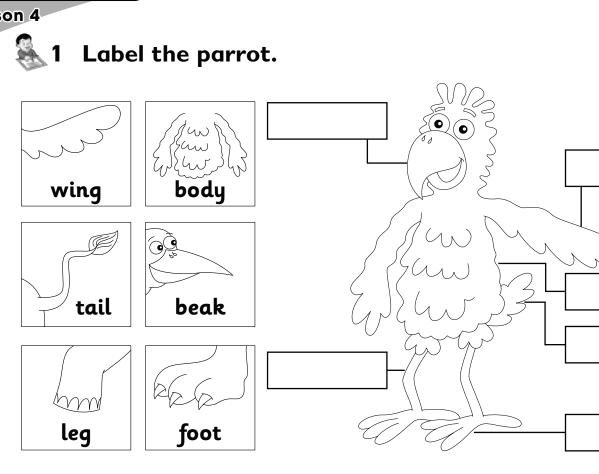


Mandy's pet is green and red. Mandy talks to her pet in English. Her pet can talk too.

Draw Mandy's pet and give it a name.








2 Look and write. Where does it live? 6 °F frog crocodile monkey lion shark fish W. 5 on land in water

	Jse these words.	
	Jse these words.	
		_
● monkey rabbit	fish cat	
• funny soft sma	-	
• tail beak wing		
· ·	ck white orange pink	
N /		
Му	goes	
Like this and that.		
It's very		
And laughs like the	<b>1</b> †	
and talagres the the		
<b>r</b> 1		
It has a		
But it has no toes!		
۲+,-	and	-

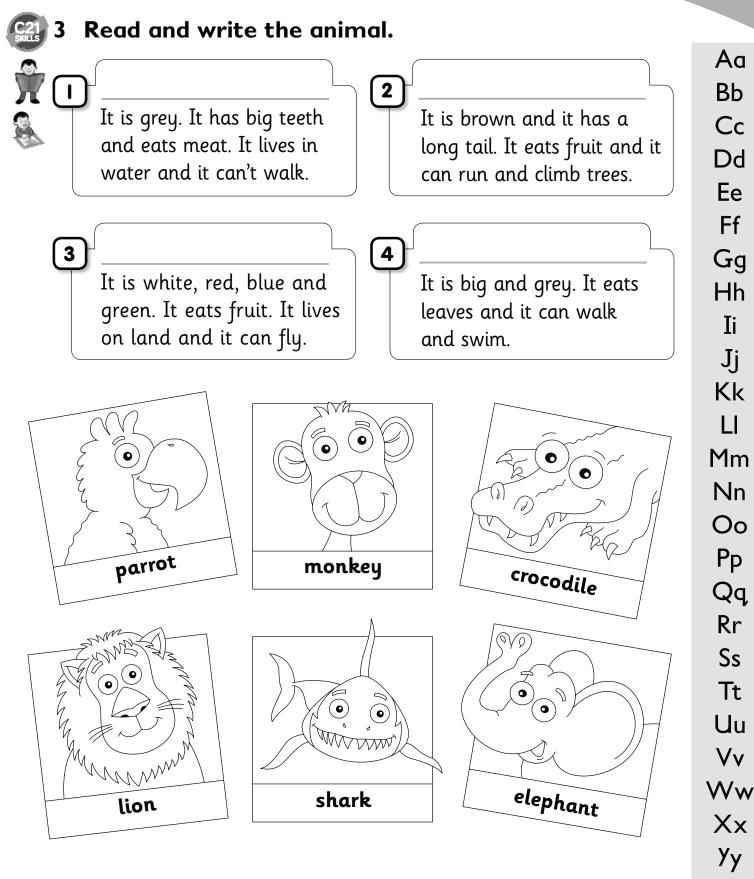
<b>%</b> 1 89	Listen and		fruit in v	water
		What does it eat?	Where does it live?	What can it do?
	monkey		on land	climb
2	shark	fish		swim
3	parrot	fruit	on land	
4				





Unit 7 At the Shop

Lesson 5




113


Zz




#### Read and match. Write the numbers.








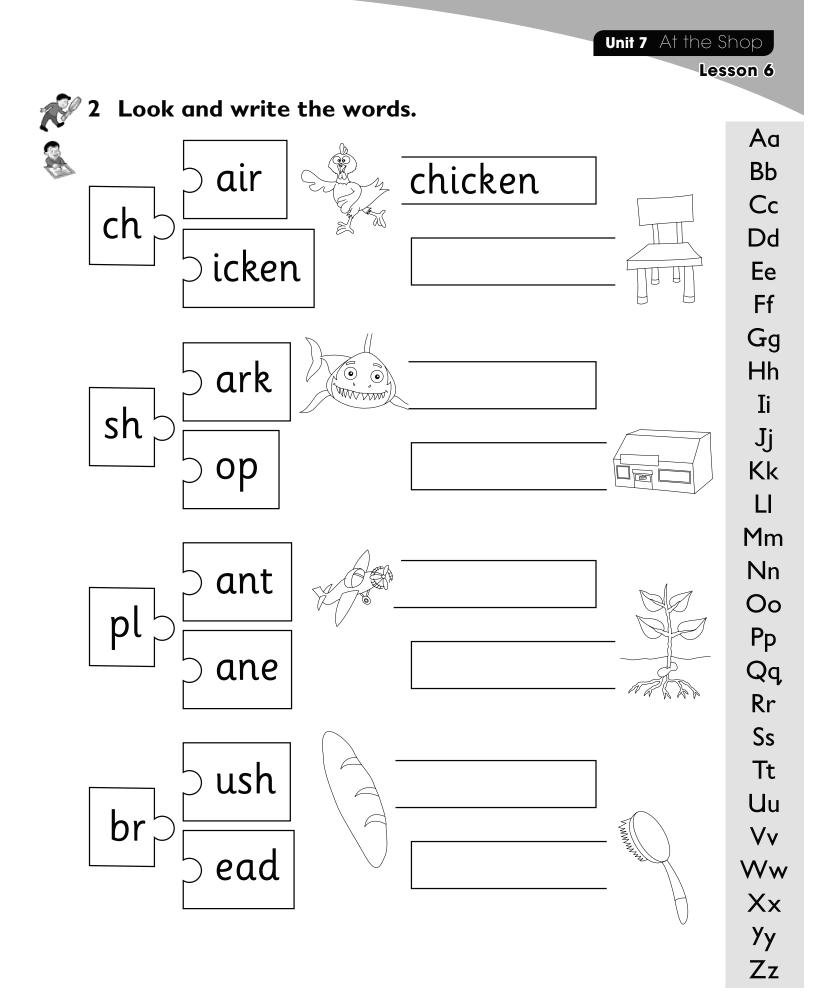




- 1. I'm watching TV.
- 2. I'm singing my favourite song.
- 3. I'm drawing a picture. 6. I'm washing my face.




- 4. I'm reading a book.
- 5. I'm brushing my teeth.




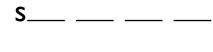



Write these words.






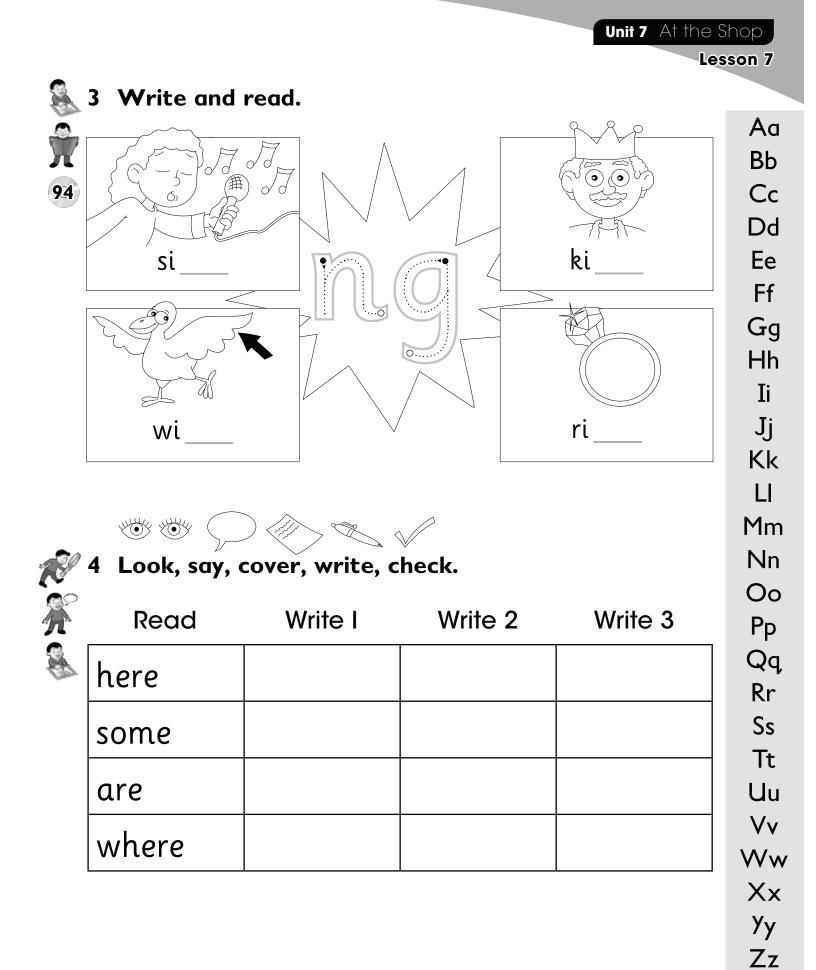








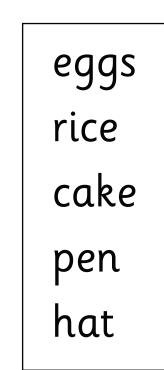
- It's cold and snowy.
- It's cloudy and rainy.
- It's hot and sunny.
- It's windy.

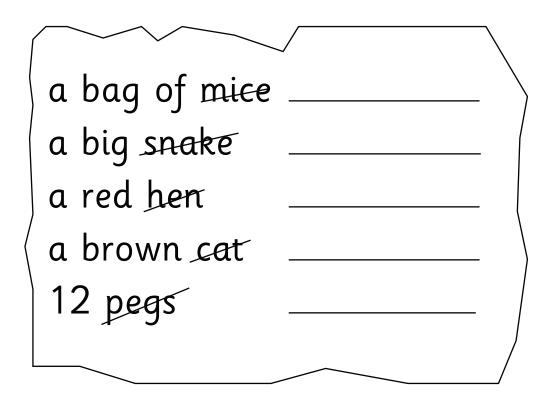


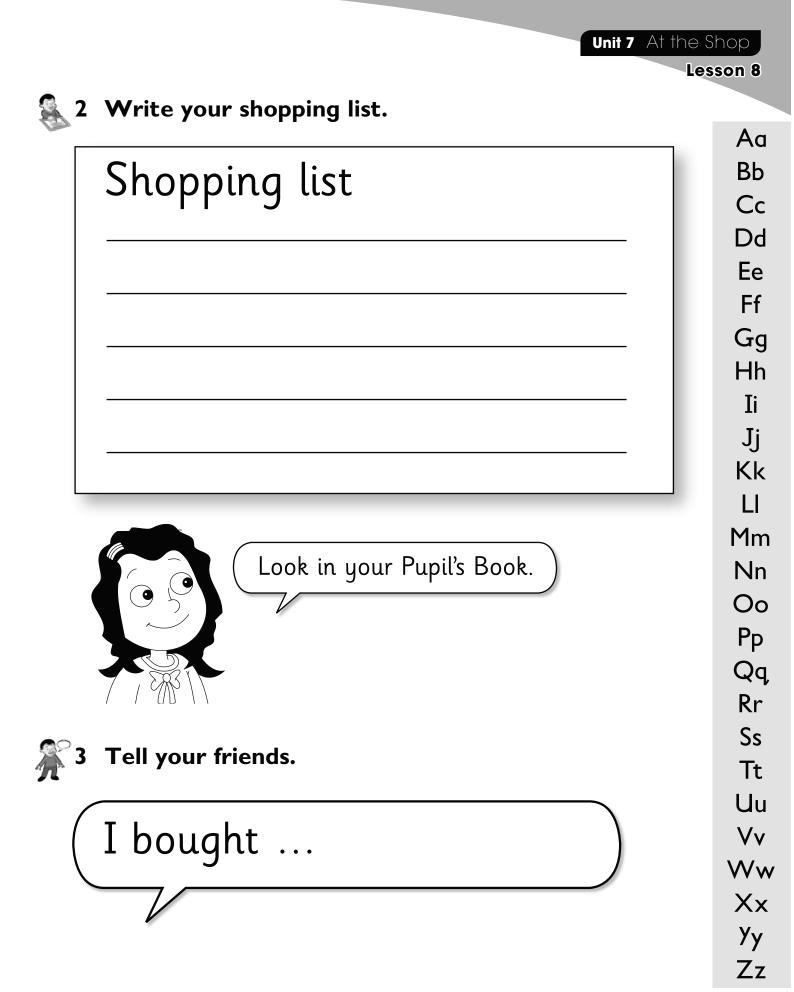
117

Unit 7 At the Shop Lesson 8 Write the correct words.










## Revision

Lesson 1

Unit 8

### 1 Look and write the words.



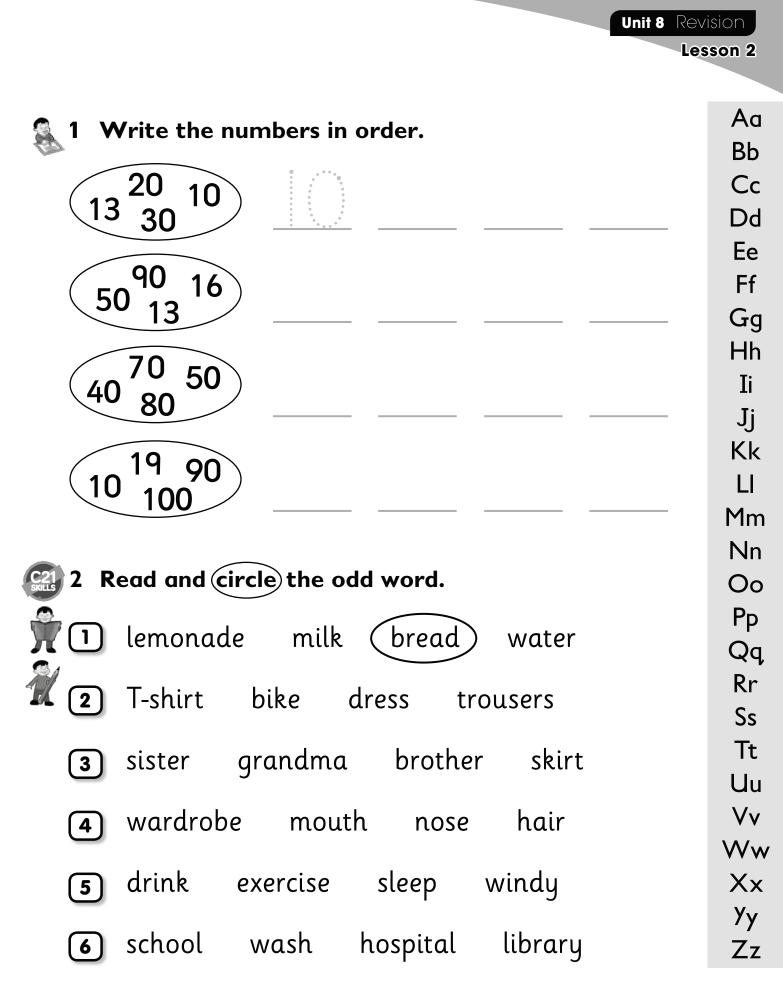
big box carrots cooking left rainy scarf sleep triangle wings yellow


#### Across

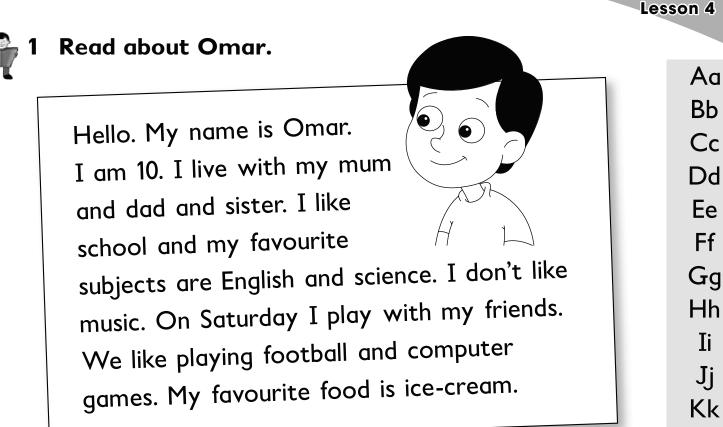
- 1 At 9 o'clock, I go to bed and go to \_\_\_\_\_.
- **3** I bought a \_\_\_\_\_ of eggs.
- **5** It has 3 sides. What is it?
- 6 A mouse is small, an elephant is \_\_\_\_\_.
- 7 It's \_\_\_\_\_ today. I need my umbrella.
- **9** Look \_\_\_\_\_, then look right. Cross the road.
- 10 A bird has 2 \_\_\_\_\_ and a beak.

#### Down

- 1 It's cold today. I'm wearing a long \_\_\_\_\_.
- **2** My mum is in the kitchen. She's <u>lunch</u>.
- 4 They're long and orange. Rabbits like them.
- 8 It's my favourite colour.









#### What about you?

	Name:	Γ	Draw your face
	Age:		
	Family:		
	I live in:		
	On Saturday:		
	My favourite food:		
- 1			

Aa Dd Gg Kk LI Mm Nn Oo Pp Qq Rr Ss Tt Uu Vv Ww Xx Уу Zz

**Unit 8** Revision

# **Spelling Tests**



## 1 Write.

Unit 1

#### Unit 2

1	
2	
3	
4	

1	
2	
3	
4	

#### Unit 3

1	
2	
3	
4	

#### Unit 5

1	
2	
3	
4	


### Unit 6

1	
2	
3	
4	


## Unit 7




Å			
armchair	bakery	balloon	basin
bath	bathroom	bear	bedroom
pee	bench	blanket	boat
bottle	yod	bread	breakfast




	Cap	circle	computer	crayon
	can of lemonade	chicken	comb	≥ S
	came	cheese	cloudy	COLN
Å		<b>ل حقوق محفوظة لـ مركز المناهج</b>	classroom	cooker



desk	ear	face	frog
cnb	driver	exercise	fridge
crown	dress	elephant	floor
crocodile	donkey	elbox	farmer




hen	lesson	living room	nose
grasshopper	kitchen	litter	mouth
blog	king	lights	motorbike
garden	hospital	library	marker




Å			
notebook	olives	paper	park keeper
parrot	pencil case	pencil sharpener	picture
pillow	plane	plant	plate
puod	present	buzzle	rainy

جميع الحقوق محفوظة لـ مركز المناهي التعليمية والبحوث التربوية ـ ليبيا




Ľ	rice	root	seed
<b>Yupy</b> الحقوق محفوظة لـ مركز المناهح	shelf	shirt	shoes
shoulders	shower	skirt	slide
smartphone	snowy	socks	bjos



λuuns	tongue	trainers	T-shirt
stone	toes	train	truck
stem	tin	towel	trousers
Bandre التعليمية والبحوث التربوية-ليبيا	<b>SXGGTS</b> الحقوق محفوظة لـ مركز المناهي	toothbrush	triangle

ď



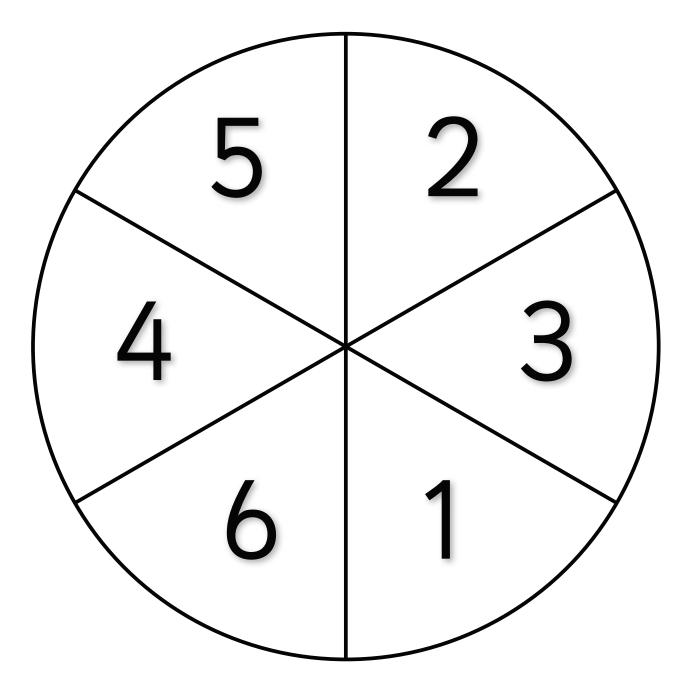
		- - - - - - - - - - - - - - - - - - -
	, , , , , , , , , , , , , , , , , , ,	, , , , , , , , , , , , , , , , , , ,
windy		
	I I I I I I I I	
Ð		
rob		
التعليمية واليحوث التريويت ليسا		
م التعليمية الشعمية التربيمية التربي	الحقوق محفوظة لـ مركز المناهم	



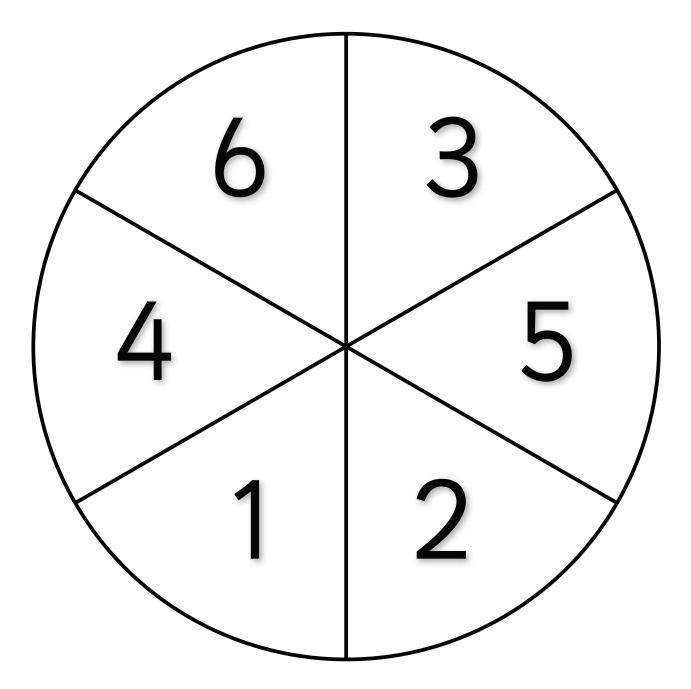
Y



## Game Circle 1



## Game Circle 2



*English for Libya* Primary 4 has been specially developed for pupils in Primary Grade 4.

Components of English for Libya Primary 4

- Pupil's Book
- Activity Book
- Teacher's Book
- Audio
- Teacher Resources

The Pupil's Book presents new language and provides opportunities to practise English using a variety of reading and listening materials, including conversations, rhymes, stories and songs. It also contains a Picture dictionary of key vocabulary for each unit and word cards that pupils can cut out and use at home.

The Activity Book contains stimulating activities to consolidate learning and to practise reading and writing. Progressive handwriting exercises are designed to give pupils confidence and to prepare them for the beginning of independent writing.

The Teacher's Book contains an introduction with practical advice and procedures for using the course effectively. The underlying methodology is explained, and the teaching techniques used in the course are highlighted. Step-by-step procedures for individual lessons provide a solid framework for lesson preparation. Appendices at the end of the book provide essential reference for the teacher.

The Audio contains recordings of all the conversations, rhymes, stories and songs.

Teacher Resources accompanying the course comprise posters, picture cards and word cards. These can be used by the teacher to provide a more personalized set of materials for stimulating classroom interaction.

لمصادر تعليميَّة إضافيَّة يرجى زيارة الموقع For more resources, visit: www.englishforlibya.com

«عزيزى التلميذ محافظتك على الكتاب المدرسي قيمة حضارية»



جميع الحقوق محفوظة لـ مركز المناهج المعليمية والبحوثة الغربوية ـ ليبيا

10020404