



English for Libya Primary 4 Pupil's Book State of Libya Ministry of Education Curricula and Educational Research Centre

Published by Garnet Publishing Ltd. 8 Southern Court, South Street, Reading RG1 4QS, UK

First edition, copyright © 2019 Garnet Publishing Ltd.

The right of the authors to be identified as authors of this work has been asserted by them in accordance with the Copyright, Designs and Patents Act 1988.

All rights reserved. No part of this publication may be reproduced, stored in a retrieval system, or transmitted in any form or by any means, electronic, mechanical, photocopying, recording, or otherwise, without the prior written permission of the C.E.R.C (Libya). Any person who does any unauthorized act in relation to this publication may be liable to criminal prosecution and civil claims for damages.

إشراف: لجنة من مركز المناهج التعليميّة والبحوث التربويّة

CONTENTS

Unit 1 At School
Unit 2 At the Park
Unit 3 At Home
Unit 4 Revision
Unit 5 Healthy Habits
Unit 6 Around Town
Unit 7 At the Shop 103
Unit 8 Revision 121
Picture Dictionary

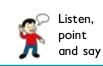
Book Map

	UNIT 1 At School Page 7	UNIT 2 At the Park Page 25	UNIT 3 At Home Page 43	UNIT 4 Revision Page 61
Theme vocabulary	 chair, desk, ruler, pen, pencil, rubber, board, marker, notebook, pencil case, crayon, pencil sharpener, paper hand, head, foot, elbow, shoulder, arm, toe, body, leg, knee, finger, thumb, hair, ear, eye, nose, teeth, mouth, tongue Numbers 1–10 in, on, under, between, next to Spelling words: is, have, has, what 	 jump, run, skip, cycle, swim, sing, hop frog, mouse, cow, camel, hen, donkey, snake, bee, dog ice-cream, cake, apples, rice, fish, corn, bread, chicken, cola, ice cap, scarf, trousers, pegs, skirt, shirt, trainers, shoes balloons, lights, presents, cards, fun, cups, ice, plates red, pink, green, blue, yellow, purple, orange, brown, grey, white, black Spelling words: he, she, the, does 	 dad, mum, sister, baby sister, brother, grandma, grandpa, aunt, uncle wardrobe, bin, shelf, lamp, pillow, floor, table, computer, chair, bed, robot, trainers, mat, blanket wake up, get dressed, eat breakfast, go to school, eat lunch, watch TV, read a book, go to sleep, draw, play, read, listen to music, sleep in my room, in the park, at school in the morning/afternoon, at night, at 6 o'clock Numbers 1–15 Spelling words: you, they, can, can't 	 under the bed, next to the table, under the chair, in the wardrobe, on the mat, in the bed, on the chair, between the table and the wardrobe
Language	 Hello, what's your name? My name's Omar. How old are you? I'm 8. How are you? I'm fine, thank you. Where's the pencil? It's on/under/next to the table. It's in the book. It's between the ruler and the rubber. Stand up. Sit down. Listen. Look. Jump up. Turn around. Clap your hands. I have short hair and a big nose. I have big ears. I have ten toes. He has a small mouth. She has big eyes. It has four eyes. Who is it? 	 I can jump. She can swim and run. I can't sing. What colour is a zebra? It's black and white. I like ice-cream. Can it fly? Yes, it can. Can it climb? No, it can't. Is it a bee? Yes, it is. I like bread. I don't like fish. She is wearing a red skirt. He is wearing blue jeans. 	 How many brothers/sisters have you got? There is a lamp. There are five books on the shelf. There is a big wardrobe. How many lights are there? I listen to music in my room. After school, I go to the park with my friends. In the morning, I wake up and get dressed. What's the time? It's three o'clock. What time do you go to bed? I go to bed at nine o'clock. What time does Hassan wake up? At six o'clock. 	 He's wearing She's wearing It's her. It's his grandma. What is it? He kicked it. He spun it. He headed it. He bounced it.
Icon K	and Ount	衫 Do		isten 🖌 Listen nd do Mand find
















Make

4 جميع الحقوق محفوظة لـ مركز المناهج التعليمية والبحوث التربوية ـ ليبيا

UNIT 5 Healthy Habits Page 67	UNIT 6 Around Town Page 85	UNIT 7 At the Shop Page 103	UNIT 8 Revision Page 121
 sleep, wash, drink, brush my teeth, comb my hair, exercise, eat healthy food, play with your friends, go to sleep, healthy, unhealthy twist, hop, bend, jump school, lesson, English, Arabic, RE, science, maths, PE, music, art living room, kitchen, bedroom, bathroom, sofa, armchair, TV, cooker, fridge, table, bed, blanket, lamp, wardrobe, mat, bath, basin, toilet, shower triangle, circle, square, rectangle Days of the week Numbers 1–20 Spelling words: do, don't, your, how 	 park, school, supermarket, bakery, hospital, library truck, car, plane, bus, bike, motorbike, boat, on foot plant, flower, seed, root, shoot, leaf, bud, stem, soil, ground, water, rain, shower, light, sun in front of, behind pick up the litter, empty the bins, cut the grass, sweep up broken glass, water the flowers Numbers 30, 40, 50, 60, 70, 80, 90, 100 Spelling words: by, then, next, who 	 loaf of bread, bunch of carrots, can of lemonade, bottle of water, bag of rice, tin of beans, box of eggs monkey, parrot, elephant, lion, crocodile, shark, frog, fish wing, body, tail, beak, leg, foot on land, in water singing, drawing, brushing my teeth, washing my face, reading, watching TV, skipping, playing football, writing, running, swimming, washing, sleeping, shopping cold, hot, snowy, sunny, rainy, windy, cloudy Spelling words: here, some, are, where 	
 Fish is healthy. Are you healthy? Do you exercise? Yes, I do. Do you eat healthy food? No, I don't. Do we have any? Yes, we do. No, we don't. Do six hops and four jumps. Do you like English? Yes, I do. What's your favourite lesson? It's maths. My house has a living room. It has sixteen triangles. It's a toy. What is it? It's a kite. 	 This is my town. There is a supermarket and a cinema but there isn't a park. Where is the bakery? The bakery is next to the supermarket. The school is opposite the park. Look left. Look right. Turn left. Turn right. How do you go to school? I go by bike/on foot. Five children go to school on foot. How tall is the cat? It's 48 centimetres. Who is behind the farmer? The boy is in front of the girl. In the morning I wake up. Then I get dressed. 	 Can I have some rice, please? Yes, here you are. I bought a box of eggs. I bought some carrots. It is small and quiet. It likes to sleep. It can talk. It eats carrots. It is grey. It lives in water and it can't walk. It's a shark. Where does it live? On land. In water. I'm watching TV. He's skipping. She's writing. They're swimming. What's the weather like? It's cloudy and windy. It's hot. I'm thirsty. I'm taking a photo. 	• What's she doing? She's doing a puzzle.






Unit 1 At School

Lesson 1 p.8	Hello, what's your name? My name's
and p.9	Omar. Hello, how are you? I'm fine,
	thank you. How old are you? I'm 8.
Lesson 2 p.10	chair, desk, ruler, pen, pencil, rubber,
and p.11	board, marker, notebook, pencil case,
	crayon, pencil sharpener, paper
	Stand up. Sit down. Listen. Look.
	Jump up. Turn around. Clap your hands.
Lesson 3 p.12	Where's the pencil?
and p.13	between, on, in, next to, under
Lesson 4 p.14	hand, head, foot, shoulder, arm, toe,
and p.15	body, leg, knee, elbow, finger, thumb
	Numbers 1–5
Lesson 5 p.16	Numbers 1–10
and p.17	How many skips? nod of the head
Lesson 6 p.18	hair, eye, nose, mouth, tongue, teeth,
and p.19	ear, big, small, long, short
Lesson 7 p.20	How many?
and p.21	
Lesson 8 p.22	Story: magic, picture, shelf, wall
and p.23	

Unit 1 **At School** Lesson 1 Listen, look and say. \mathbb{R} • 1 ◉ • Omar **My Friends** Ben Reem 0 Sally Adam Ask and answer. 2 Hello, what's My name's your name? Omar.



Unit 1 At School

Lesson 1



Unit 1 At School

0

າມການ

Lesson 2



Say the rhyme.

Image: Constraint of the second se

Jump up, Turn around, Clap your hands, Sit down.

Aa Bb Cc Dd Ee Ff Gg Hh Ii Jj Kk H Mm Nn Oo Pp Qq Rr Ss Tt Uu Vv Ww Xx Уу Zz

ି (ଚ

Lus

man


The

At School



Listen, point and say.






جميع الحقوق محفوظة لـ مركز المناهج التعليمية والبحوث التربوية ـ ليبيا

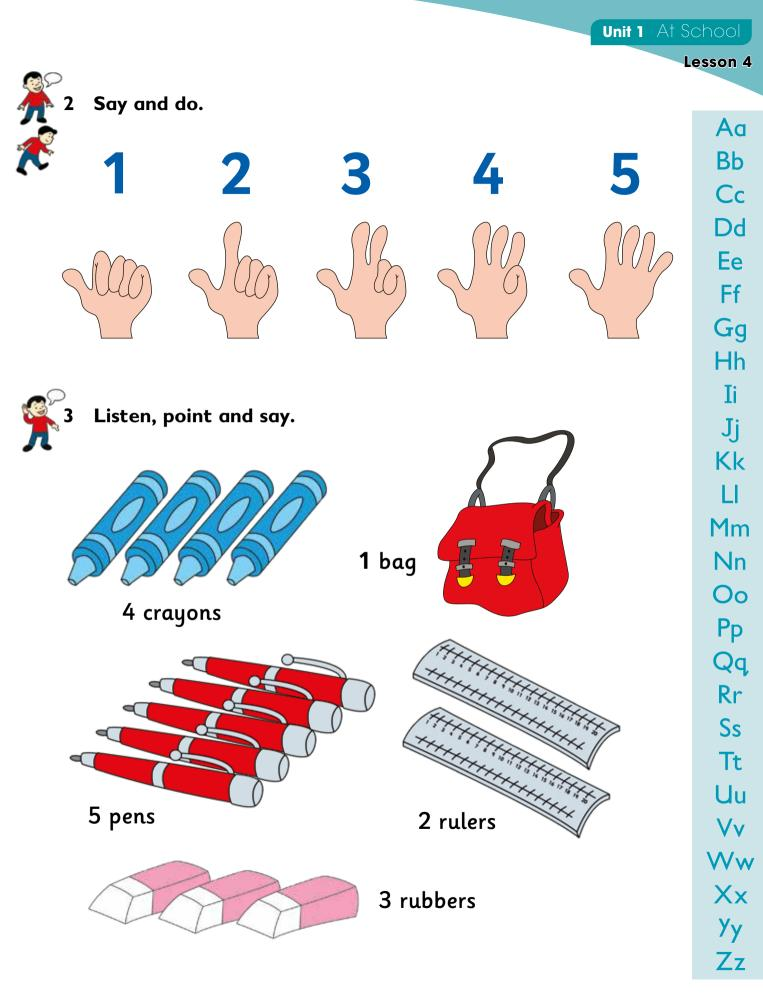




Listen and match.



جميع الحقوق محفوظة لـ مركز المناهج التعليمية والبحوث التربوية ـ ليبيا



جميع الحقوق محفوظة لمركز المناهج التعليمية والبحوث التربوية ليبيا


Unit 1 At School

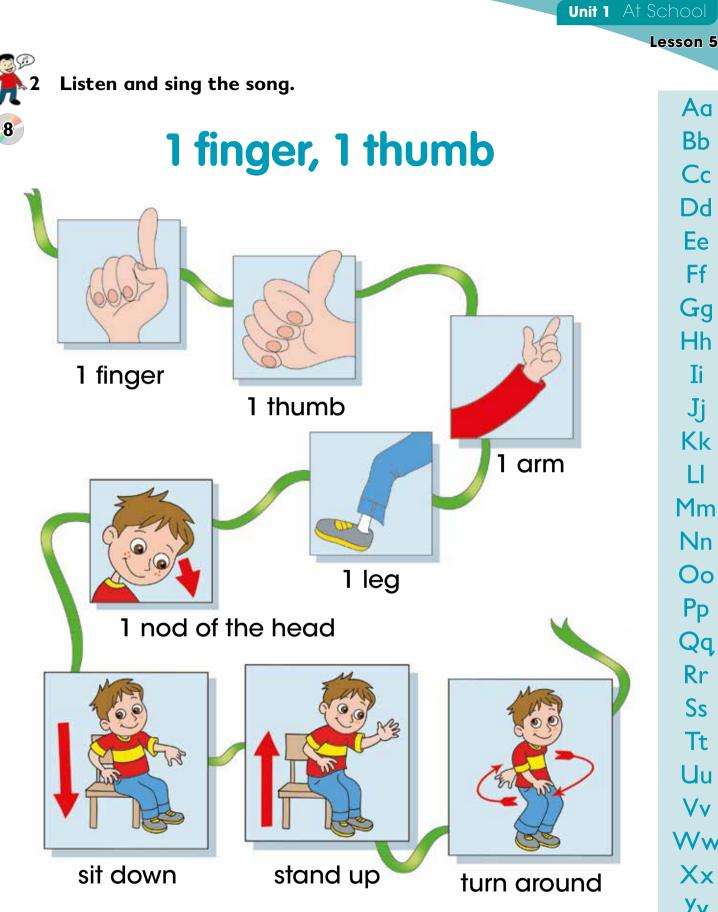
Lesson 5

Play Time





Listen and count.







Cc Dd Gg Hh Kk Mm Nn Oo Qq Uu Vv Ww Xx Уу Zz





جميع الحقوق محفوظة لـ مركز المناهج التعليمية والبحوث التربوية ـ ليبيا





Aa Bb Cc Dd Ee Ff Gg Hh Ii Jj Kk L I Mm Nn Oo Pp Qq Rr Ss Tt Uu Vv Ww Xx Уу Zz

The Magic Pencil



جميع الحقوق محفوظة لـ مركز المناهج التعليمية والبحوث التربوية ـ ليبيا 22



Aa Bb Cc Dd Ee Ff Gg Hh Ii Jj Kk LI Mm Nn Oo Рр Qq Rr Ss Tt Uu Vv Ww Xx Уу Zz

Unit 1 At School

Lesson 8

Now I can ...

- greet people.
- name things in the classroom.
- name parts of my body and face.
- count to 10.
- use big, small, long and short to describe things.
- say where things are.











Unit 2 At the Park

Lesson 1 p.26	I can jump / hop / swim / sing / cycle /
and p.27	skip / run. She can swim and run.
Lesson 2 p.28	I can't skip / cycle / sing / hop.
and p.29	red, blue, yellow, pink, orange, green,
	white, brown, grey, purple, black
	What colour is a zebra? It's black and white.
Lesson 3 p.30	frog, mouse, cow, camel, hen, donkey,
and p.31	snake, bee, dog Can it fly / run / climb / jump? Yes. No.
Lesson 4 p.32	ice-cream, cake, apples, fish, bread,
and p.33	rice, corn, chicken
	I like ice-cream / cake / bread.
Lesson 5 p.34	I don't like Do you want some fish?
and p.35	No thanks. I don't like fish.
	cola, ice, cups, plates, balloons, lights, soup,
	dates, robots, kites, presents, cards, fun
Lesson 6 p.36	cap, trousers, pegs, shirt, dress, skirt,
and p.37	trainers, shoes, red shirt, blue trousers,
	orange cap, black shoes
Lesson 7 p.38	He is wearing She is wearing
and p.39	
Lesson 8 p.40	Story: clever, crow, thirsty, jug, drink,
and p.41	think, idea, stone



At the Park

Hello!







Aa

Bb

Cc

Dd

Ee

Ff

Gg

Hh

Ii

Jj

Kk

Ш

Mm

Nn

Oo

Pp

Qq

Rr

Ss

Tt

Uu

Vv

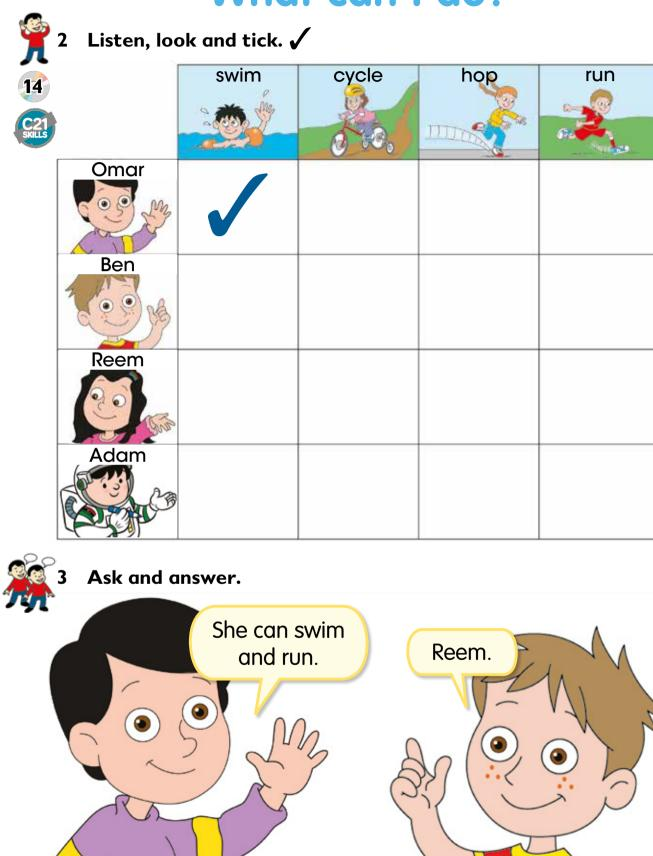
Ww

Xx

Уу

Zz

What can I do?

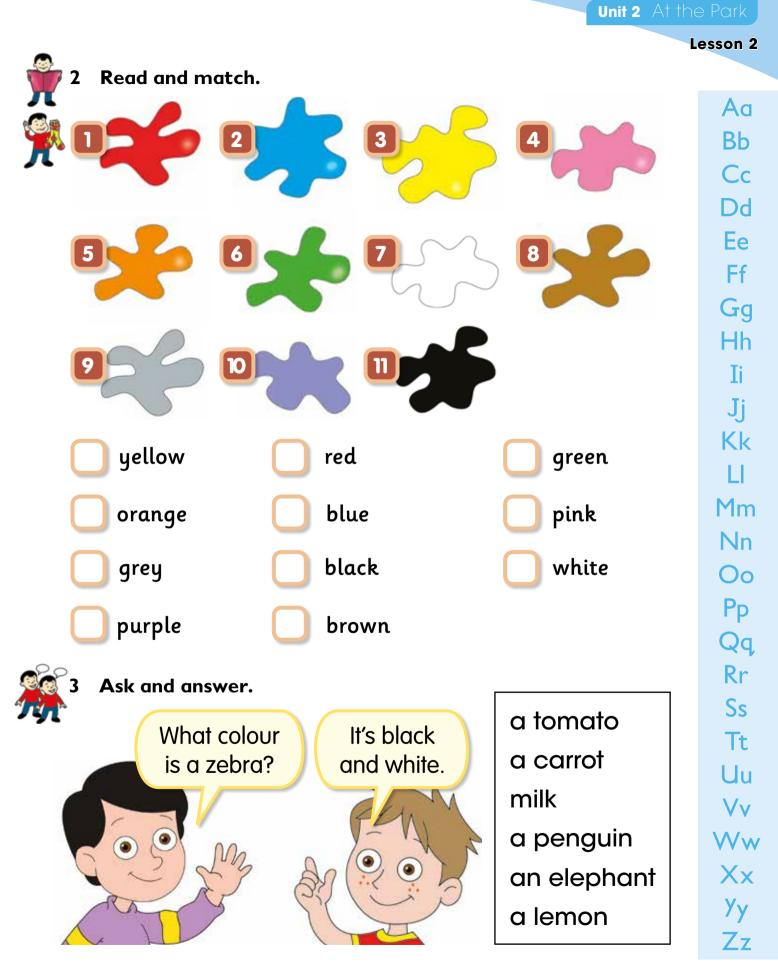


I can't ...



Listen and say the name.








Animals

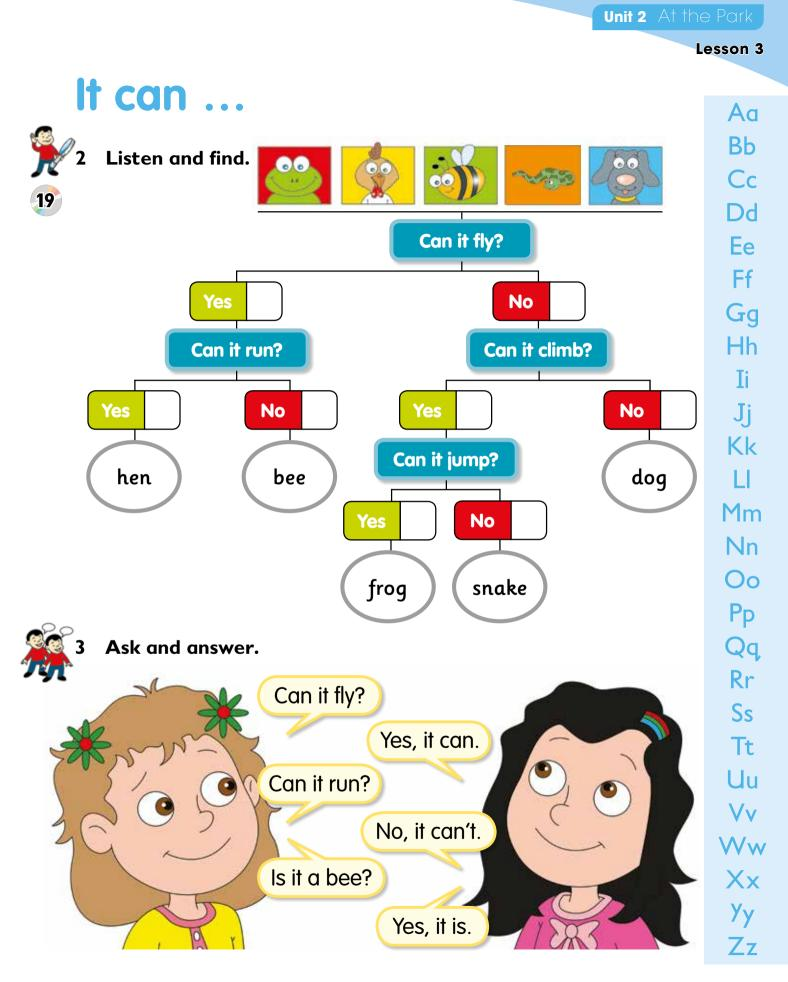
17 18 1

Listen, point and say.









Food





Aa

Bb

Cc



Listen and say the rhyme.

I like ...


I like ice-cream.
I like ice-cream.
I like cake.
I like cake.
I like rice and chicken.
I like rice and chicken.
I like bread.
I like bread.

Zz

I don't like ...



MII



18 AB







Listen and sing the song.



Happy Days

Chicken and rice, Cola and ice, Apples and cakes, Cups and plates.

Balloons and lights, Robots and kites, Presents and cards, Stories and fun.


Aa Bb Cc Dd Ee Ff Gg Hh Ii Jj Kk Ш Mm Nn Oo Pp Qq Rr Ss Tt Uu Vv Ww Xx Уу Zz

Lesson 6



1

Listen, point and say.





جميع الحقوق محفوظة لـ مركز المناهج التعليمية والبحوث التربوية ـ ليبيا

Lesson 7

What are they wearing?




Listen, point and say the numbers.

He is wearing ...






She is wearing ...





Lesson 8

The Clever Crow



جميع الحقوق محفوظة لـ مركز المناهج التعليمية والبحوث التربوية ـ ليبي

Unit 2 At the Park

Lesson 8




Aa Bb Cc Dd Ee Ff Gg Hh Ii Jj Kk Ш Mm Nn Oo Pp Qq Rr Ss Tt Uu Vv Ww Xx Уу Zz

Now I can ...

- say what I can and can't do.
- say the colour of things.
- name animals.
- say what animals can and can't do.
- name food and say what food I like and don't like.
- name different clothes.













Lesson 2 p.46	dad, mum, sister, baby sister, brother, grandma, grandpa, uncle, aunt I love my family and they love me! wardrobe, bin, shelf, lamp, pillow, floor,
and p.47	table, computer, chair, bed, robot, trainers, mat, blanket There are 4 balls. There is a robot.
Lesson 3 p.48 and p.49	How many lights are there? Numbers 1–15
Lesson 4 p.50	I draw / play / read / listen to music /
and p.51	sleep in my room / at school / in the park / on the school bus
Lesson 5 p.52 and p.53	wake up, get dressed, eat breakfast, go to school, eat lunch, watch TV, play games, read a book, go to sleep, morning, afternoon, night-time, say rhymes, close eyes
Lesson 6 p.54 and p.55	I do my homework. I help Dad. I tidy my room. I play games. I draw pictures. I brush my teeth. I wash my face. I brush my hair.
Lesson 7 p.56 and p.57	What's the time? It's 6 o'clock. I wake up at 6 o'clock. I eat breakfast at 7 o'clock.
Lesson 8 p.58 and p.59	Story: find, can't find, toy snake, wardrobe




At Home

Lesson 1

My Family 28

Listen, point and say. 1



Lesson 1

I love my family!







Aa Bb Cc Dd Ee Ff Gg Hh Ii Jj Kk LI Mm Nn Oo Pp Qq Rr Ss Tt Uu Vv Ww Хx Уу Zz







Lesson 2



Aa Bb Cc Dd Ee Ff Gg Hh Ii Jj Kk ш Mm Nn Oo Pp Qq Rr Ss Tt Uu Vv Ww Хx Уу Zz

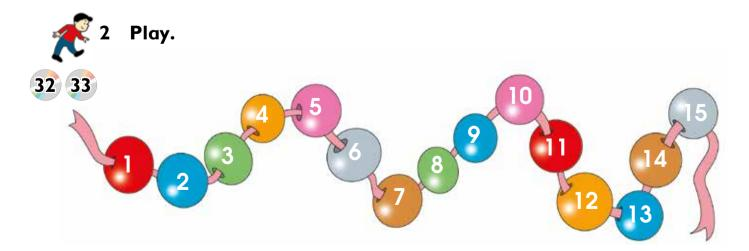
Lesson 3

Happy Days



Look, count and say.







In My Room

Unit 3 At Home

Lesson 4



On the Bus



Listen and say the rhyme.


On the School Bus

I go to school on the school bus. I sit with my friends on the school bus. I talk to my friends on the school bus. I read my books on the school bus. I play games on the school bus. It's very good fun on the school bus! Let's all go on the school bus!



Unit 3 At Home

Lesson 4







Listen and say the rhyme.

Reem's Day





It's morning, morning, Wake up, get dressed, Eat breakfast, school bus.



It's afternoon, afternoon, Read books, say rhymes, Eat lunch, play games.



It's night-time, night-time, Brush teeth, wash face, Close eyes, go to sleep.

Aa Bb Cc Dd Ee Ff Gg Hh Ii Jj Kk н Mm Nn Oo Pp Qq Rr Ss Tt Uu Vv Ww Xx Уу Zz


Lesson 6


Ben's Afternoon



Listen, look and read.














Lesson 6

Aa

Reem is sleepy.



Listen, look and read.



I brush my teeth.



I brush my hair.



I wash my face.



1 play games

My

Day

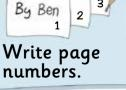
By Ben


Write.

Tie.

I go to sleep.









جميع الحقوق محفوظة لمركز المناهج التعليمية والبحوث التربوية ليبيا

Lesson 7

What's the time?



Look, listen, point and say.



It's 6 o'clock.



It's 12 o'clock.



It's 7 o'clock.



It's 8 o'clock.



It's 3 o'clock.




It's 9 o'clock.

I wake up at six o'clock.




2

Listen, look and write.





Ask and answer.



Unit 3 At Home

Lesson 7

Lesson 8

Ben's Messy Room



Lesson 8



Aa Bb Cc Dd Ee Ff Gg Hh Ii Jj Kk LI Mm Nn Oo Рр Qq Rr Ss Tt Uu Vv Ww Xx Уу Zz


Now I can ...

- talk about my family.
- say the names of things in my bedroom.
- count to 20.
- talk about what I do in my room.
- talk about activities.
- say what time it is.

جميع الحقوق محفوظة لـ مركز المناهج التعليمية والبحوث التربوية _ ليبيا











Unit 4 Revision

Lesson 1	p.62	under the bed, next to the table, under the chair, in the wardrobe, on the mat, in the bed, on the chair, between the
		table and the wardrobe
Lesson 2	p.63	He's wearing She's wearing
		It's her. It's his grandma.
Lesson 3	p.64	What is it? It's a doll. It's a bicycle.
Lesson 4	p.65	He kicked it. He spun it. He headed it.
		He bounced it.

Unit 4

Revision

Is it?



Lesson 2 **My Big Family** Listen and find. 45 MA INVIL MA Whe MA (• _WAL 🍏 MA Whe Ma Ask and answer. He's wearing ... She's wearing ... It's her. It's his grandma.

Unit 4 Revision

جميع الحقوق محفوظة لـ مركز المناهج التعليمية والبحوث التربوية ـ ليبيا



Can I play? Listen and look. 46 W6







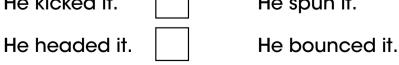






Look, match and say. He kicked it.

He spun it.



Lesson 4

Aa

Bb

Cc

Dd

Ee

Ff

Gg

Hh

Ii

Jj

Kk

LI

Mm

Nn

Oo

Рр

Qq

Rr

Ss

Tt

Uu

Vv

Ww

Xx

Уу


Zz

Now I can ...

- say where things are.
- talk about families.
- remember the names of things and animals.
- read a story and say what happened.











Unit 5 Healthy Habits

meat, healthy food, sleep, exercise, wash,
brush, drink, This is the way I wash my
face / brush my teeth / comb my hair /
go to sleep.
Do you wash / go to bed early / eat
healthy food / brush your teeth /
exercise / drink water? Yes, I do.
No, I don't. twist, bend, hop, jump
cakes, bread, eggs, tomatoes, cheese,
apples, chicken, rice
Do we have any rice? Yes, we do.
Do we have any chicken? No, we don't.
Do you like English? Yes, I do. What's
your favourite lesson? It's maths. Do you
like music? No, I don't. What about you?
bedroom, blanket, lamp, beds, mat, bath,
shower, bathroom, wardrobe, cooker,
fridge, table, kitchen, sofa, armchair, TV,
living room, basin, toilet, garden
Talk about your house. My house has
a living room and a kitchen. It has a
bathroom and three bedrooms.
triangle, square, circle, rectangle
How many triangles are there?
There are 11. What is it? It's a
Story: unhealthy, friends, race, runners,
help, exercise plan, won

Unit 5

Healthy Habits

Lesson 1



		Lesson 1
2 Listen and say the rhyme.		Aa
50 This is the way	/	Bb
		Сс
		Dd Ee
	This is the way	Ff
	brush my teeth.	Gg
		Hh
		l Ii Jj
	This is the way	Kk
SG MA THERE	wash my face.	LL
		Mm
		Mn Oo
		Pp
	This is the way	Qq
	comb my hair.	Rr
		Ss Tt
		Uu
		Vv
	This is the way	Ww
S.M.	go to sleep.	Хх Уу
		Zz

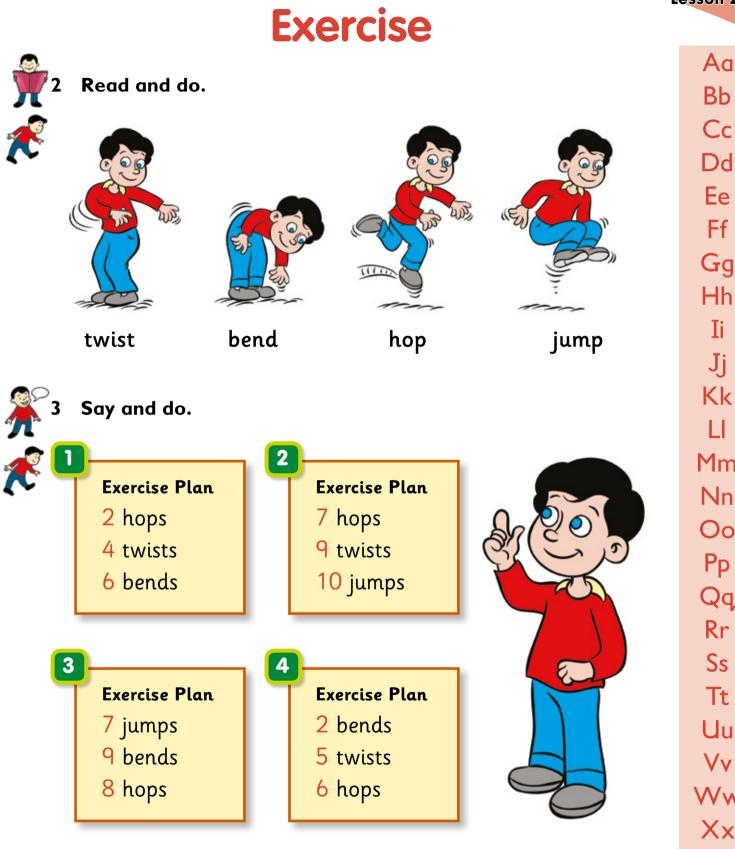
Unit 5 Healthy Habits

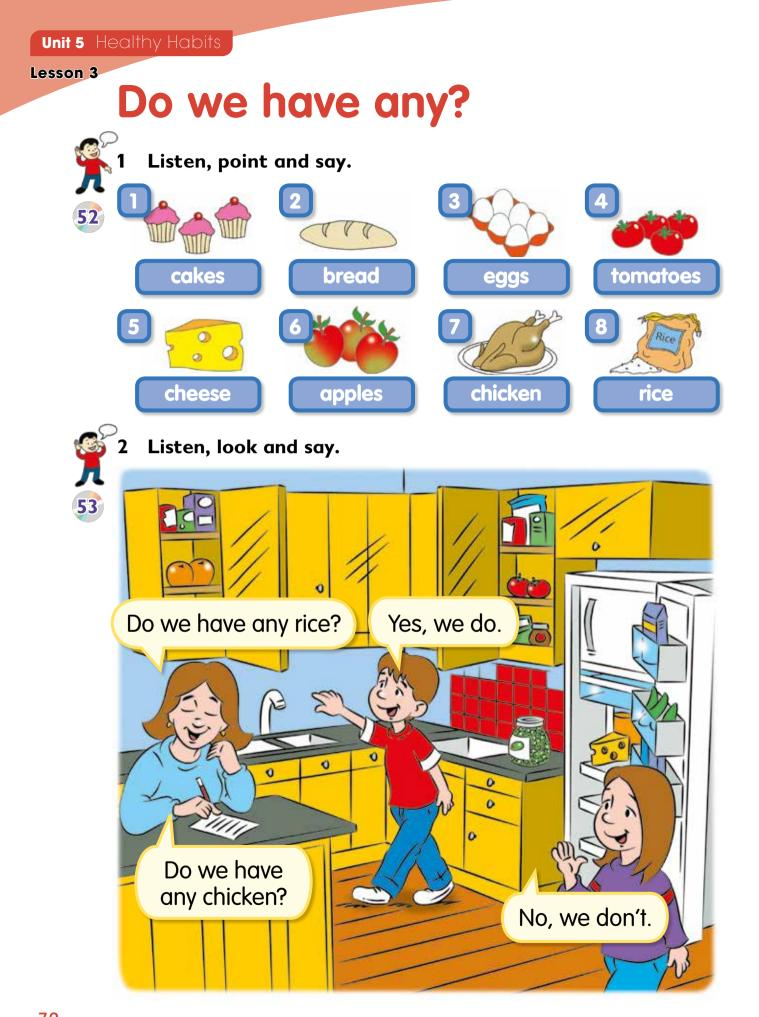
Are you healthy?



Unit 5 Healthy Habits

Lesson 2



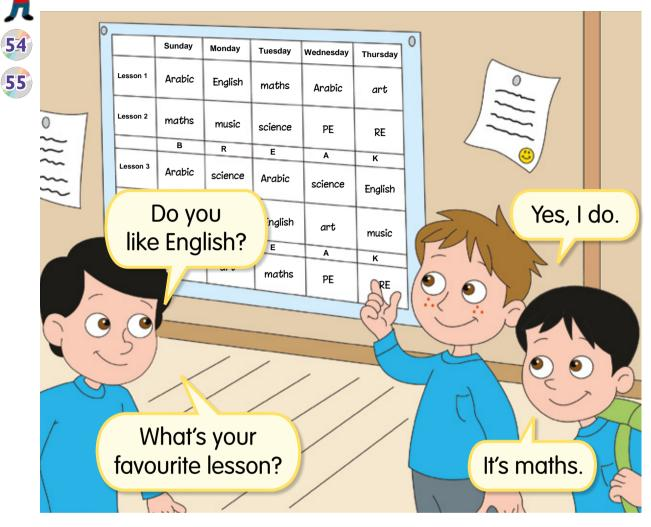


جميع الحقوق محفوظة لـ مركز المناهج التعليمية والبحوث التربوية ـ ليبيا



At My School

Listen, look and say.







My Favourite Lesson

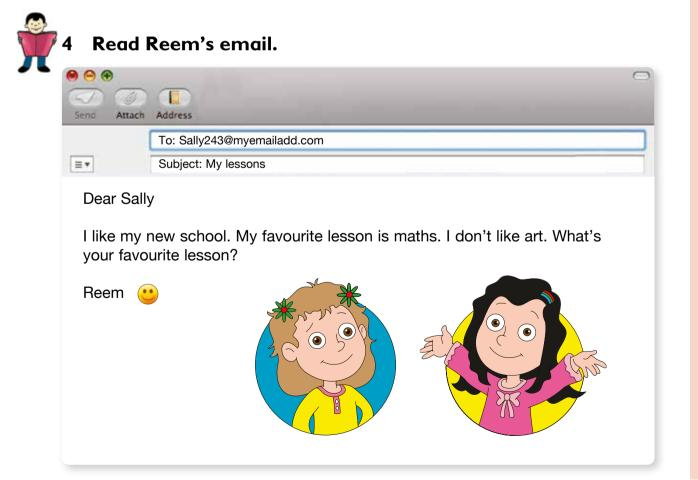


Listen and sing the song.

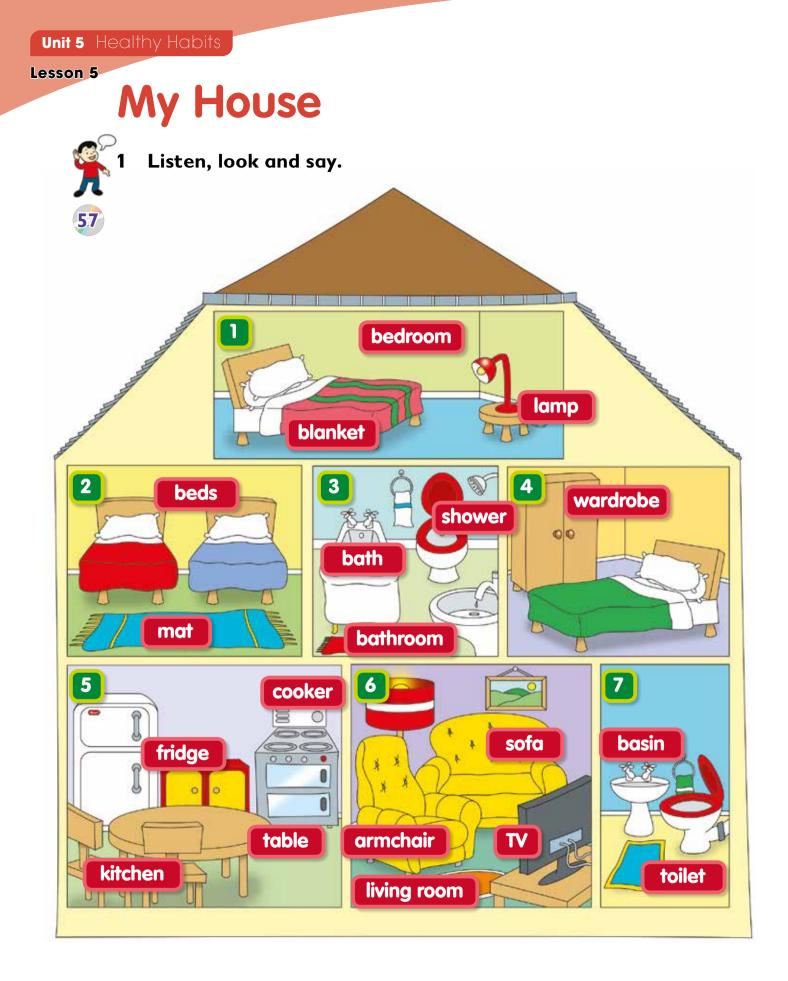
I like my lessons.

I like school. I like my lessons, too. I like school. What about you?

English, science, maths, PE. These are the lessons that we do. Arabic, music, art, RE. I like maths. What about you?



Aa Bb Сс Dd Fe Ff Gg Hh Ti Jj Kk Ш Mm Nn Oo Pp Qq Rr Ss T_t Uu Vv Ww Xx Уу Zz



In My Garden ...



Listen and sing the song.

There's a bear in my garden!



There's a bear in my garden! It's looking at me.

There's a boat in my garden! It's behind the tree.

There are frogs in my garden! They're hopping you see.

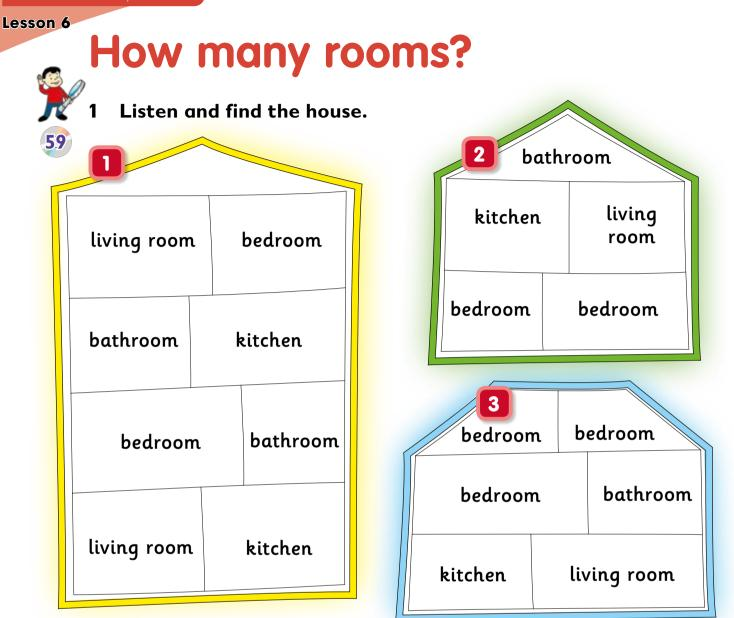


It's a tree in my garden! It isn't a bear.

It's a slide in my garden! It isn't a boat.

They are balls in my garden! There aren't any frogs.

Aa Bb Cc Dd Ee Ff Gg Hh Ii Jj Kk Ш Mm Nn Oo Pp Qq Rr Ss Tt Uu Vv Ww Xx Уу Zz





Talk about your house.

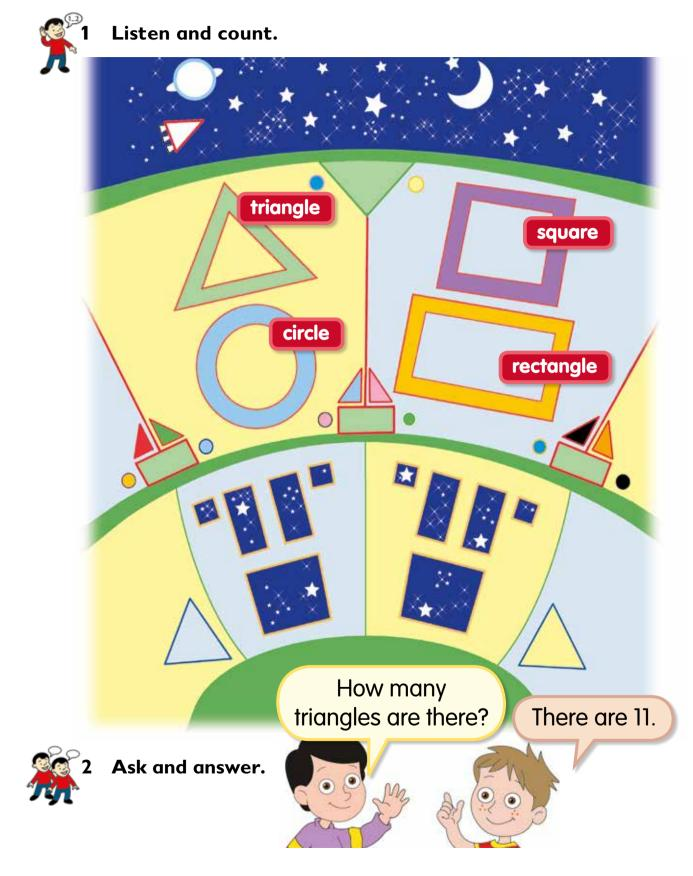
Talk about your house.

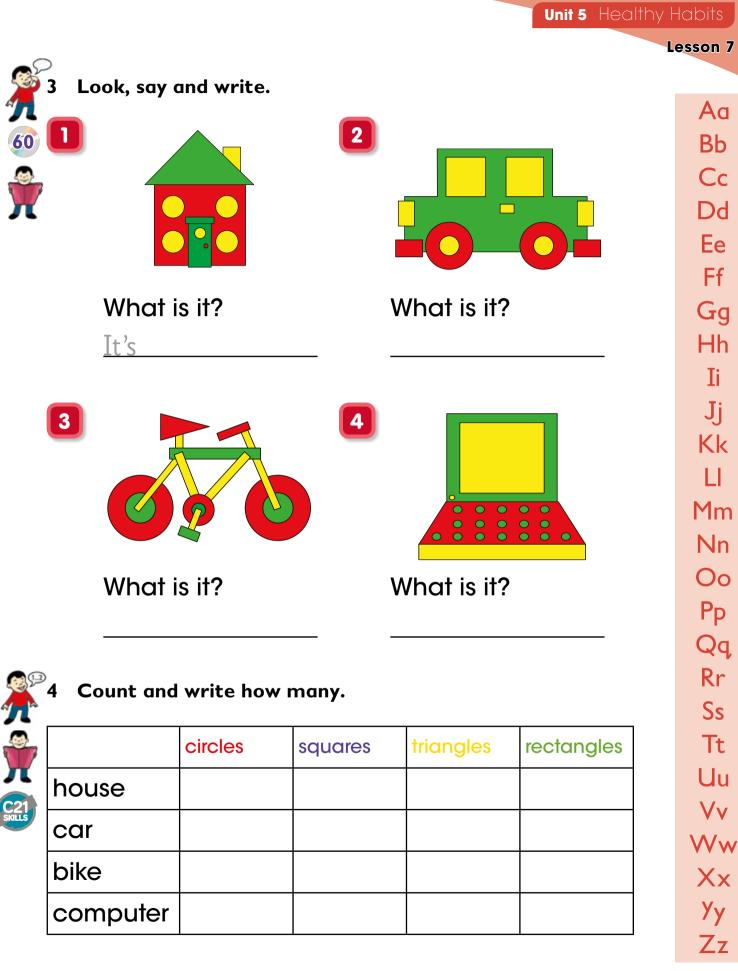
My house has a living room and a kitchen. It has a bathroom and 3 bedrooms.





I Like Maths





Roland's Race

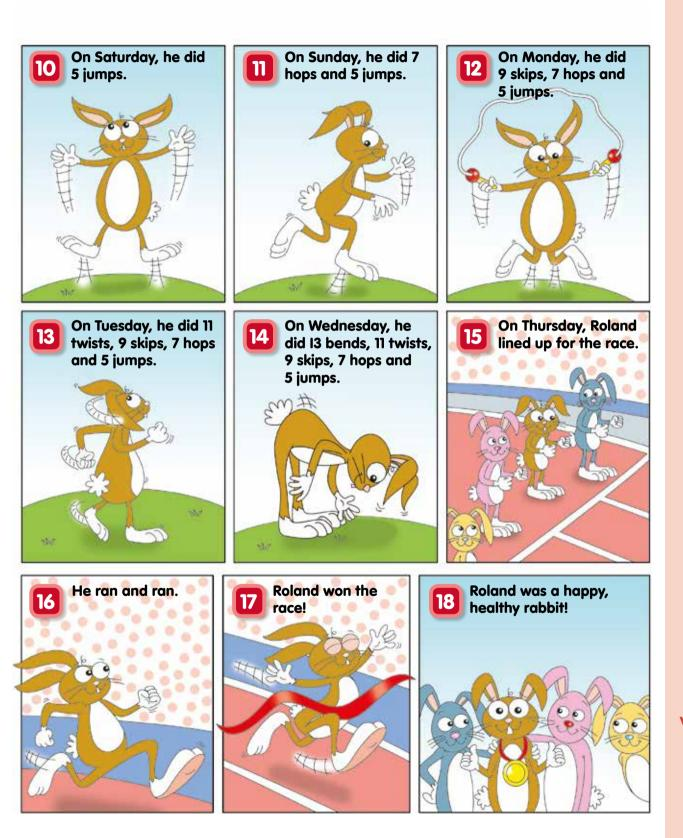


Listen, look and read.



Unit 5 Healthy Habits

Lesson 8




Aa Bb Cc Dd Ee Ff Gg Hh Ii Jj Kk L I Mm Nn Oo Pp Qq Rr Ss Tt Uu Vv Ww Xx Уу Zz

Now I can ...

- talk about health and healthy habits.
- answer questions about being healthy.
- say words for exercise.
- ask and answer about what food we have.
- talk about school lessons.
- talk about my house.
- talk about shapes.



















Lesson 1 p.86	school, park, hospital, supermarket, bakery,
and p.87	library, Look left. Look right. safe, cross
Lesson 2 p.88	This is my town. There is a supermarket
and p.89	and a bakery, but there isn't a library.
	turn left, turn right, Where is the?
Lesson 3 p.90	truck, motorbike, boat, car, plane, bike,
and p.91	train, bus, I go to school by car / bus /
	bike / train / plane. I go to school on foot.
Lesson 4 p.92	How tall is the rabbit? It's 38 cm.
and p.93	garden pond, hungry, ate
Lesson 5 p.94	light, flower, plant, seed, seeds, watering
and p.95	can, soil, water, ground, round, rain, shower
Lesson 6 p.96	First, the seed grows a root. Then it
and p.97	grows a shoot. Next, it grows some
	leaves. After that, it grows a stem.
	Then it grows a bud. Finally, it grows
	a flower. farmer, Who is behind the
	farmer? The boy! Yes. Who is in front
	of the cat? The dog. Yes.
Lesson 7 p.98	clean up the park, pick up the litter,
and p.99	empty the bins, cut the grass, sweep up
	the glass bottles, water the flowers
Lesson 8 p.100	Story: grasshopper, relaxing, carrying,
and p.101	working hard, collecting food, winter,
	beautiful, plenty of food, nothing, too
	busy, shared


Unit 6

Around Town

Lesson 1



Listen, point and say.



000

000

Ubya

0

RES

School Bus

00

Par

Lesson 1

Aa

Bb

Cc

Cross the Road



Listen and say the rhyme.

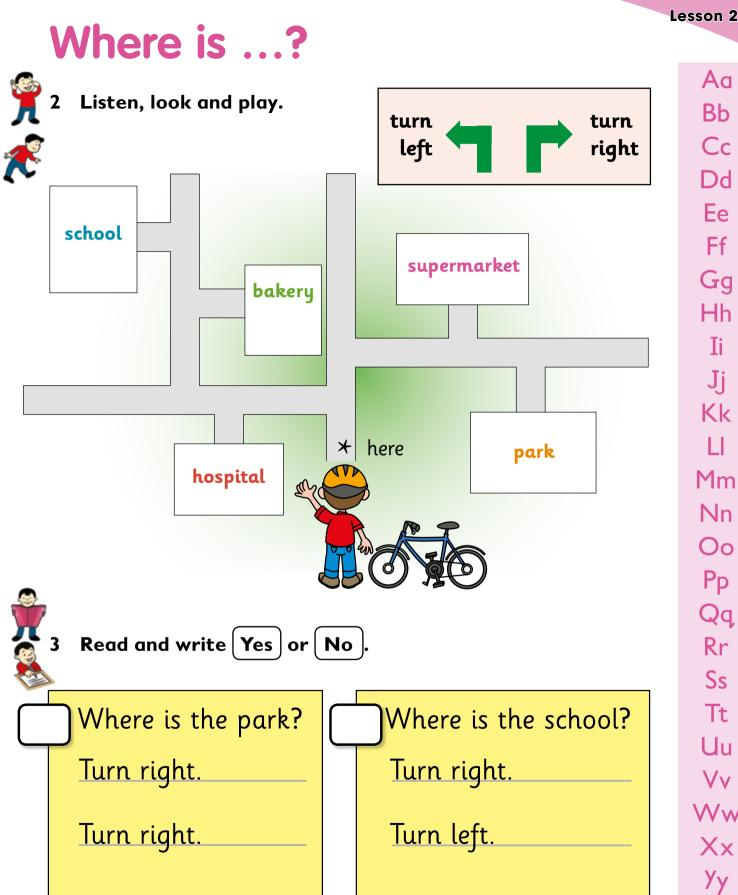
Look left, look right, Look left again. If the road is safe, Cross with a friend.

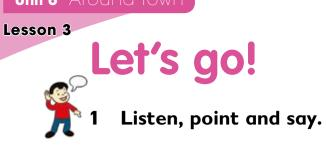


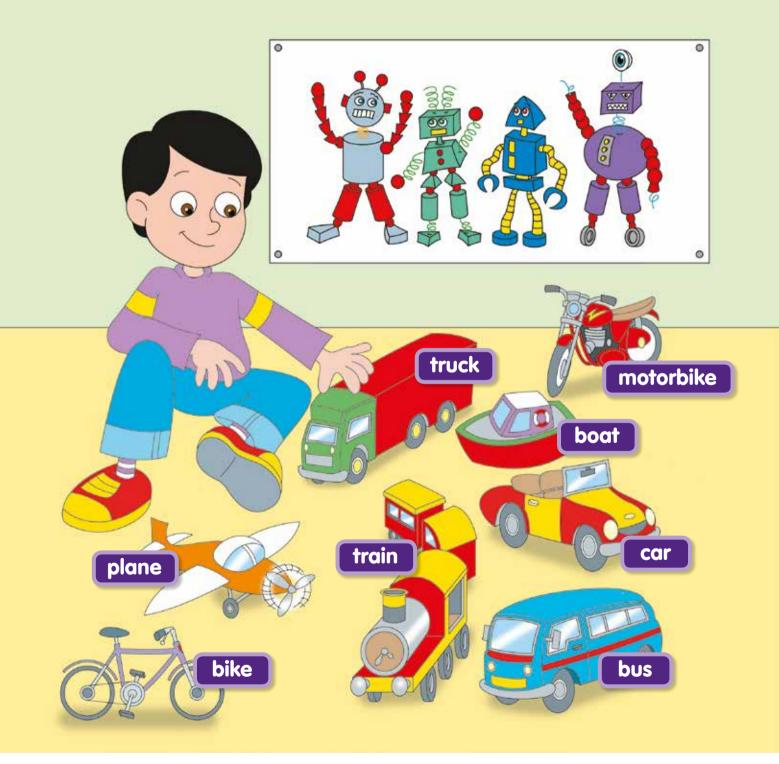
جميع الحقوق محفوظة لمركز المناهج التعليمية والبحوث التربوية ليبيا


Libya

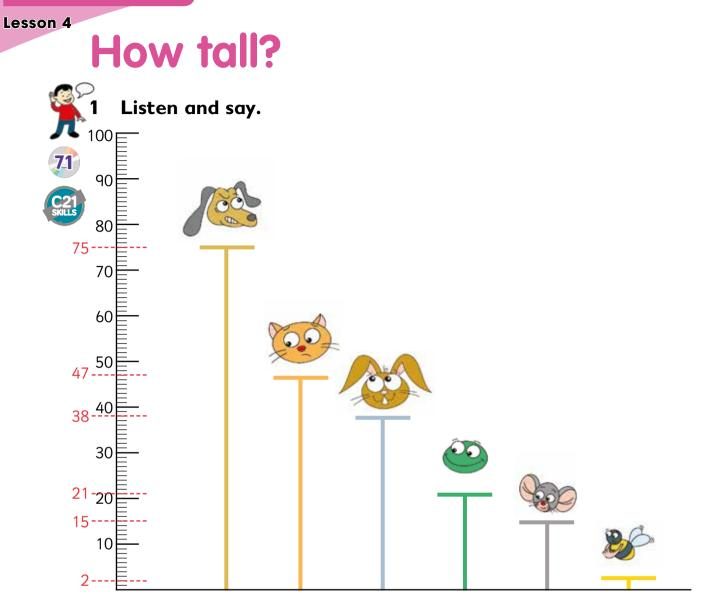


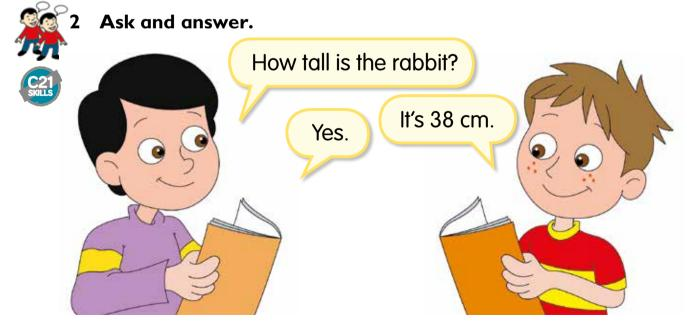














92



Listen, look and say.

Mr Brown has 100 fish in his garden pond. On Sunday, Suki, a large black and white cat, saw the pond and saw the fish too. Suki was hungry. First, she ate 8 fish!

How many fish are in the pond now?

- On Monday, Suki ate 11 fish.
- On Tuesday, Suki ate 9 fish.
- On <mark>Wednesday</mark>, Suki ate <mark>4</mark> fish.





34

Unit 6 Around Town

Lesson 4

Aa
Bb
Cc
Dd
Ee
Ff
Gg
Hh
Ii
Jj
Kk
LI
Mm
Nn
Oo
Pp
Qq
Rr
Ss
Tt
Uu
Vv
Xx
Уу 7-7

Growing a Plant



Look, point and say.



Lesson 5

Here is a seed.



74

Listen and say the rhyme.

Here is a seed, Put it in the ground.

Here comes the sun, Big and round.

Down comes the rain, In a shower.

Up comes the plant, And here's the flower!

0

0

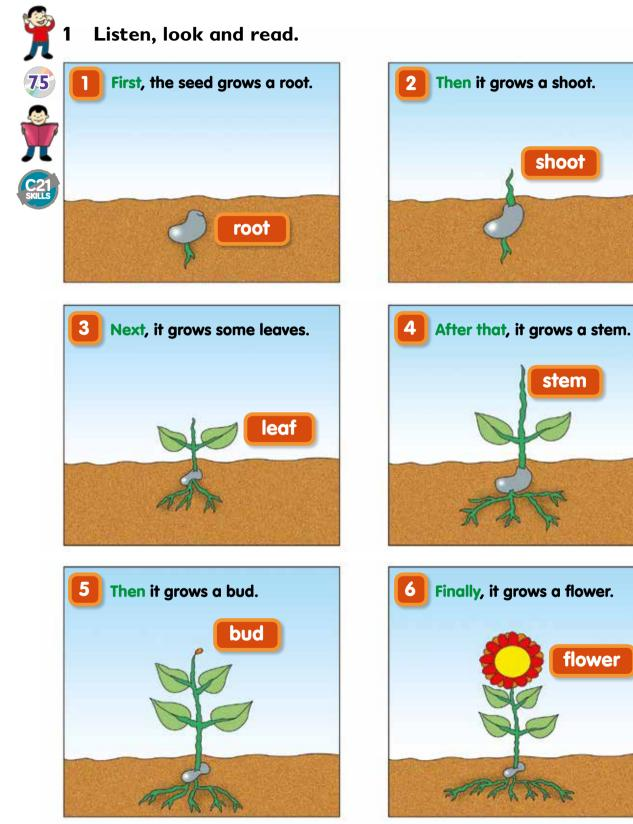
0

0

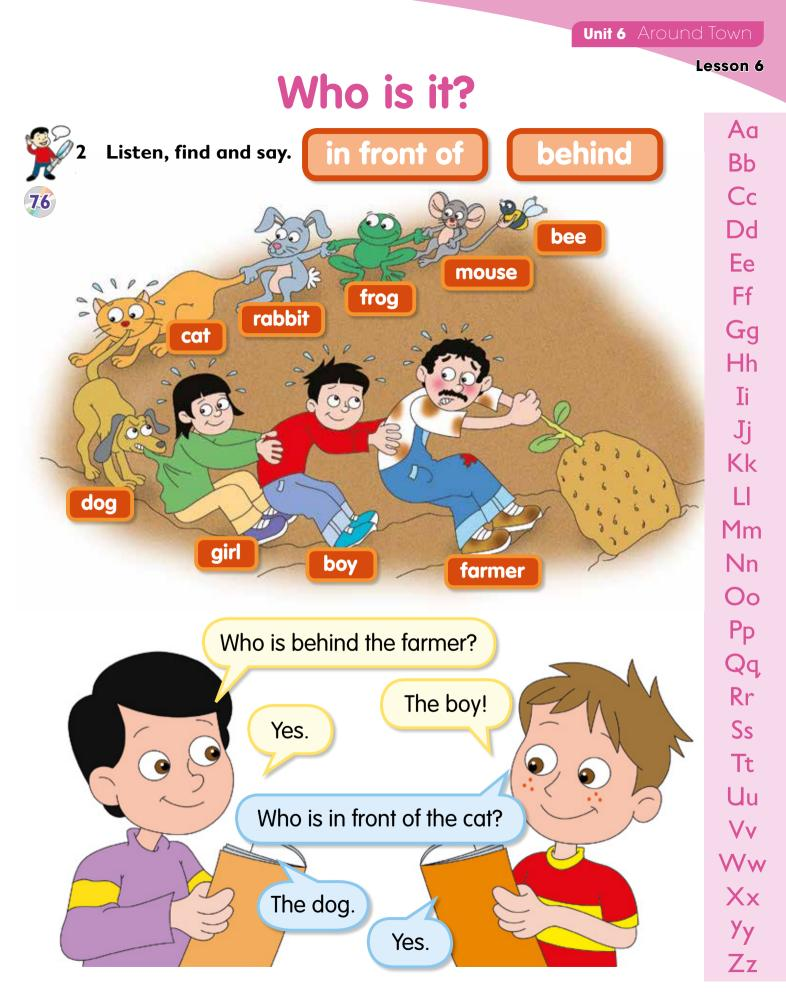
0

Aa Bb Cc Dd Ee Ff Gg Hh Ii Jj Kk Ш Mm Nn Oo Pp Qq Rr Ss Tt Uu Vv Ww Xx Уу Zz

A Little Seed

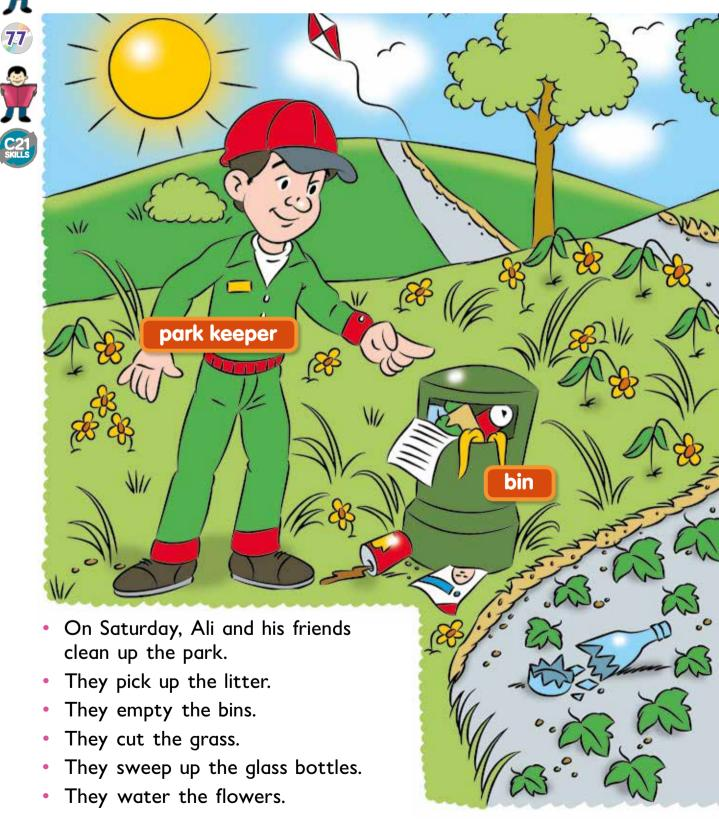


جميع الحقوق محفوظة لـ مركز المناهج التعليمية والبحوث التربوية ـ ليبي 96



Clean up the park!

Listen, look and read.

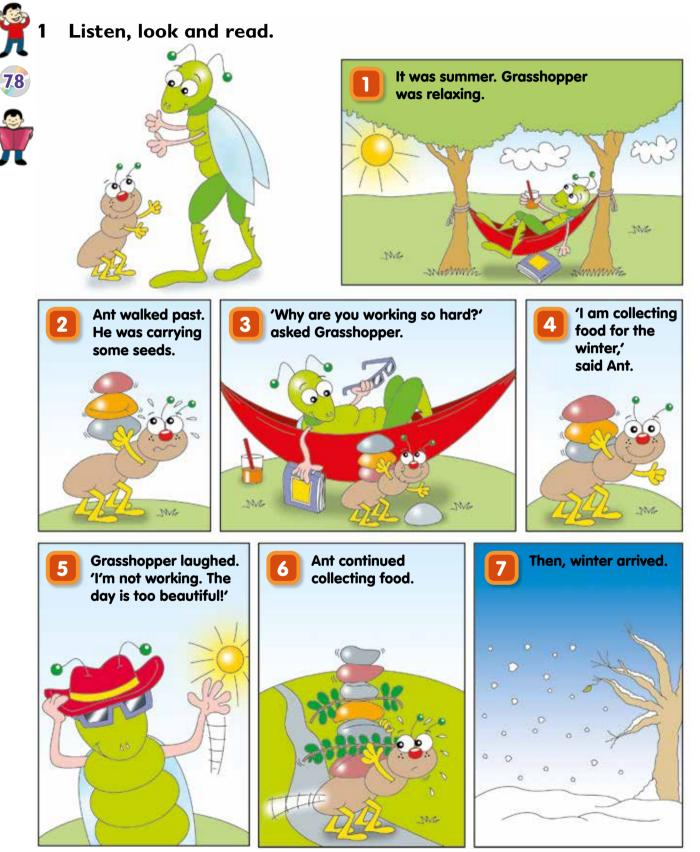


Lesson 7




Aa Bb Cc Dd Ee Ff Gg Hh Ii Jj Kk LI Mm Nn Oo Рр Qq Rr Ss Tt Uu Vv Ww Xx Уу Zz

The Ant and the Grasshopper



جميع الحقوق محفوظة لـ مركز المناهج التعليمية والبحوث التربوية ـ ليبيا

Lesson 8




Aa Bb Cc Dd Ee Ff Gg Hh Ii Jj Kk LI Mm Nn Oo Pp Qq Rr Ss Tt Uu Vv Ww Хх Уу Zz

Now I can ...

- talk about my town.
- say how I got to school.
- say how tall something is.
- talk about seeds and plants.
- talk about how plants grow.
- talk about how to keep the park clean.













Unit 7 At the Shop

Lesson 1 p.104	loaf of bread, bunch of carrots, can of
and p.105	lemonade, bottle of water, bag of rice,
	tin of beans, box of eggs
	Can I have some cheese, please? Sorry,
	I don't have any. What else do you want?
Lesson 2 p.106	What do you want? Can I have 2 tins
and p.107	of beans, please? Can I have some rice,
	please? Yes, here you are. I bought a
	box of eggs / some carrots / a bottle
	of water / a can of lemonade.
Lesson 3 p.108	It's small and quiet. It can swim. It eats
and p.109	fish and mice. It likes to sleep! It can talk.
	It is blue and yellow. It eats carrots.
Lesson 4 p.110	parrot, monkey, crocodile, lion,
and p.111	elephant, shark
Lesson 5 p.112	Who am I?
and p.113	
	What are you doing? I'm writing to
and p.115	you. He's skipping. They're playing
	football. She's writing. He's running.
	They're watching TV. She's walking.
	They're swimming.
	It's hot. I'm thirsty. Look at me. I'm
and p.117	taking a photo. It's cold and snowy.
	It's hot and sunny. It's windy. It's cloudy
	and rainy.
	Story: store, shopping list, lost,
and p.119	remembered, mice, zoo, pleased

Unit 7

At the Shop

Lesson 1

79

Shopping

1 Listen, point and say.



Unit 7 At the Shop

Lesson 1

Cheese, please!



Listen and sing the song.

Cheese, please, cheese, please, Can I have some cheese, please? Sorry, I don't have any. What else do you want?

Beans, please, beans, please, Can I have some beans, please? Sorry, I don't have any. What else do you want?

Jeans, please, jeans, please, Can I have some jeans, please? Yes, I do have lots of jeans. What size do you want?

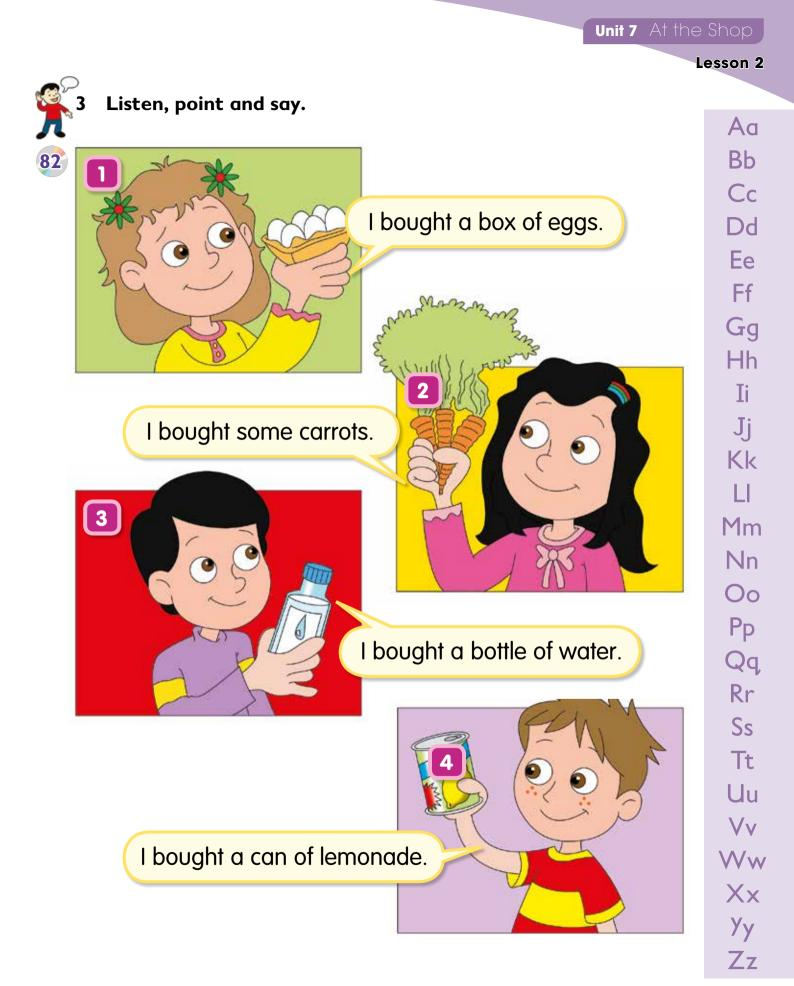




-

At the Supermarket





Unit 7 At the Shop

Lesson 3

A Pet for Ben



1

2

3

83


Read about Ben.

- Ben lives with his mum and dad.
- He has a small bedroom.
- He goes to school.
- He does his homework in his bedroom.






- It's small and quiet. It can swim.
- It eats fish and mice. It likes to sleep!
- It can talk. It is blue and yellow.
- It's small and quiet. It eats carrots.





What's a good pet for Ben?





Unit 7 At the Shop

Lesson 4



Listen and say the rhyme.

The elephant

An elephant goes Like this and that.

It's very big And very fat.

It has no fingers. It has no toes.

<mark>But goodne</mark>ss me, What a nose!

0

m

m

5

Aa Bb Сс Dd Ee Ff Gg Hh Ii Jj Kk H Mm Nn Oo Pp Qq Rr Ss Tt Uu Vv Ww Xx Уу Zz

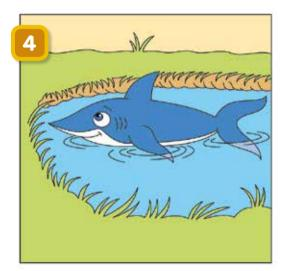
W

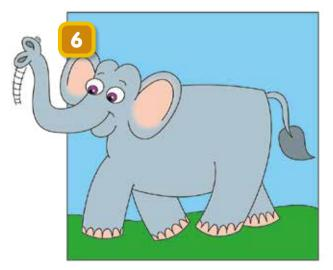
3

MA

Lesson 5 Who am I? Listen, look and say. 87 1 3 209 5 00 -----







I'm singing!




2 Listen, point and write the number.











Unit 7 At the Shop

Lesson 5

Unit 7 At the Shop

Lesson 6

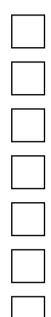
I'm playing ...


Listen, match and write the number.











What are you doing?

Listen, look and read.

			C
Send Attac			
	To: Reem		
=	Subject: What are you doing?		

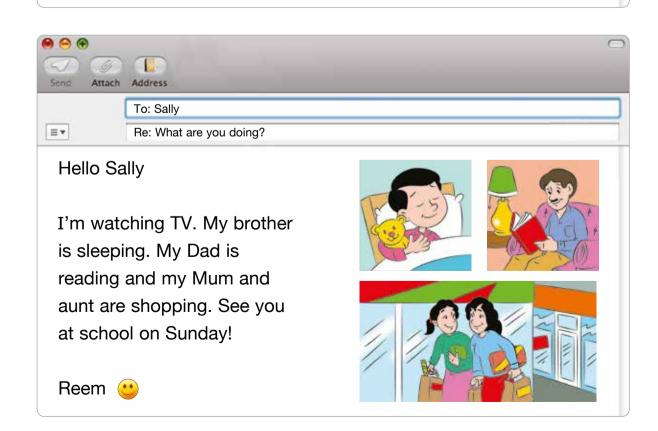
Hello Reem

Sally

...

What are you doing? I'm writing to you! Ben is reading a book in his bedroom. Dad is washing his car in the garden. Mum is watching TV in the living room.






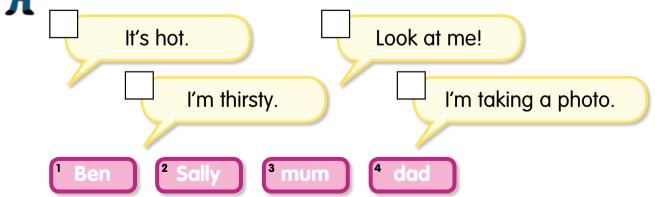
Unit 7 At the Shop

Lesson 6

Lesson 7

On Holiday






جميع الحقوق محفوظة لـ مركز المناهج التعليمية والبحوث التربوية ـ ليبيا 1

It's cold!



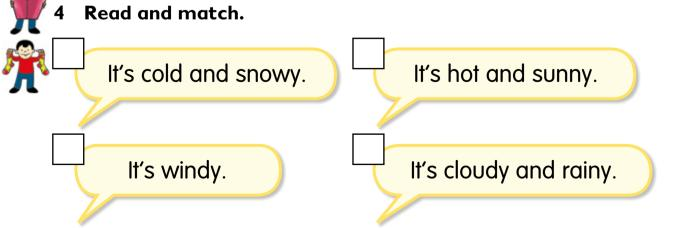
3

Listen, point and say.










00

Lesson 7

Aa Bb Cc Dd Ee Ff Gg Hh Ii Jj Kk H Mm Nn Oo Pp Qq Rr Ss Tt Uu Vv Ww Xx Уу Zz


Lesson 8

The Shopping List



Unit 7 At the Shop


Lesson 8



Aa Bb Сс Dd Ee Ff Gg Hh Ii Jj Kk Ш Mm Nn Oo Pp Qq Rr Ss Tt Uu Vv Ww Хх Уу Zz

Now I can ...

- talk about shopping.
- ask for things at the shop.
- say what I bought.
- talk about pets and wild animals.
- say what people are doing.
- say what I am doing.
- talk about pictures.

















Unit 8 Revision

Lesson 1	p.122	What's she doing?
		She's doing a puzzle.
Lesson 2	p.123	Find the difference.
Lesson 3	p.124	At the Zoo
Lesson 4	p.125	Story: The Greedy King

Unit 8


Revision

Lesson 1

At Home



Listen, point and say.





Ask and answer.



Lesson 2

Picture A or B?




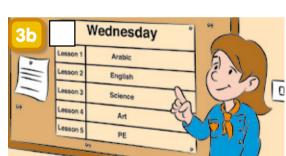
Listen, find and tick. \checkmark

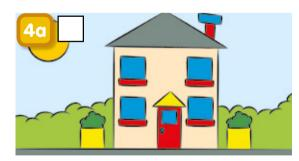




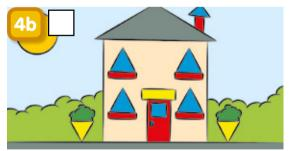














Aa Bb Cc Dd Ee Ff Gg Hh Ii Jj Kk LI Mm Nn Oo Рр Qq Rr Ss Tt Uu Vv Ww Xx Уу Zz

Unit 8 Revision

Lesson 3

At the Zoo



Listen and look.



2 Read, match and write.

The 1 children are at the 2 . It's 3 today. We can see Ali and his friends Kamal and Dan. They are 4 at the lions. Huda is at the elephant 5 . She 6 giving the elephant a 7 . The monkeys are 8 in the tree and smiling at the children. Everyone is happy at the zoo!

- 1 four / five
- 2 zoo / park
- 3 cold / hot
- 4 talking / looking

- 5 bedroom / garden
- 6 is / are
- 7 carrot / banana
- 8 sitting / sleeping




Уу Zz

Picture Dictionary

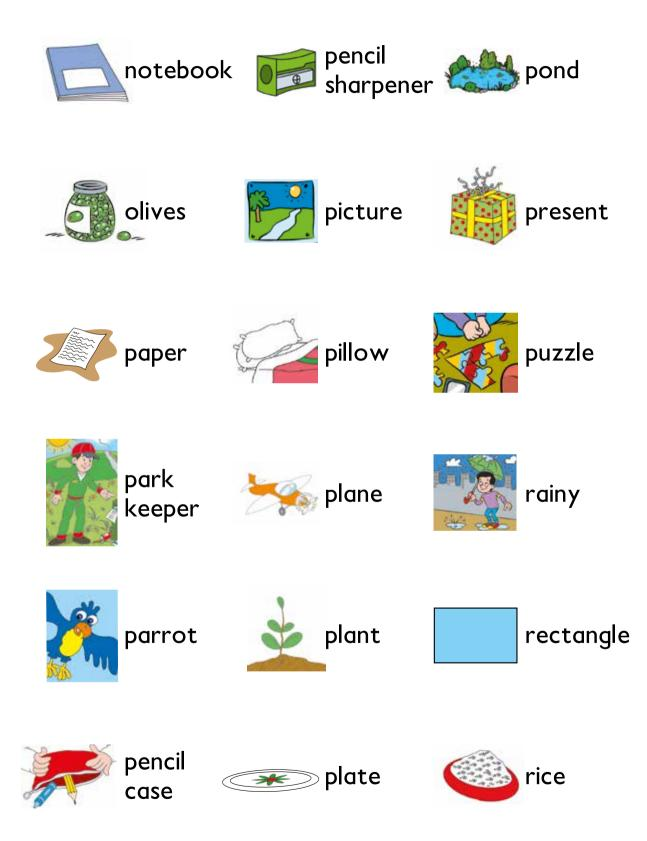



















Action Verbs



جميع الحقوق محفوظة لمركز المناهج التعليمية والبحوث التربوية ليبيا



skip



wake up



sleep



wash



swim



watch




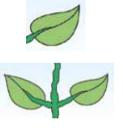
twist

School Subjects

Arabic	2+2	maths
art		music
English		PE
homework		RE
lesson		science

Irregular Plurals







leaf/leaves

English for Libya Primary 4 has been specially developed for pupils in Primary Grade 4.

Components of English for Libya Primary 4

- Pupil's Book
- Activity Book
- Teacher's Book
- Audio
- Teacher Resources

The Pupil's Book presents new language and provides opportunities to practise English using a variety of reading and listening materials, including conversations, rhymes, stories and songs. It also contains a Picture dictionary of key vocabulary for each unit and word cards that pupils can cut out and use at home.

The Activity Book contains stimulating activities to consolidate learning and to practise reading and writing. Progressive handwriting exercises are designed to give pupils confidence and to prepare them for the beginning of independent writing.

The Teacher's Book contains an introduction with practical advice and procedures for using the course effectively. The underlying methodology is explained, and the teaching techniques used in the course are highlighted. Step-by-step procedures for individual lessons provide a solid framework for lesson preparation. Appendices at the end of the book provide essential reference for the teacher.

The Audio contains recordings of all the conversations, rhymes, stories and songs.

Teacher Resources accompanying the course comprise posters, picture cards and word cards. These can be used by the teacher to provide a more personalized set of materials for stimulating classroom interaction.

لمصادر تعليمية إضافية يرجى زيارة الموقع For more resources, visit: www.englishforlibya.com

«عزيزى التلميذ محافظتك على الكتاب المدرسى قيمة حضارية»



جميع الحقوق محفوظة لـ مركز المناهج التعليميع والدوليَّة لينان.

